

FEEDBACK ANALYSIS

PARENTS, STUDENTS & TEACHERS

SESSION - 2018-19

-:CONTENTS:-

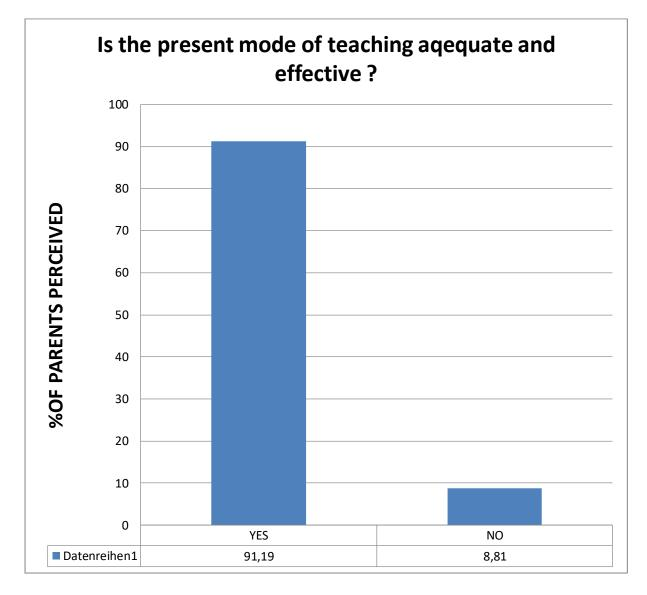
PART - A: PARENTS

✤ P&RT -B: STUDENTS

✤ PART -C TEACHERS



PARENT'S FEEDBACK ANALYSIS REGARDING CURRICULUM AND CAMPUS EXPERIENCE



FEEDBACK ANALYSIS OF PARENTS'S PERCEPTION

Diagram-1: Shows the perception of parents about the present mode of teaching

Significance: Mode of teaching plays a vital role in terms of academic achievement; acquisition of knowledge about content and concept development. Adequate and effective mode of teaching reduces the academic deficiency of a learner in a class room situation. Though parents are not directly involved with classroom teaching, but they get information from their ward about the mode of teaching deliver a teacher in classroom situation. So, parents of pupils also bear the perception about mode of teaching in the classroom interaction indirectly. From perceptional point of view, it can be said that majority parents (91.19%) of K.D College are highly satisfied in the present mode of adequate and affective teaching.

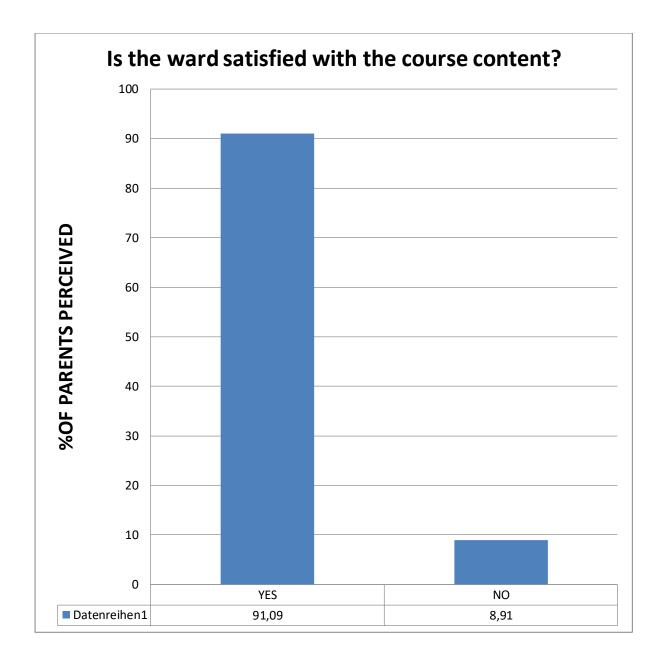


Diagram-2: Shows perception of parents about course content.

Significance: Pupil does not get interest to his or her study if the course content is not satisfactory. Course content which merely fulfill the aspiration and need of pupil not only burden but keep the pupil away from his or her study and causing irregularity in the classes, drop out and enhance academic deficiency. While good or suitable or satisfactory course content motivate a pupil to his or her study. Majority (91.09 %) parents of K.D College opine that their words are satisfied with the course contest.

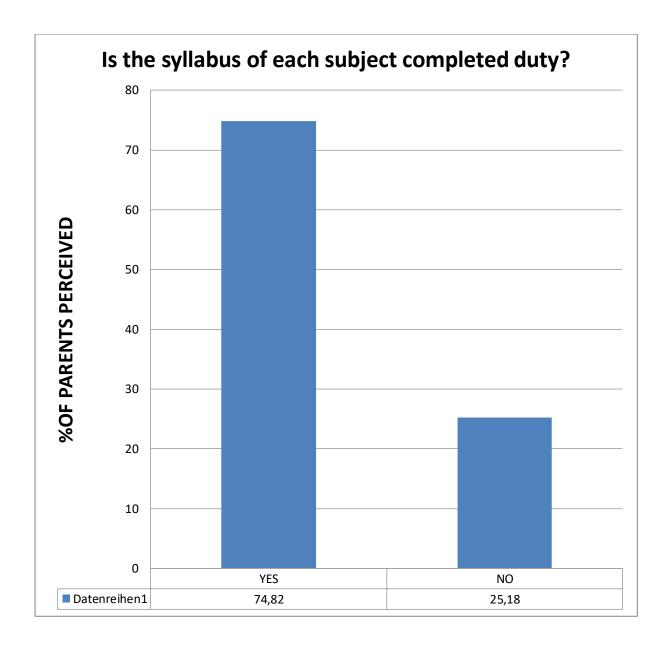


Diagram-3: Shows the Perception of parents about completion of syllabus in each subject.

Significance: Majority (74.82%) parents of K.D College perceive that teachers of the college complete the syllabus duly in time.

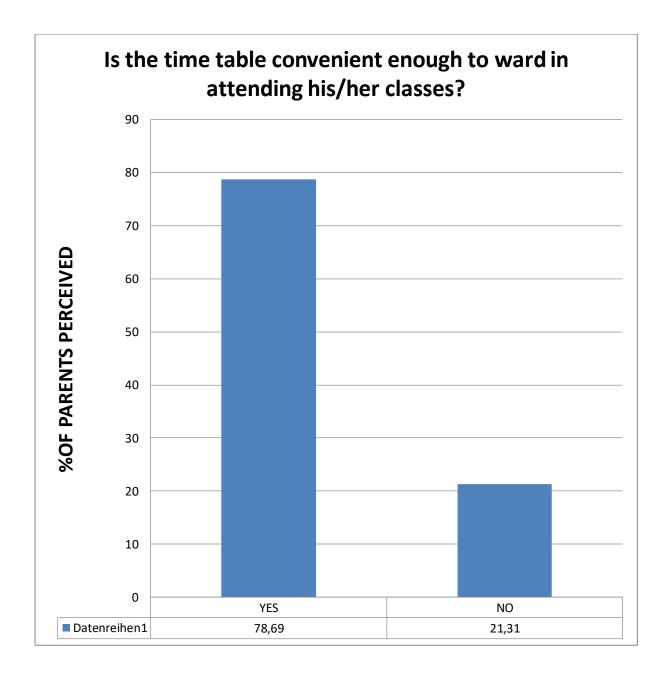


Diagram-4: Shows perception of parents about time table convenient enough to their ward in attending his/her classes.

Significance: Majority (78.69 %) of parents of the college perceive that time table is convenient enough to their ward in attending his or her classes.

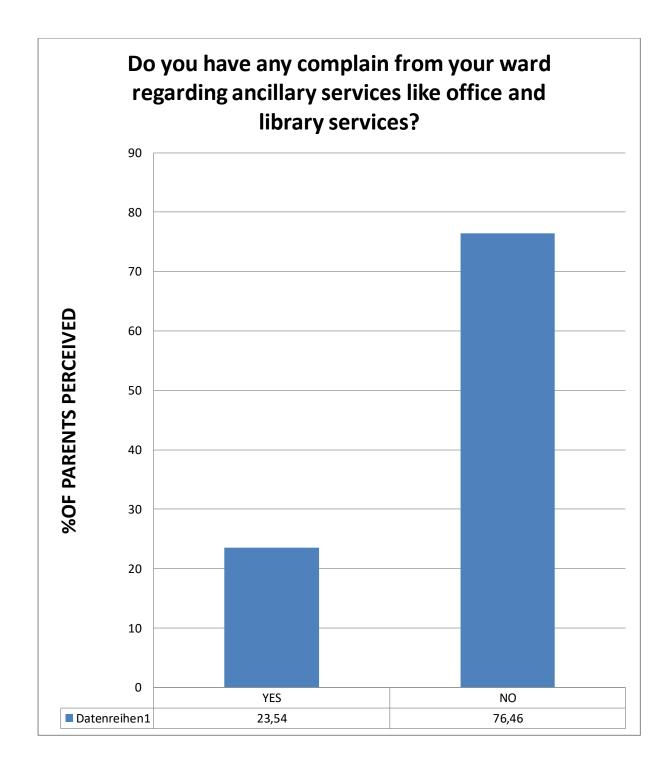


Diagram-5: Shows the perception of parent about complaints from their ward regarding ancillary services like office and library services.

Significance: Majority (76.46 %) of parents have no complaint from their ward about ancillary services like office and library services.

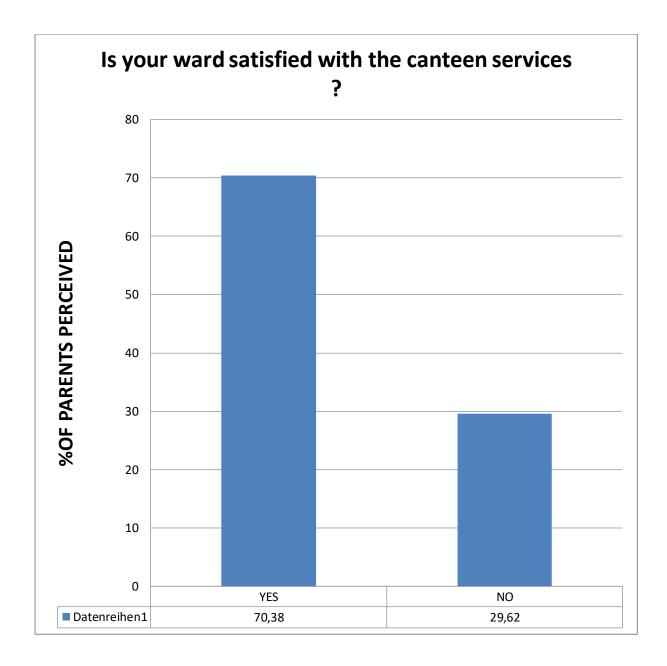


Diagram-6: Shows the perception of parent about satisfaction of their ward with canteen service.

Significance: Majority (70.38 %) of parents of the college perceive that their wards are satisfied with the canteen service.

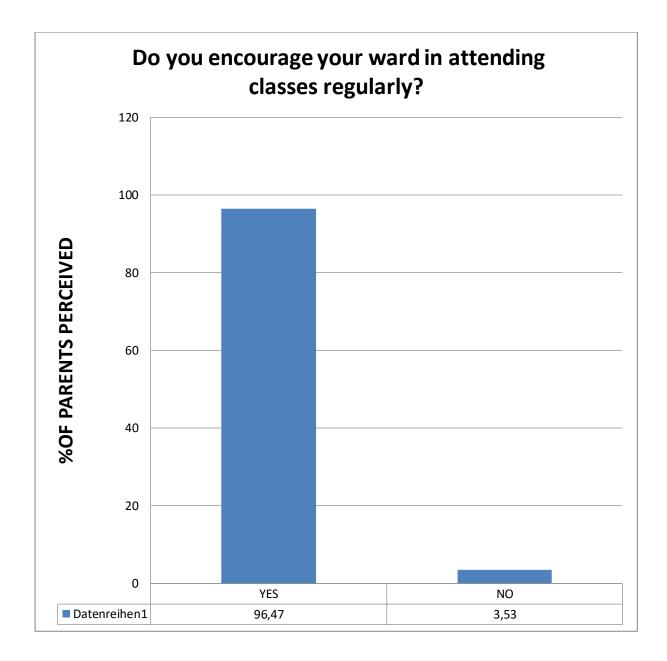


Diagram-7: Shows whether parents encourage their ward in attending classes regularly.

Significance: Majority (96.47%) of parents of K.D. College encourage their ward in attending classes regularly.

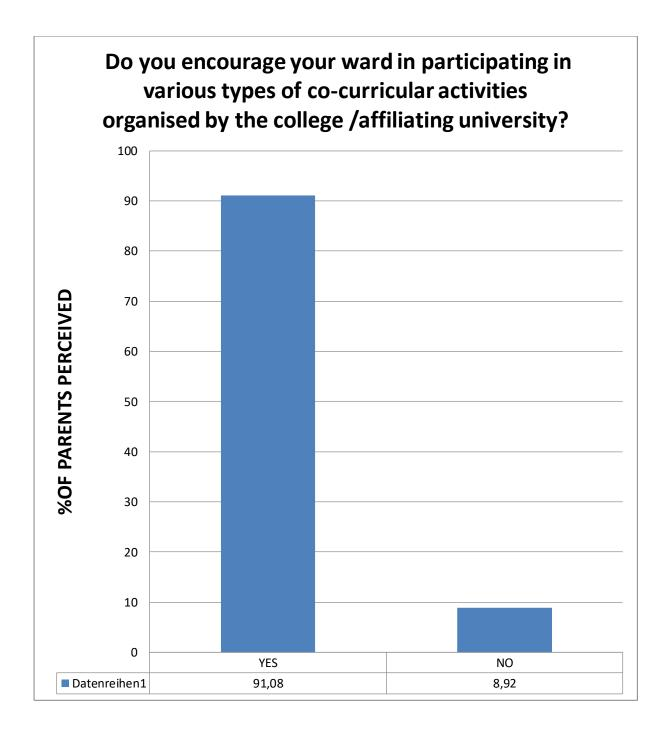


Diagram-8: Shows encourage their ward in participating in various types of co curricular activities organized by the college/ affiliating university.

Significance: Majority (91.08 %) of parents of K.D. College encourage their ward in participating in various types of co-curricular activities organized by the college/ affiliating university.



STUDENT'S FEEDBACK ANALYSIS ON CURRICULAR ASPECTS

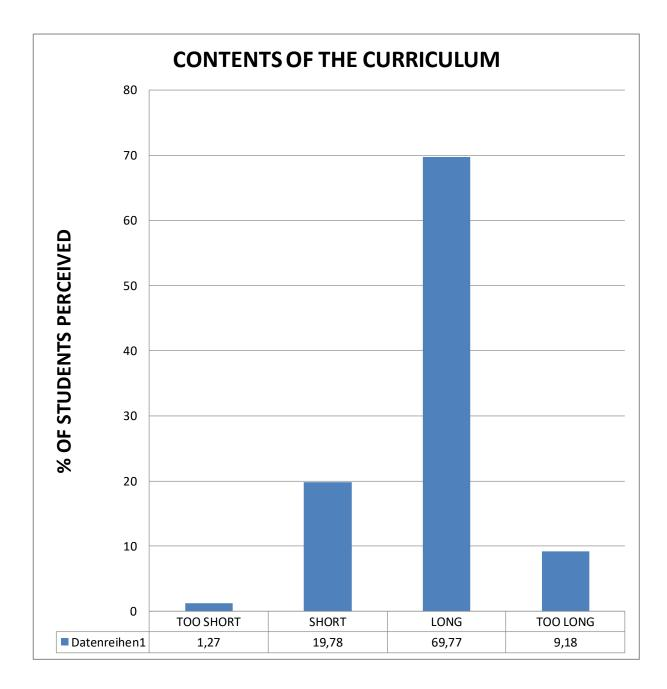


Diagram-1: Shows overall rating of students (% form) on contents of curriculum.

Significance: 69.77 % students of the college perceived that contents of curriculum are long. 19.78 % students perceived their contents of curriculum as short, 9.18 % perceived as too long.

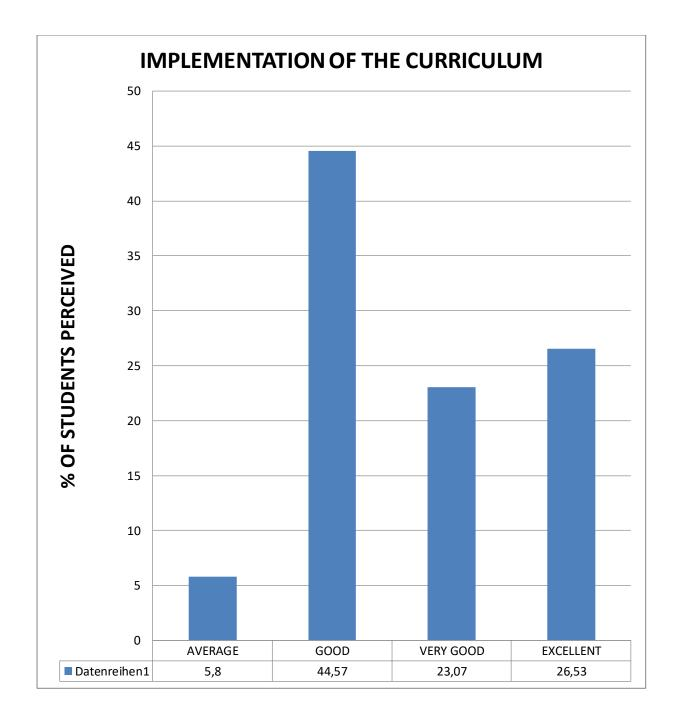


Diagram-2: Shows overall rating of students (% form) on implementation of the curriculum

Significance: Majority (44.57%) of students of the college are high satisfied to the implementation of curriculum. 5.8% students of the college bear average level of perception.

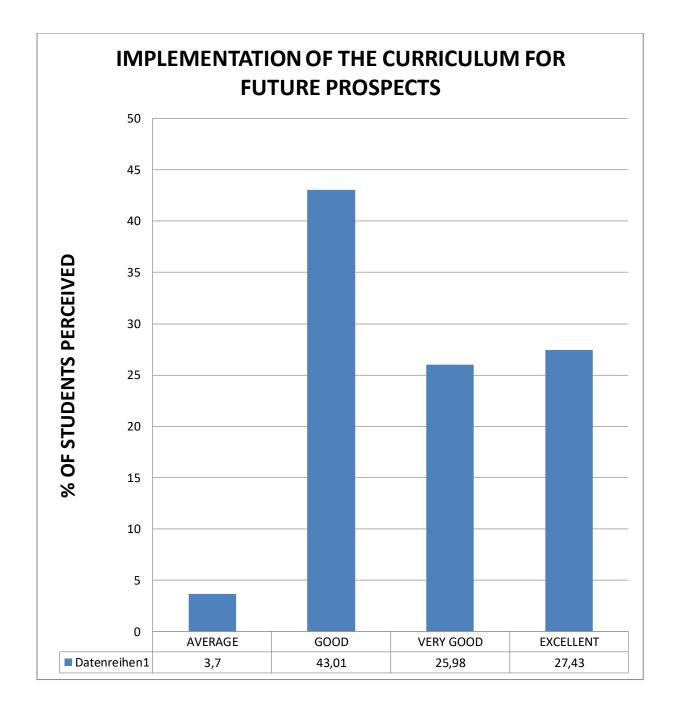


Diagram-3: Shows overall rating of students (% form) on effectiveness of the curriculum for future prospects.

Significance: Majority (43.01 %) of students of the college are highly hopeful about future prospects and effectiveness of the curriculum.

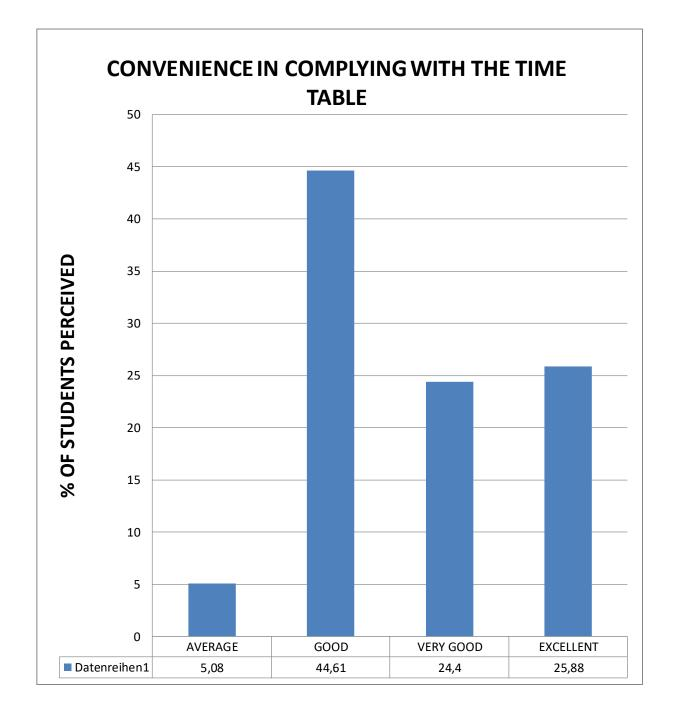


Diagram-4: Shows overall rating of students (% form) on convenience in complying with the time table

Significance: Majority (94.89 %) of students of the college feel convenience more than average level in complying with time table. 44.61 % students perceive as 'good', 24.4 % as 'very good' and 25.88% as 'excellent'.

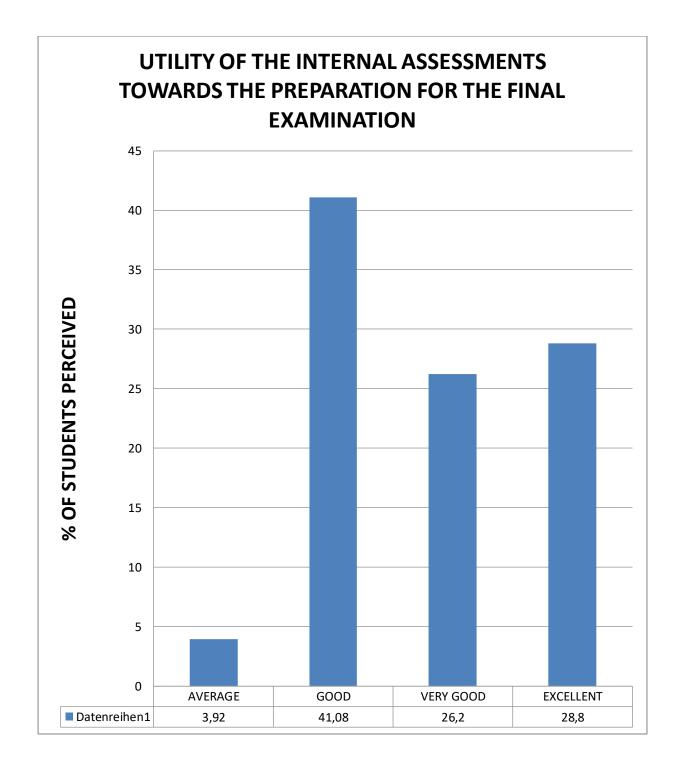


Diagram-5: Shows overall rating of students (% form) on utility of the internal assessments towards the preparation for the final examination

Significance: Majority (96.08 %) of students of the college have realized the utility of the internal assessments towards the preparation for the final examination only 3.92% students bear average level perception on that issue.

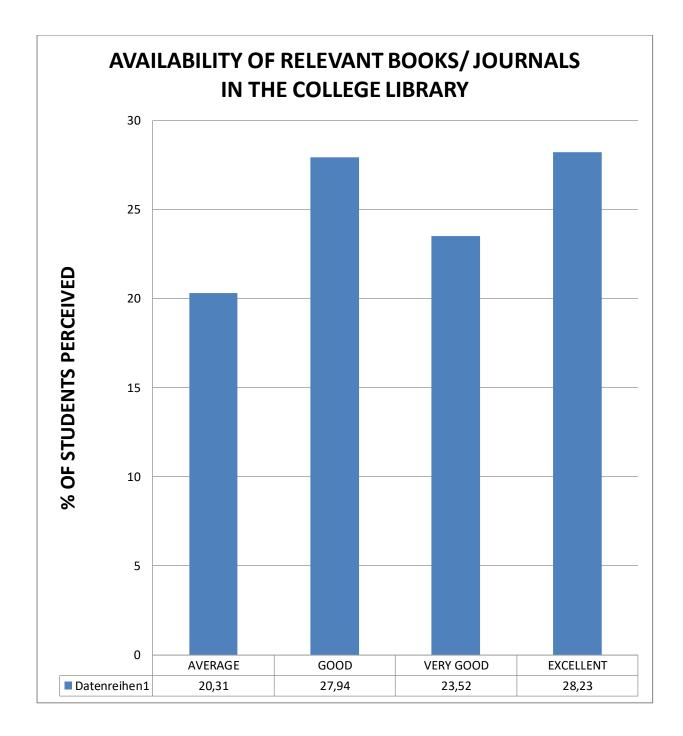


Diagram-6: Shows overall rating of students (% form) on availability of relevant books/journals in the college library.

Significance: Majority (79.69 %) of students of the college perceived that college library is well equipped with relevant books & journals. Only 20.31 % students of the college bear the notion that college library should have more relevant books or journals to facilitate teaching learning process.

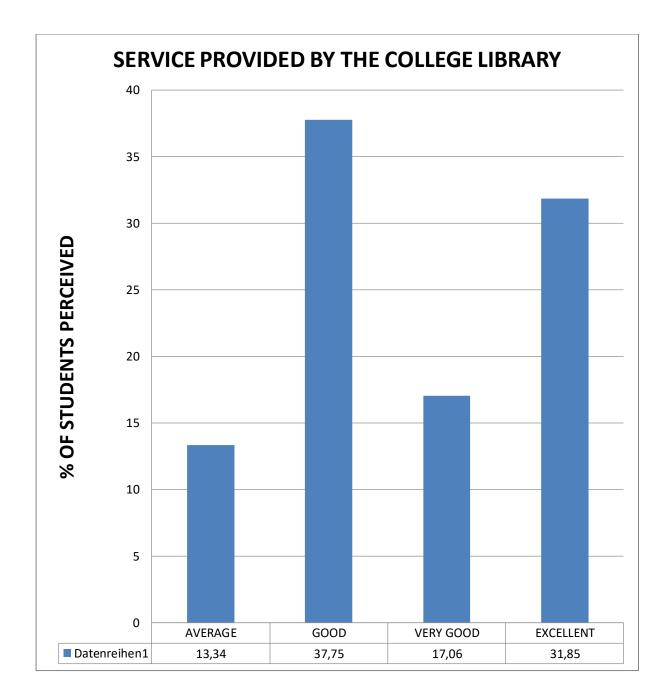


Diagram-7: Shows overall rating of students (% form) on service provided by the college library

Significance: Majority (86.66 %) of students of the college are satisfied to the service provided by the college library. Only 13.34 % students perceived the notion that service provided by the college should be more improved.

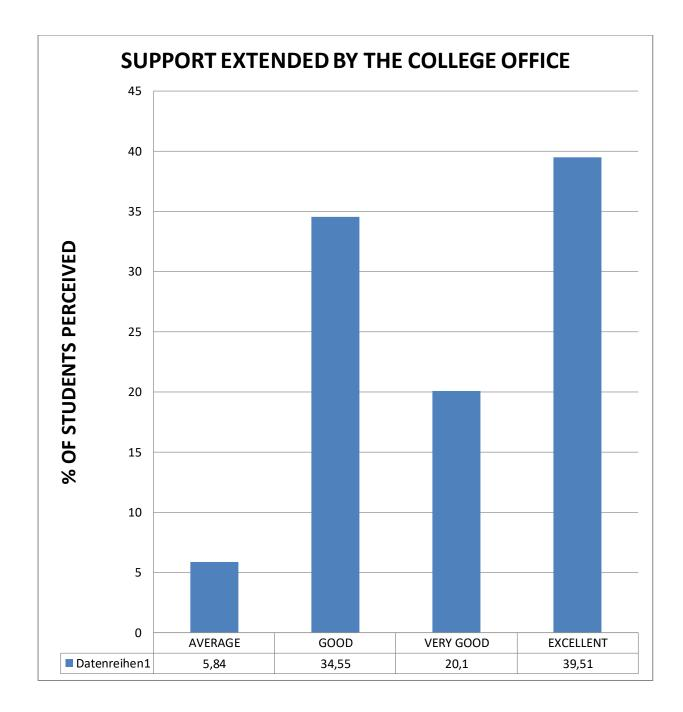


Diagram-8: Shows overall rating of students (% form) on support extended by the college office

Significance: Majority (94.16 %) of students of the college perceive that support extended by the college office is highly satisfactory. Office personnel of the college are very supportive.

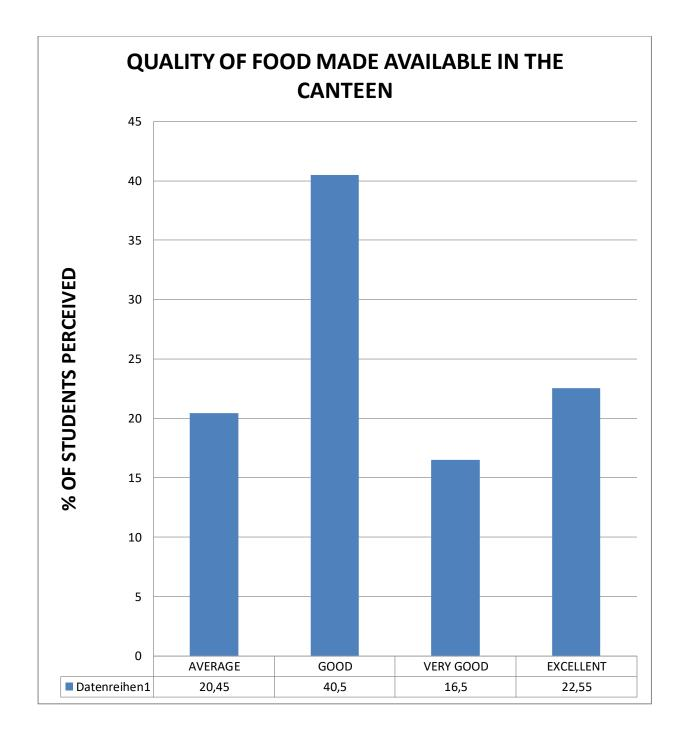


Diagram-9: Shows overall rating of students (% form) on quality of food made available in the canteen

Significance: Majority (79.55 %) of students of the college are highly satisfied to quality of food made available in the canteen. 20.45 % students of the college bear the perception that college canteen does not provide quality food.

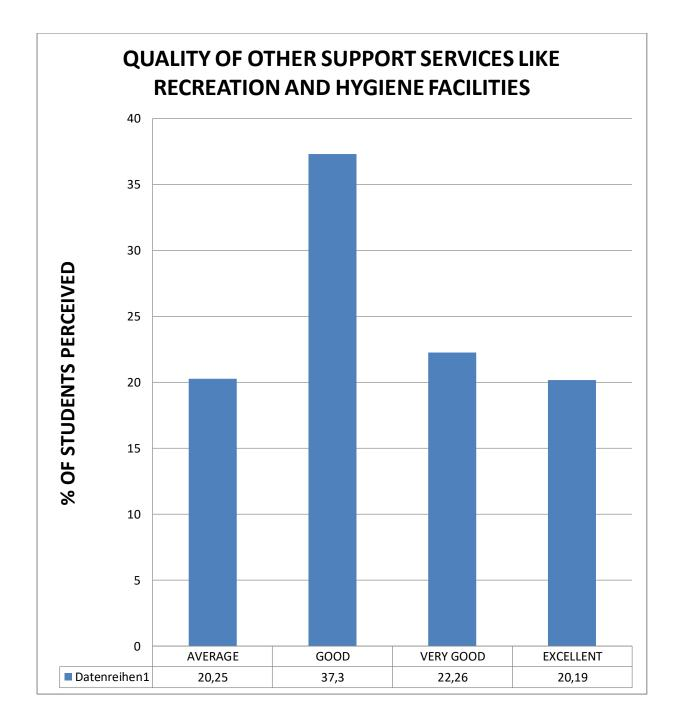


Diagram-10: Shows overall rating of students (% form) on quality of other support services like recreation and hygiene facilities

Significance: Majority (79.75 %) of students of the college perceive that quality of other support services like recreation and hygiene facilities in the college are highly satisfactory.

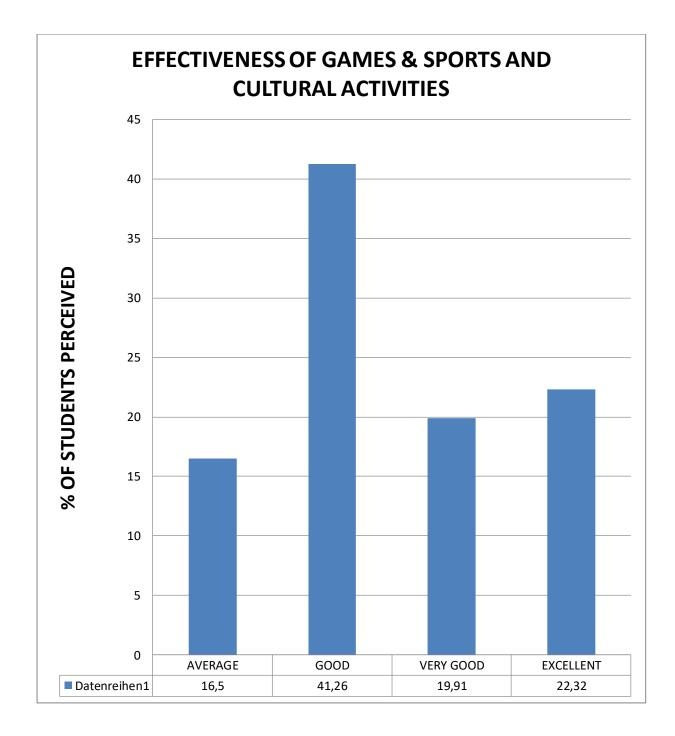


Diagram-11: Shows overall rating of students (% form) on effectiveness of games & sports and cultural activities

Significance: Majority (83.49 %) of students of the college well perceive effectiveness of games & sports and cultural activities in the college.

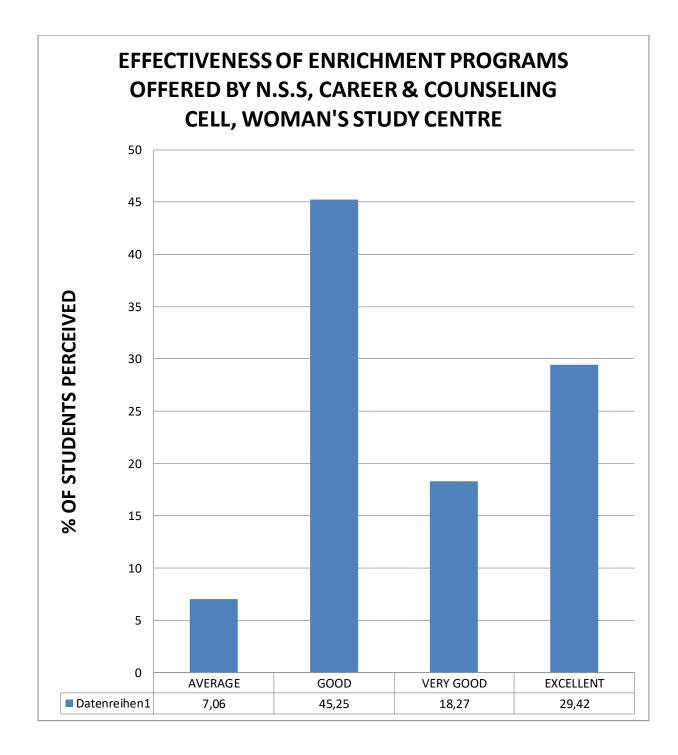


Diagram-12: Shows overall rating of students (form) on effectiveness of enrichment programs offered by N.S.S, career & counseling cell, woman's study centre

Significance: Majority (92.94 %) of students of the college perceive well on the issue of effectiveness of enrichment programs offered by N.S.S., career & counseling cell, woman's study centre.

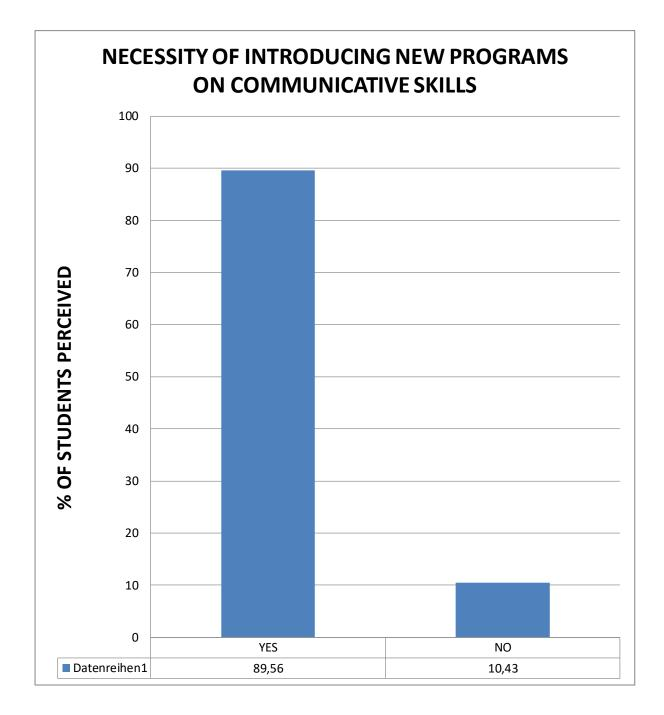


Diagram-13: Shows overall rating of students (% form) on necessity of introducing new programs on communicative skills

Significance: after completion of course, when a student enters into the professional domain communicate skills play vital role in getting a job. So majority of students (89.56%) of the college bear the notion that college authority should introduce new programs on communicative skills to equip their students as per demand of job market.

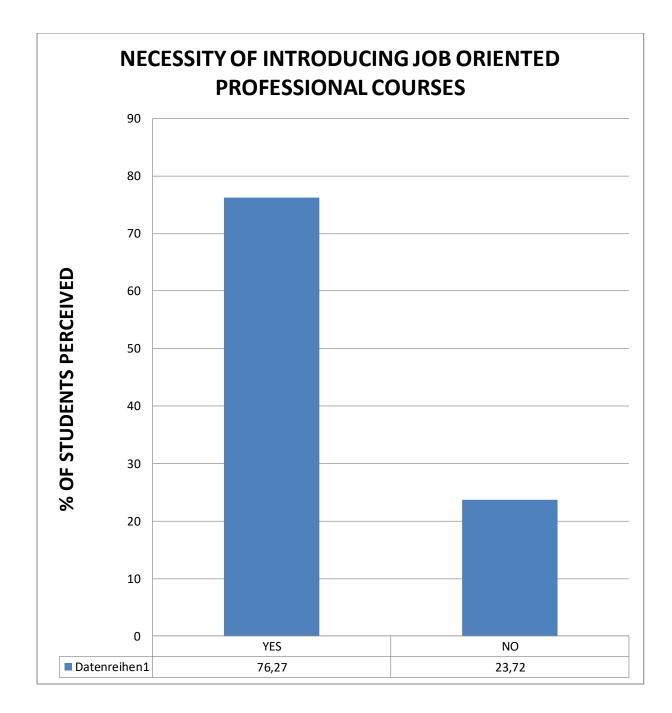


Diagram-14: Shows overall rating of students (% form) on necessity of introducing job oriented professional courses

Significance: aims of education are not mere acquisition of knowledge for the sake of knowledge. Education which fells to provide is meaningless. So, every course should be design in such a way that it confirms the vocational need and aspiration of pupil because after completion of course ultimately one is to enter into professional domain. So, majority (76.27 %) of students feel the necessity of introducing job oriented professional course along with general course.

-:MAJOR FINDINGS:-

- ✤ CONTENTS OF THE CURRICULUM ARE LONG
- ✤ IMPLEMENTATION OF THE CURRICULUM IS HIGHLYSATISFACTORY
- ✤ MAJORITY OF STUDENTS ARE HOPEFUL ABOUT FUTUREPROSPECTS OF THE EFFECTIVENESS OF CURRICULUM.
- ✤ MAJORITY OF STUDENTS FEEL CONVENIENCE IN COMPLYINGWITH TIME TABLE.
- ✤ INTERNAL ASSESSMENT HELPS FINAL EXAMINATION,
- ✤ RELEVANT BOOKS/ JOURNALS ARE AVAILABLE IN THE COLLEGE LIBRARY.
- SERVICE PROVIDED BY THE COLLEGE LIBRARY IS HIGHLY SATISFACTORY.
- ✤ COLLEGE OFFICE EXTENDS SUPPORT/ SUPPORTIVE.
- ✤ COLLEGE CANTEEN PROVIDES QUALITY FOOD.
- ✤ QUALITY OTHER SUPPORTS SERVICES LIKE RECREATION AND HYGIENE FACILITIES ARE PROVIDED.
- ◆ EFFECTIVE GAMES, SPORTS AND CULTURAL ACTIVITIES ARE ENCOURAGED.
- ✤ EFFECTIVE ENRICHMENT PROGRAMS OFFERED BY NSS.CAREER AND COUNSELING CELL, WOMAN'S STUDY CENTREARE PROVIDED.
- STUDENTS FEEL NECESSITY OF INTRODUCING NEW PROGRAMS ON COMMUNICATIVE SKILLS.
- STUDENTS FEEL NECESSITY OF INTRODUCING JOB ORIENTEDPROFESSIONAL COURSES.



FEEDBACK ANALYSIS FOR EVALUATION OF TEACHERS' BY STUDENTS

DEPARTMENT OF ACNH (ACCOUNTACY HONS)

DEPT OF ACNH (ACCOUNTACY HONS)

FEEDBACK ANALYSIS OF TEACHER BY STUDENT'S PERCEPTION

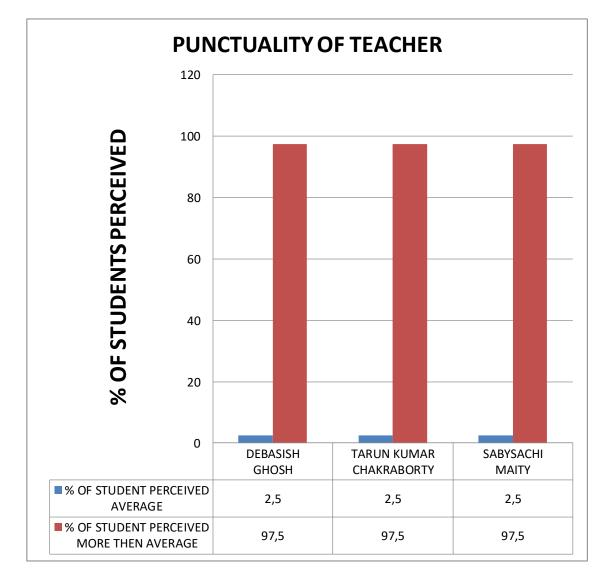


Diagram-1: Shows degree of punctuality of teachers by students' perception

Significance: Majority of regular students (more than equal 97%) of the dept perceive that all teachers of the Accountancy dept are very punctual. Punctuality of Tarun Kumar Chakraborty and Sabyasachi Maity is appreciating. 100% regular students of the dept perceive that they are having more than average level punctuality.

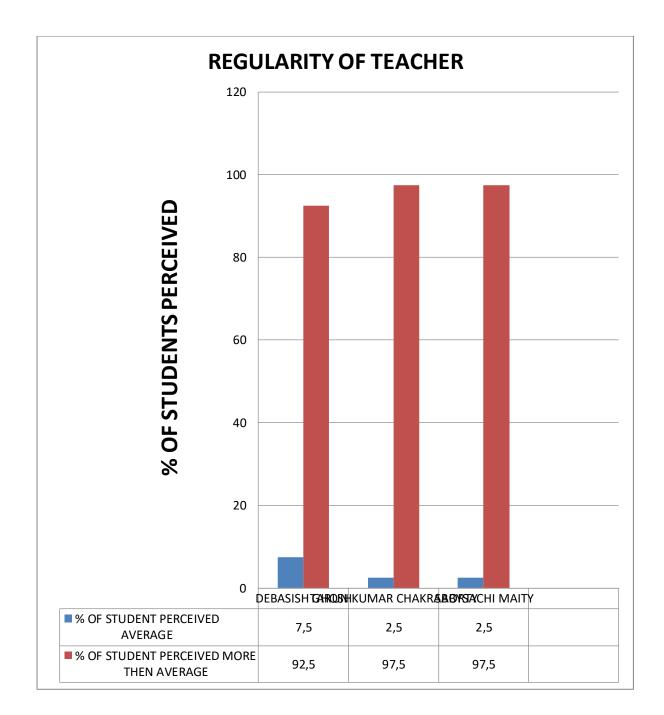


Diagram-2: Shows degree of regularity of teachers by students' perception.

Significance: Majority of students (more than equal 90%) of the dept perceive that all teachers of the Accountancy dept are perfectly regular. Regularly they take their classes. Regularity of Sabyasachi Maity is highly appreciating. 100% regular students of the dept having 60% attendance perceive that he is having regularity more than average level.

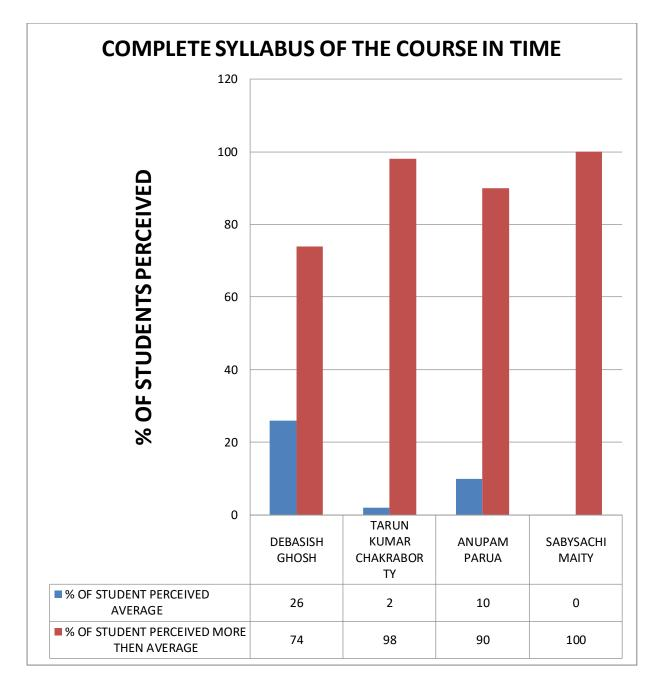


Diagram-3: shows students' perception on completion of course of teachers.

Significance: Majority of regular students (more than equal 74%) of the dept perceive that all teachers of the Accountancy dept complete syllabus in time. 100% regular students of the dept perceive that Sabyasachi Maity completes syllabus in time. Perception level of students about them is more than average level.

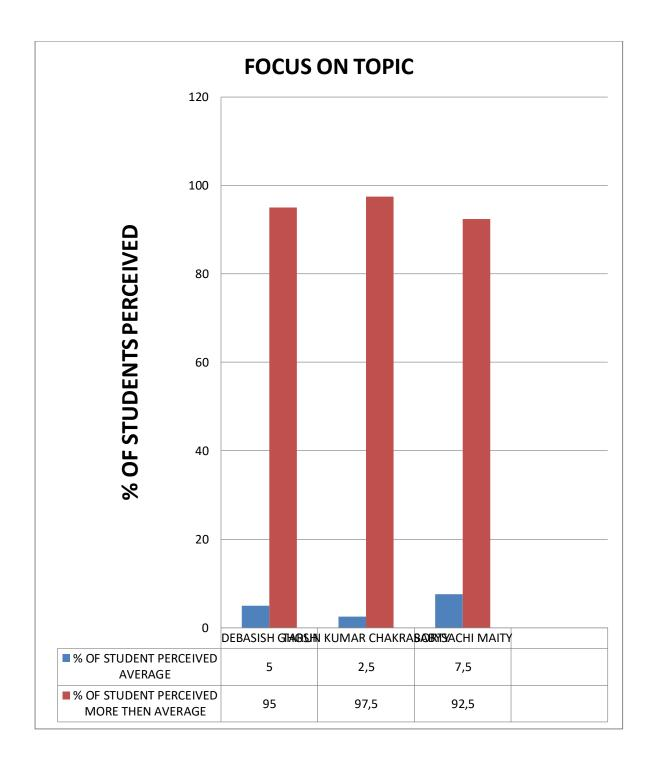


Diagram-4: shows students' perception on focus on Topic while teaching.

Significance: Majority of students (more than equal 92.5%) of the dept perceive that all teachers are well-focused on syllabus during classroom instruction. Tarun Kumar Chakraborty and Sabyasachi Maity are perfectly focused on topic during classroom instruction. 100% students of the dept favor them for it.

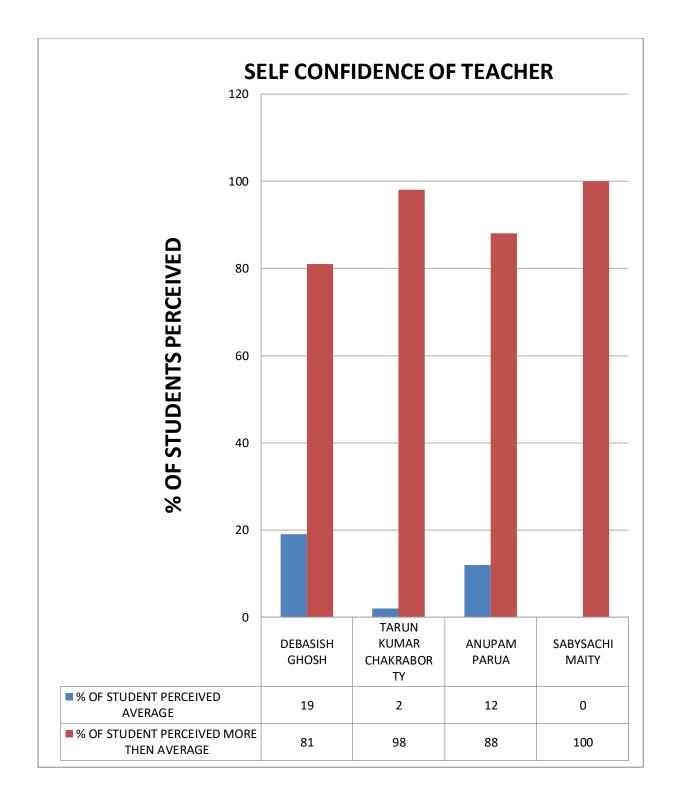


Diagram-5: shows students' perception on self-confidence of teacher while teaching.

Significance: Majority of students (more than equal 81%) of the dept perceive that all teachers teach with good self-confidence during classroom interaction.

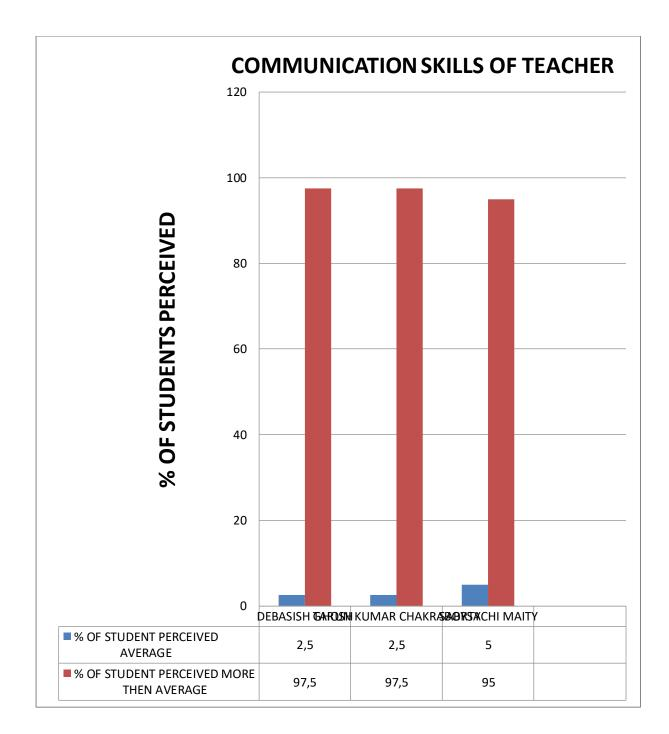


Diagram-6: showing students' perception on communication skill of teacher during teaching-learning situation.

Significance: Majority of students (more than 81%) of the dept perceive that all teachers are well-versed in the class, Sabyasachi Maity deserves praise for her excellent communication skill. 100% students of the dept are satisfied with him being well versed.

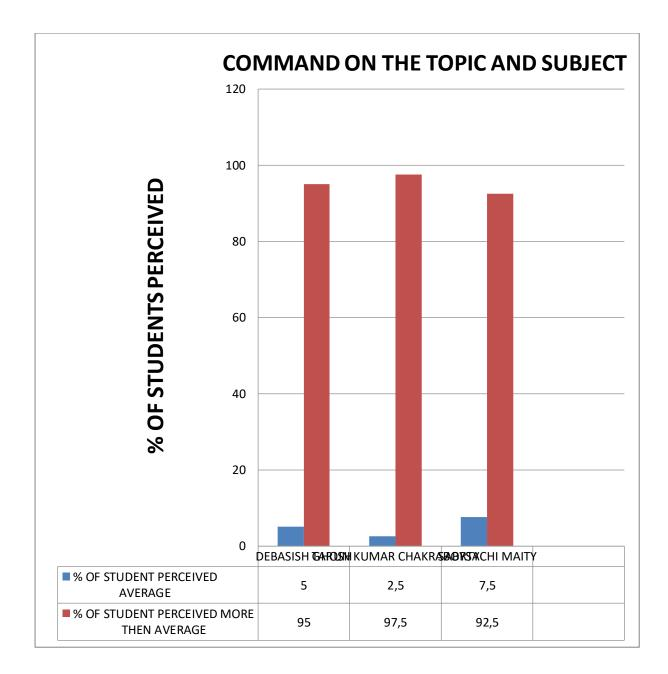


Diagram-7: showing students' perception on command on the topic and subject

Significance: Majority of students (more than equal 92.5%) of the dept perceive that all teachers are having good command on the topic and the subject. Tarun Kumar Chakraborty and Sabyasachi Maity deserve praise for it. Students of the dept. are highly satisfied for it.

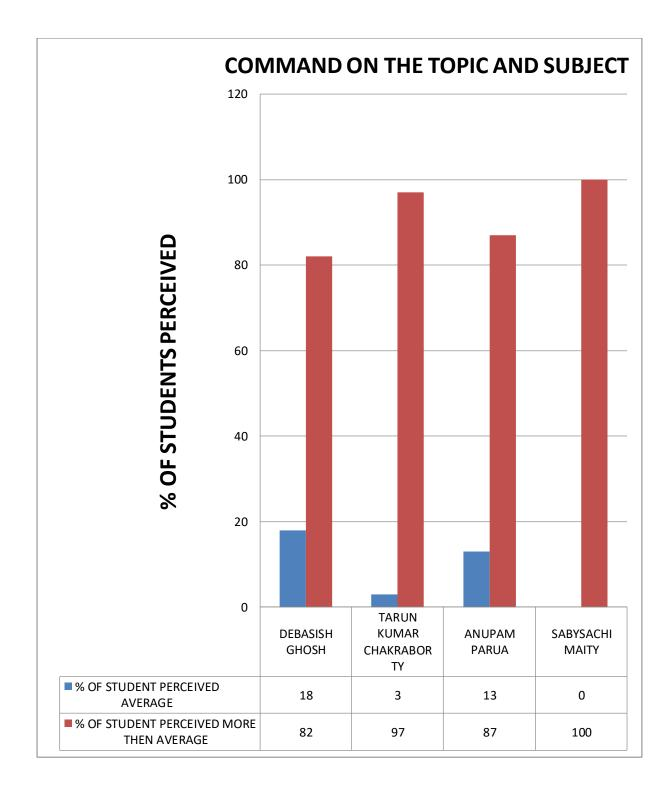


Diagram-8: showing students' perception on organized teacher.

Significance: Majority of students (more than equal 82%) of the dept perceive that all teachers are well-organized. 100% students of the dept are satisfied with Sabyasachi Maity for his organizing skills.

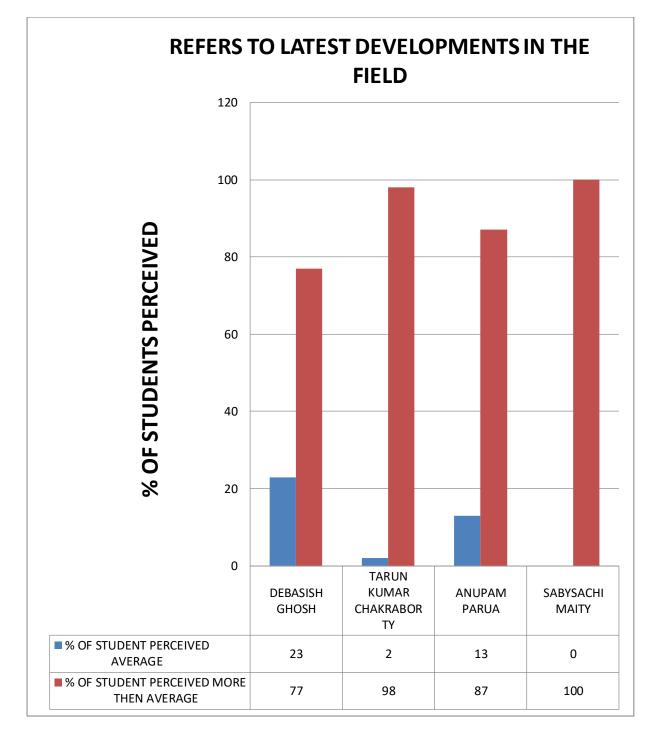


Diagram-9: shows students' perception on refer to latest developments in the field.

Significance: Majority of students (more than equal 77%) of the dept perceive that all teachers always refer to latest developments in the field. 100% regular students prefer Sabyasachi Maity for it.

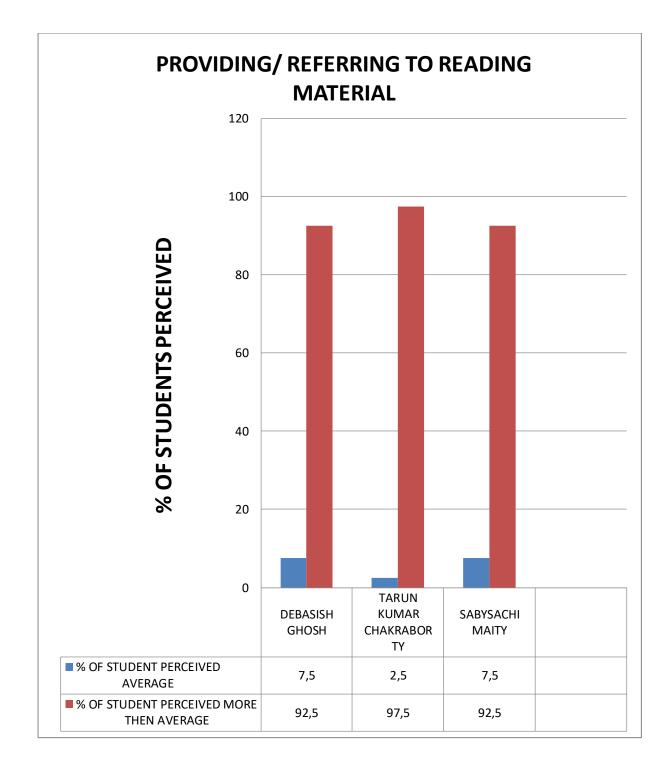


Diagram-10: shows students' perception on providing/referring to reading material/study material.

Significance: Majority of students (more than equal 92.5%) of the dept perceive that all teachers always provide or refer to reading material or study material. 100% regular students of the dept are highly satisfied to Sabyasachi Maity for his gravely concerned to provide study material to students to facilitate learning.

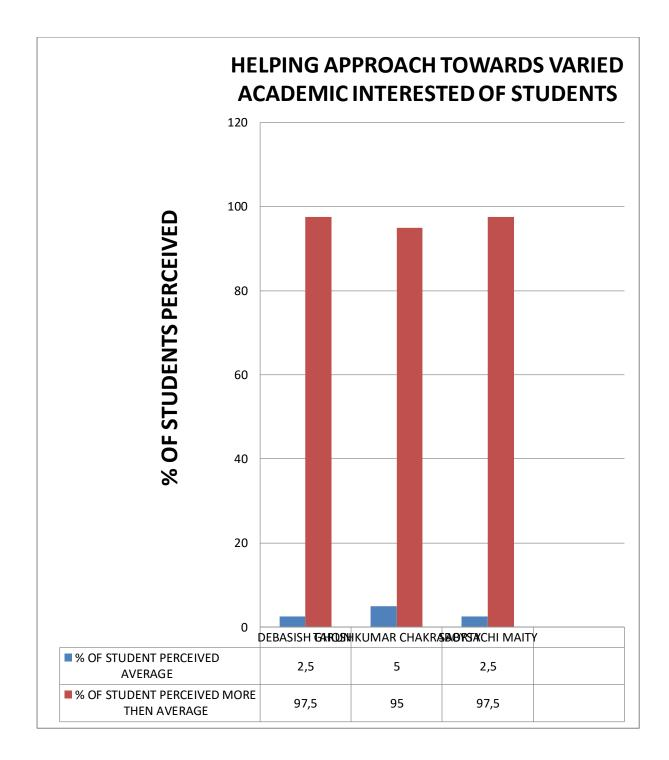


Diagram-11: showing students' perception on helping approach towards varied academic interests of students.

Significance: Majority of students (more than equal 95%) of the dept perceive that all teachers have helping approach towards varied academic interests of students. Sabyasachi Maity deserves praise for it. Students of the dept are highly satisfied with him for that very quality.

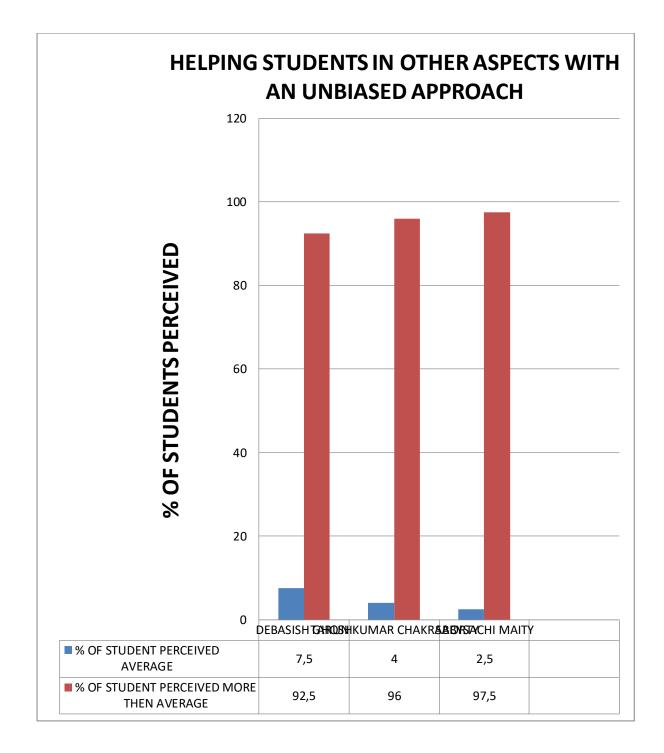


Diagram-12: showing students' perception on helping students in other aspects with an unbiased approach

Significance: Majority of students (more than equal 92.5%) of the dept. perceive that all teachers always helping students in other aspects with an unbiased approach. Sabyasachi Maity deserves praise for it. Students of the dept are highly satisfied for his impartial helping attitude.

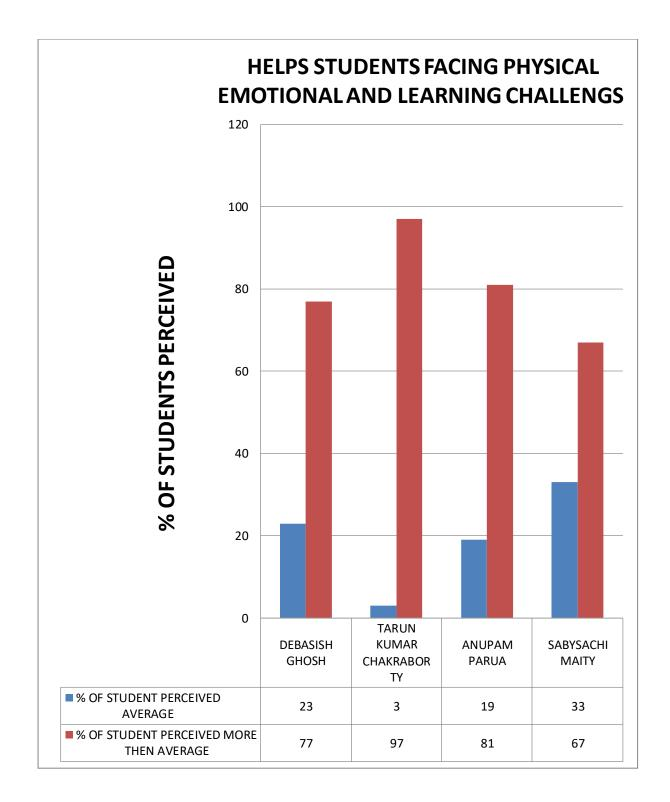


Diagram-13: showing students' perception on helping students facing physical emotional and learning challenges.

Significance: Majority of students (more than equal 67%) of the dept perceive that all teachers help students facing physical emotional and learning challenges.

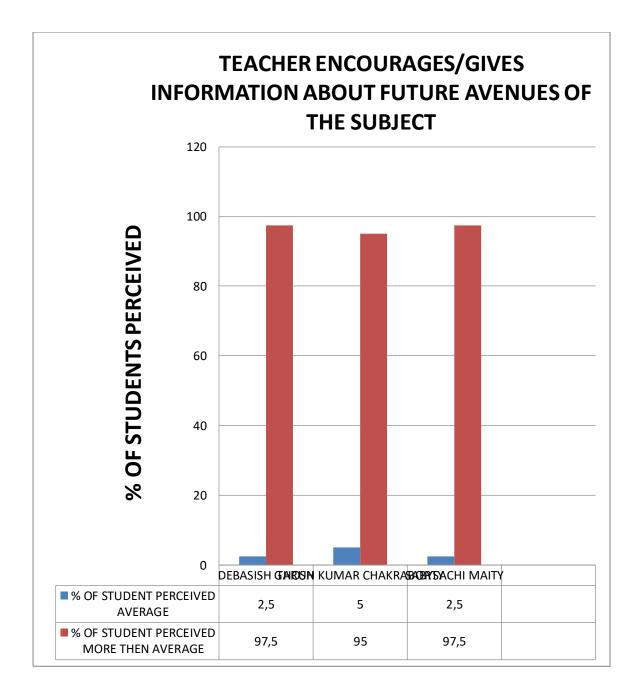


Diagram-14: Shows students' perception on teacher encourages/gives information about future avenues of the subject.

Significance: At least 95% regular students of the dept rating their all teachers more than average level for their encouragement and giving information about future avenues of the subject which facilitate to create interests in the subject. 97.5% regular students of the dept are highly satisfied with Sabyasachi Maity Debasish Ghosh for their encouragement and giving information about future avenues of the subject.

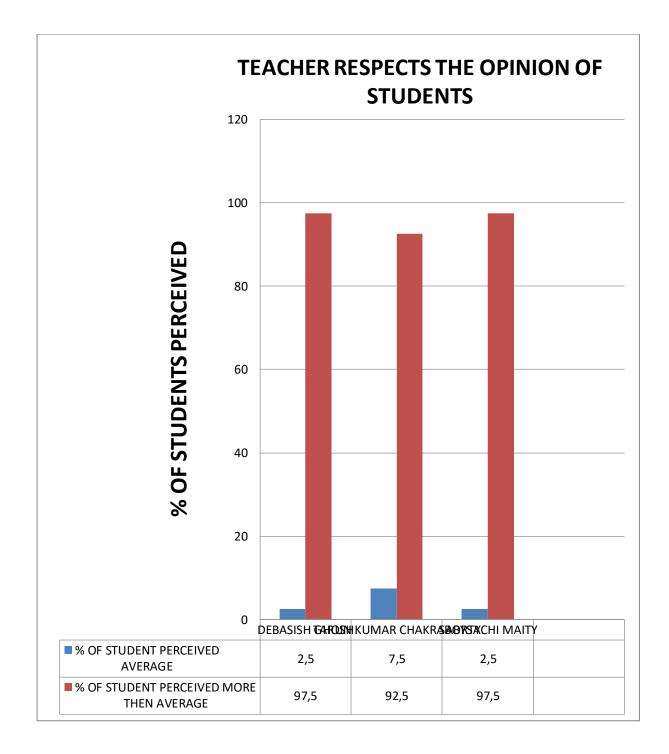


Diagram 15: Shows students' perception on teacher respects the opinion of student.

Significance: More than equal 92.5% students of the dept perceive that their teachers always respect the opinion of students. Debasish Ghosh and Sabyasachi Maity deserve praise for it as 97.5% students of the dept favor for it.

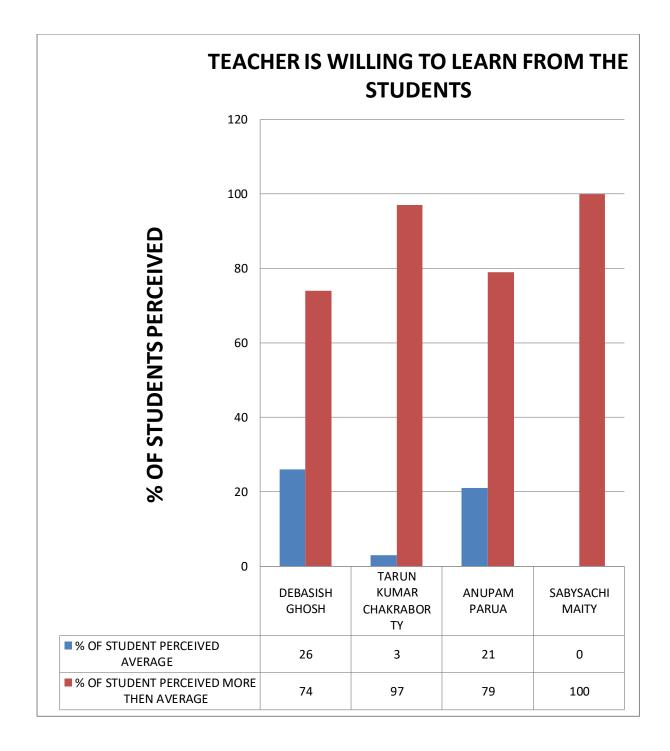


Diagram -16: Shows students' perception on teacher is willing to learn from the students.

Significance: More than equal 74% students of the dept perceive that their teachers are always willing to learn from the students. 100% students of the dept are highly satisfied to Sabyasachi Maity for his willingness to learn from students.

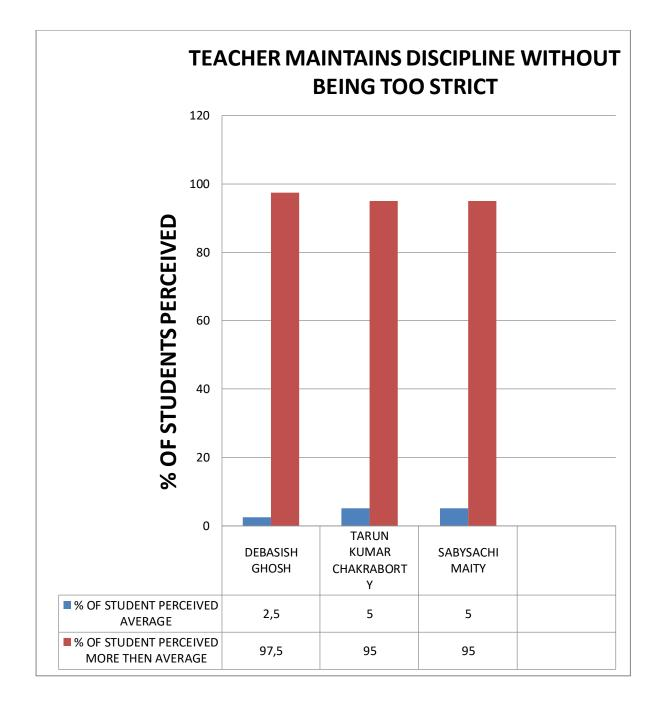


Diagram-17: Shows students' perception on teacher maintains discipline without being too strict.

Significance: More than equal 95% students of the dept perceive that their teachers maintain always discipline without being too strict. Role of Debasish Ghosh is notable for 97.5% students of the dept give him more than average score for maintaining discipline without being too strict.

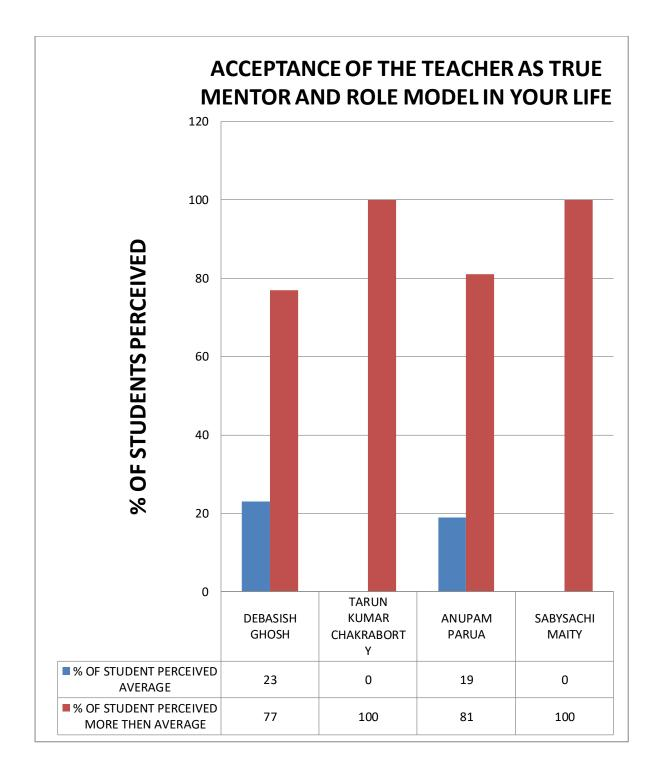


Diagram 18: Shows students' perception about Acceptance of the teacher as true mentor and role model in your life

Significance: More than equal 77% students of the dept perceive that they trust their teacher true mentor and role model in their life. Students consider their teacher as their role model.

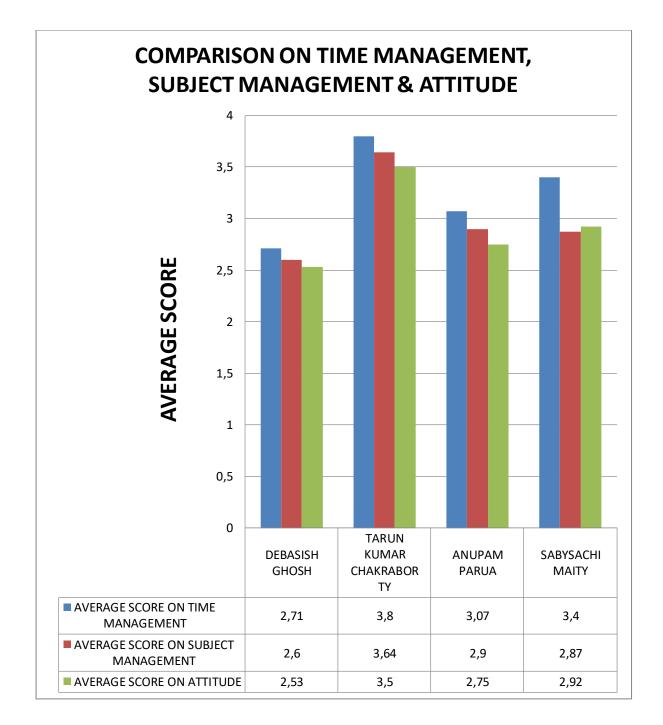


Diagram 19: Shows the comparison of time management, subject management & attitude of teachers.

Significance: Tarun Kumar Chakraborty has the best time management skills, subject management skill & attitude.

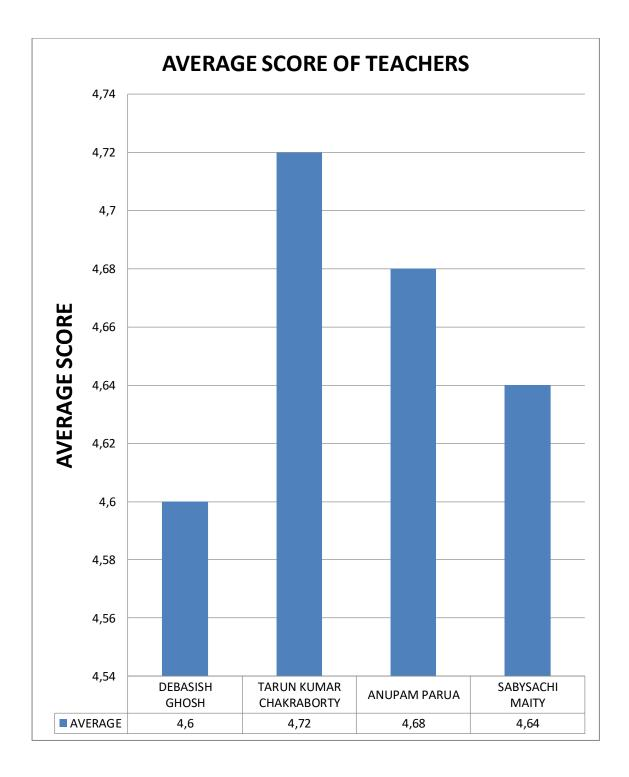


Diagram 20: Shows overall average scores of teachers of ACNH. Significance: Tarun Kumar Chakraborty is the best teacher of ACNH dept.

DEPT OF BENGALI

DEPT OF BENGALI HONS

FEEDBACK ANALYSIS OF TEACHER BY STUDENTS'

PERCEPTION

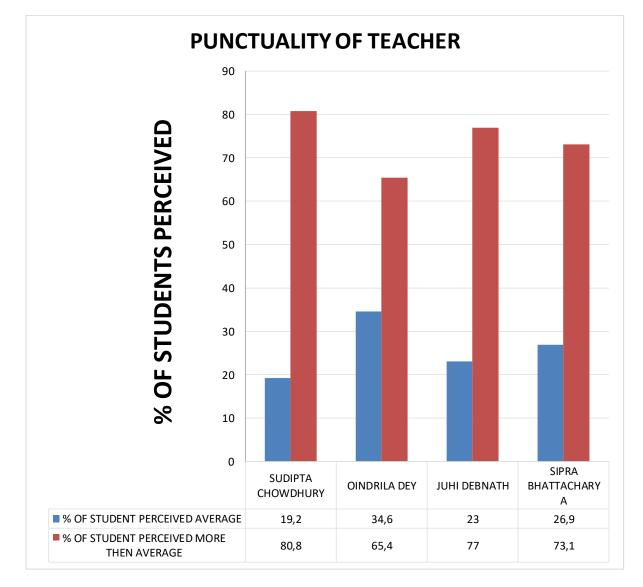


Diagram-1: Shows degree of punctuality of teachers by students' perception

Significance: Majority of regular students (more than equal 65%) of the dept perceive that all teachers of the Bengali dept are very punctual.

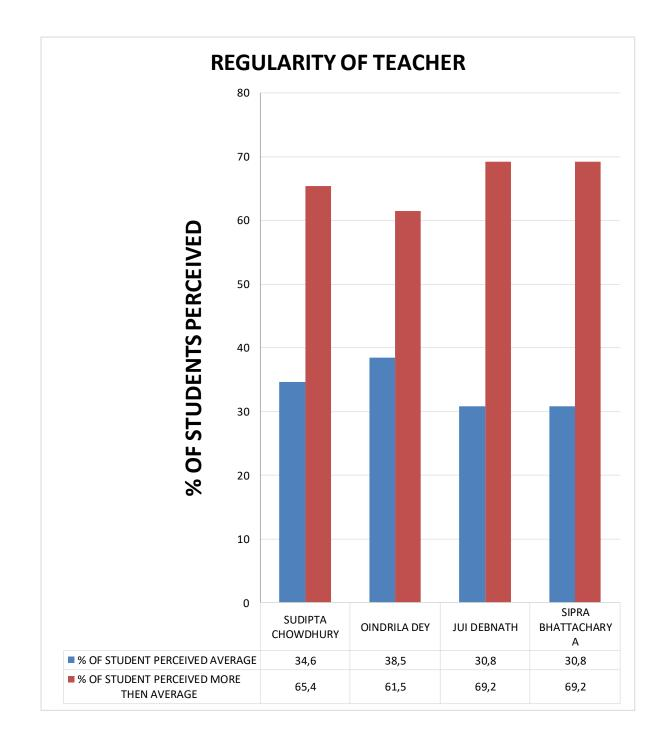


Diagram-2: Shows degree of regularity of teachers by students' perception

Significance: Majority of students (more than equal 61.5%) of the dept perceive that all teachers of the Bengali dept are perfectly regular. Regularly they take their classes.

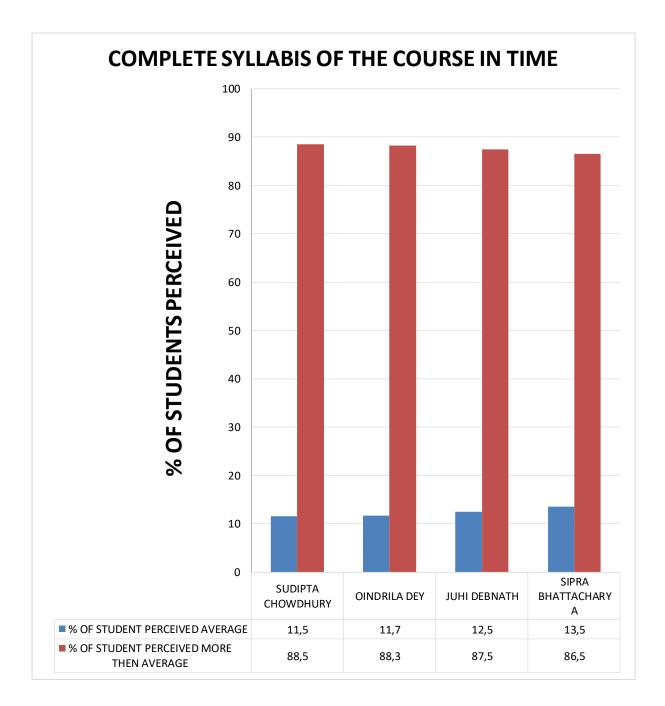


Diagram-3: shows students' perception on completion of course ofteachers.

Significance: Majority of regular students (more than equal 86.5%) of the dept perceive that all teachers of the Bengali dept complete syllabus in time.

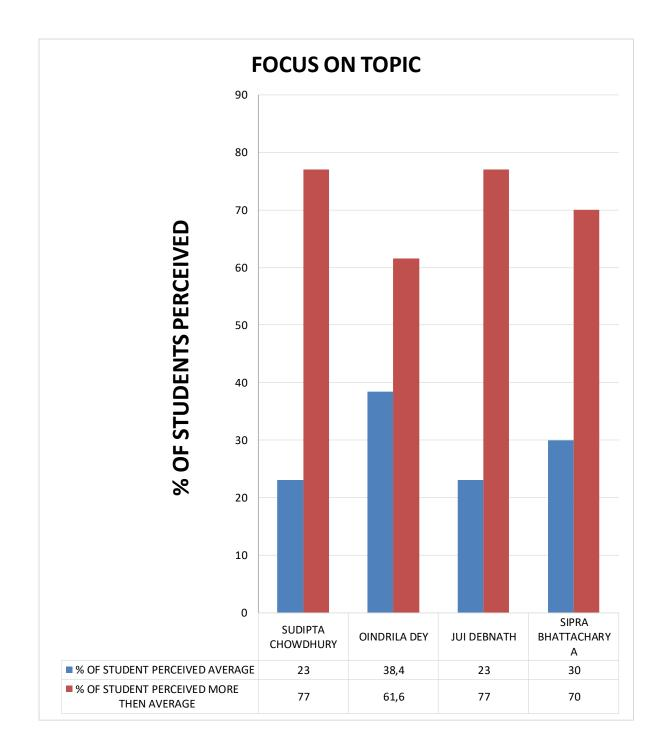


Diagram-4: shows students' perception on focus on Topic while teaching

Significance: Majority of students (more than equal 61.6%) of the dept perceive that all teachers are well-focused on syllabus during classroom instruction.

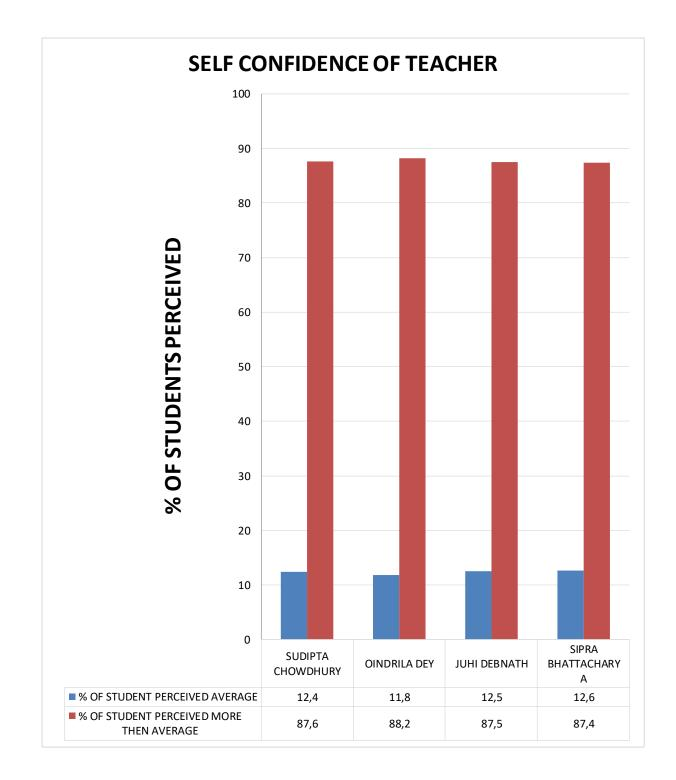


Diagram-5: shows students' perception on self-confidence of teacher while teaching

Significance: Majority of students (more than equal 87.6 %) of the dept perceive that all teachers teach with good self-confidence during classroom interaction.

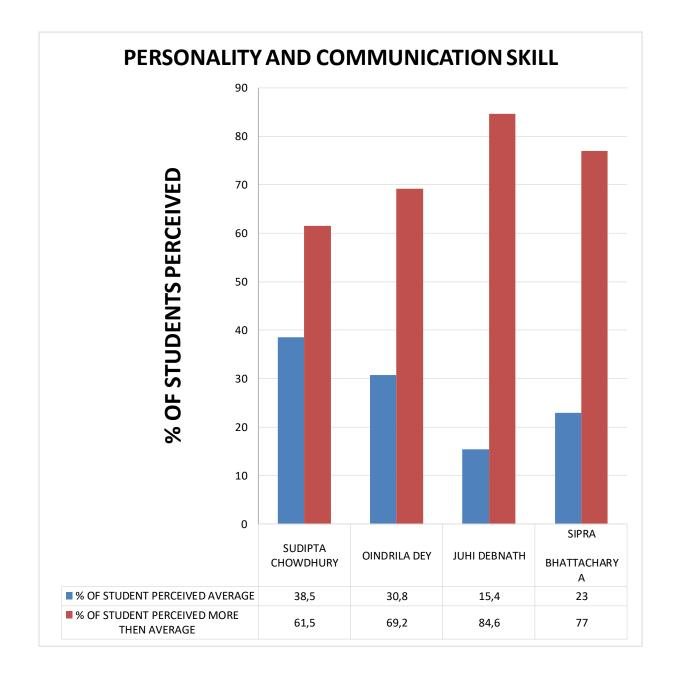


Diagram-6: showing students' perception on communication skill of teacher during teaching-learning situation.

Significance: Majority of students (more than 61.5%) of the dept perceive that all teachers are well-versed in the class.

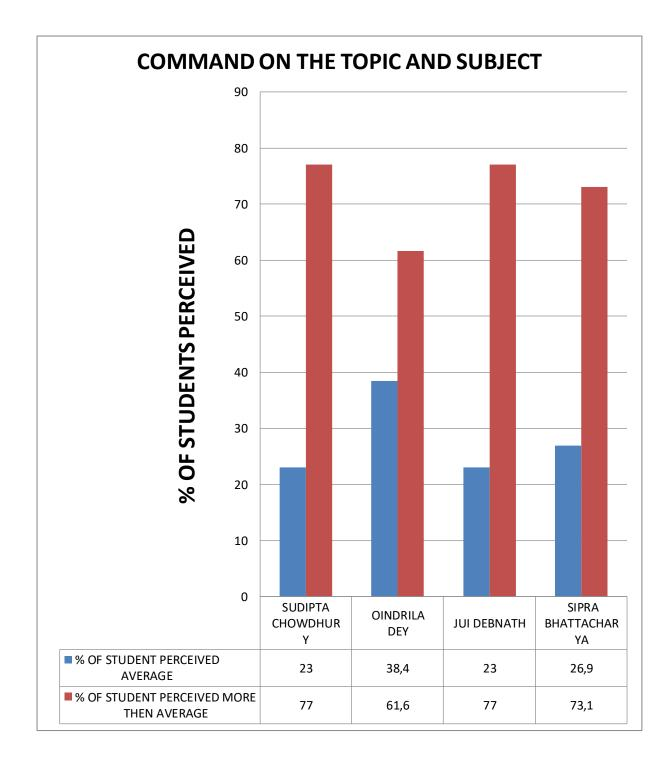


Diagram-7: showing students' perception on command on the topic and subject

Significance: Majority of students (more than equal 61.6%) of the dept perceive that all teachers are having good command on the topic and the subject.

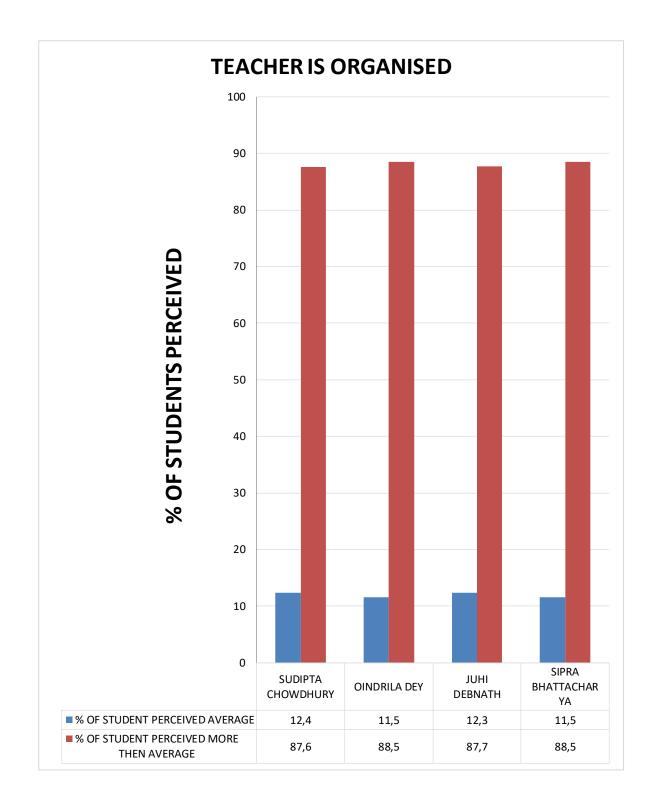


Diagram-8: showing students' perception on organized teacher.

Significance: Majority of students (more than equal 87%) of the dept perceive that all teachers are well-organized.

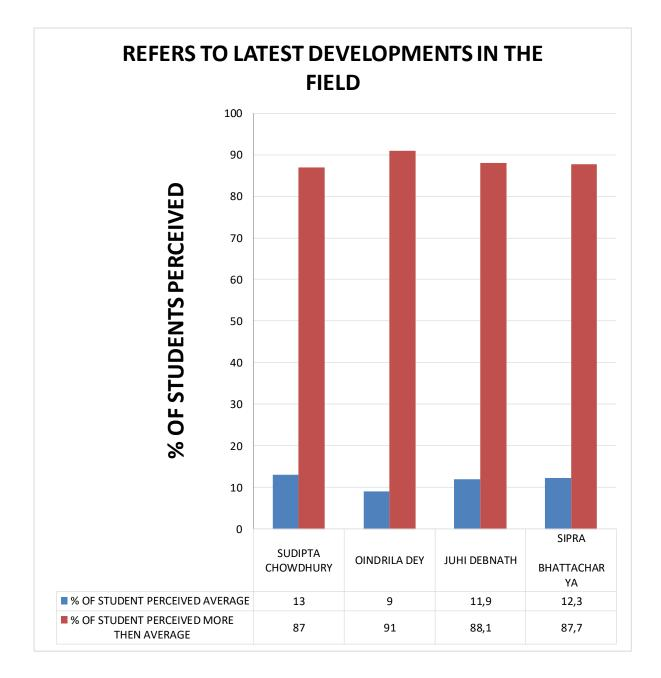


Diagram-9: shows students' perception on refer to latest developments in the field.

Significance: Majority of students (more than equal 87%) of the dept perceive that all teachers always refer to latest developments in the field.

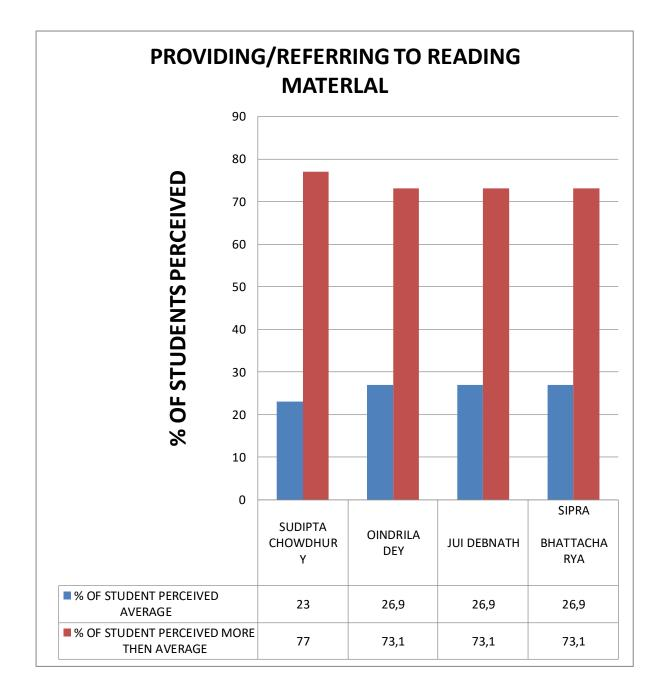


Diagram-10: shows students' perception on providing/referring to reading material/study material.

Significance: Majority of students (more than equal 73%) of the dept perceive that all teachers always provide or refer to reading material or study material.

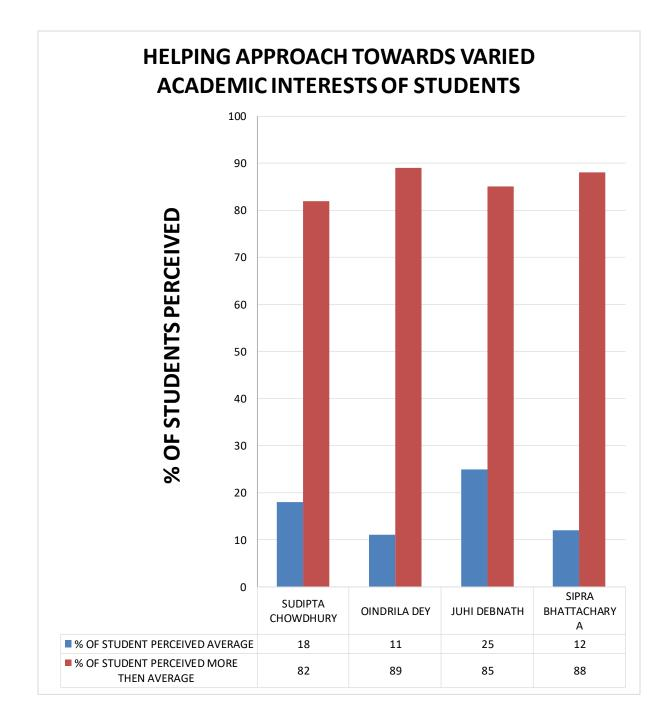


Diagram-11: showing students' perception on helping approach towards varied academic interests of students.

Significance: Majority of students (more than equal 82%) of the dept perceive that all teachers have helping approach towards varied academic interests of students.

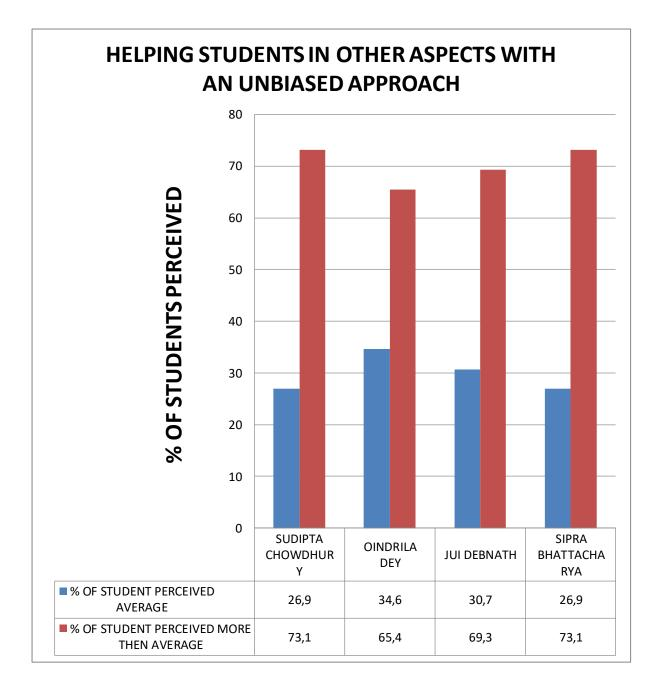


Diagram-12: showing students' perception on helping students in other aspects with an unbiased approach

Significance: Majority of students (more than equal 65.4%) of the dept perceive that all teachers always helping students in other aspects with an unbiased approach.

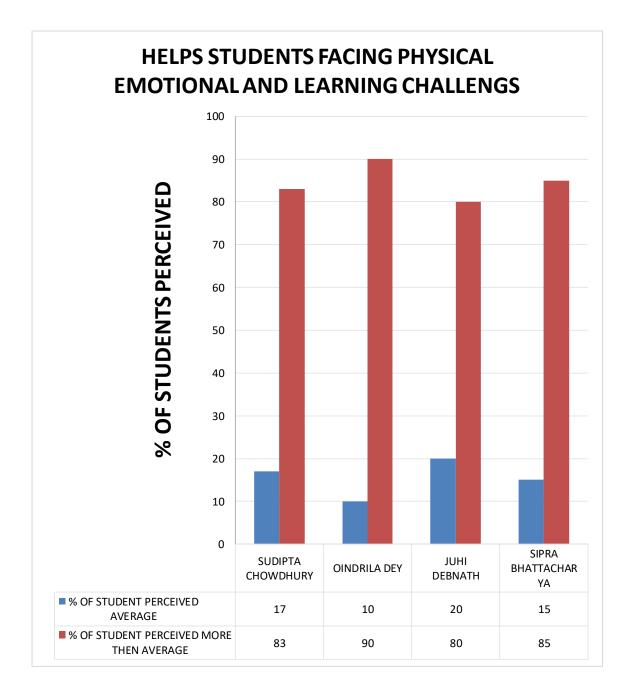


Diagram-13: showing students' perception on helping students facing physical emotional and learning challenges.

Significance: Majority of students (more than equal 80%) of the dept perceive that all teachers help students facing physical emotional and learning challenges.

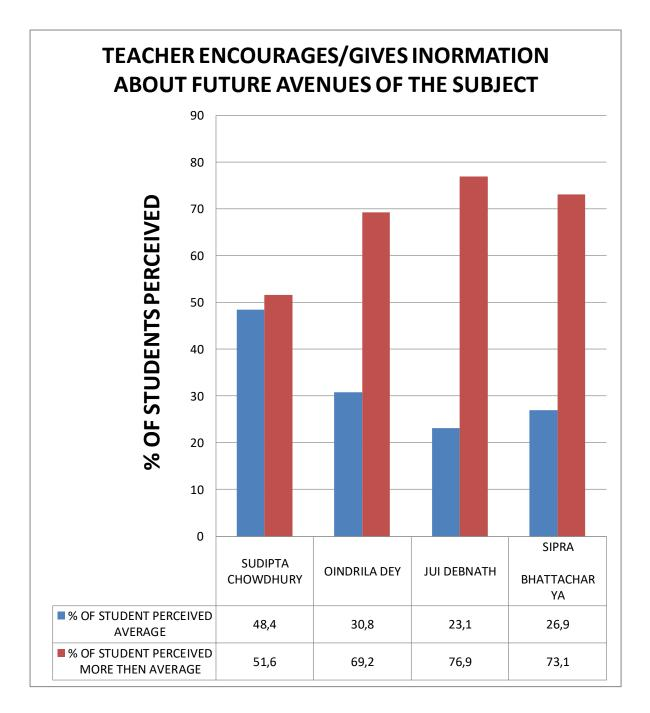


Diagram-14: Shows students' perception on teacher encourages/gives information about future avenues of the subject.

Significance: At least 51.6% regular students of the dept rating their all teachers more than average level for their encouragement and giving information about future avenues of the subject which facilitate to create interests in the subject.

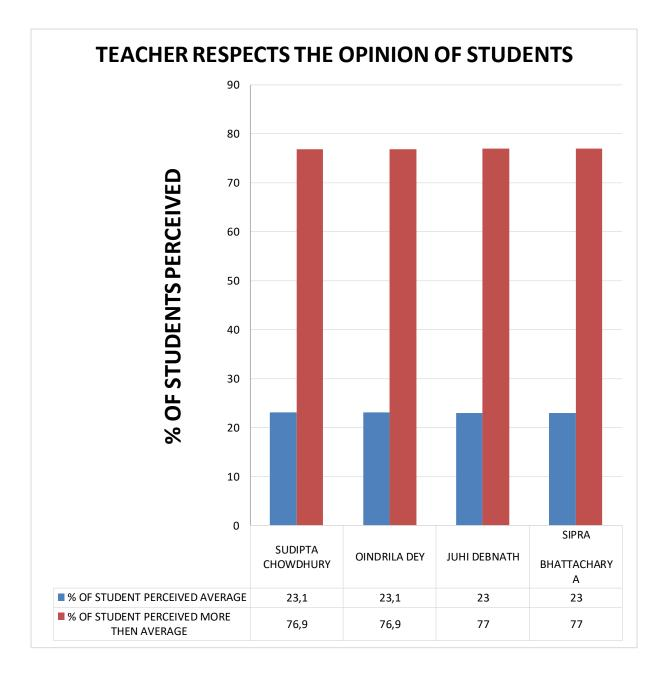


Diagram: 15 Shows students' perception on teacher respects the opinion of student.

Significance: More than equal 76.9% students of the dept perceive that their teachers always respect the opinion of students.

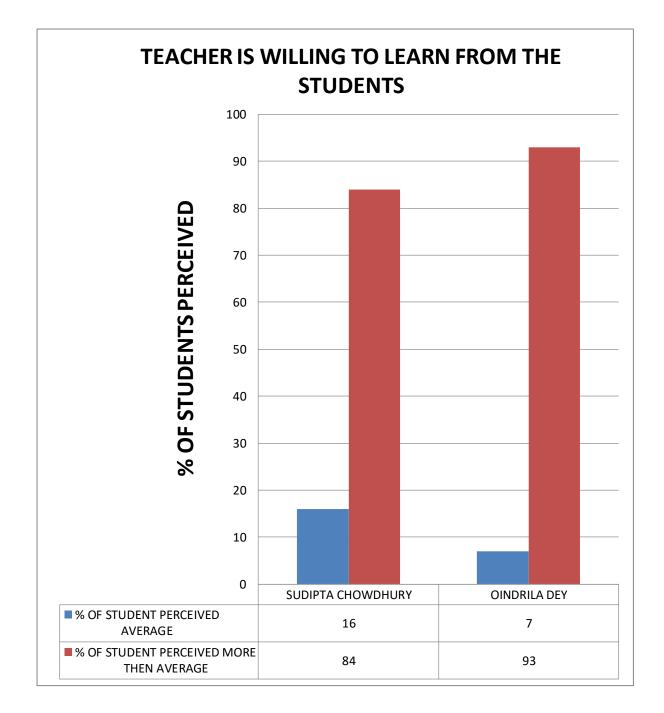


Diagram - 16: Shows students' perception on teacher is willing to learn from the students.

Significance: More than equal 84% students of the dept perceive that their teachers are always willing to learn from the students.

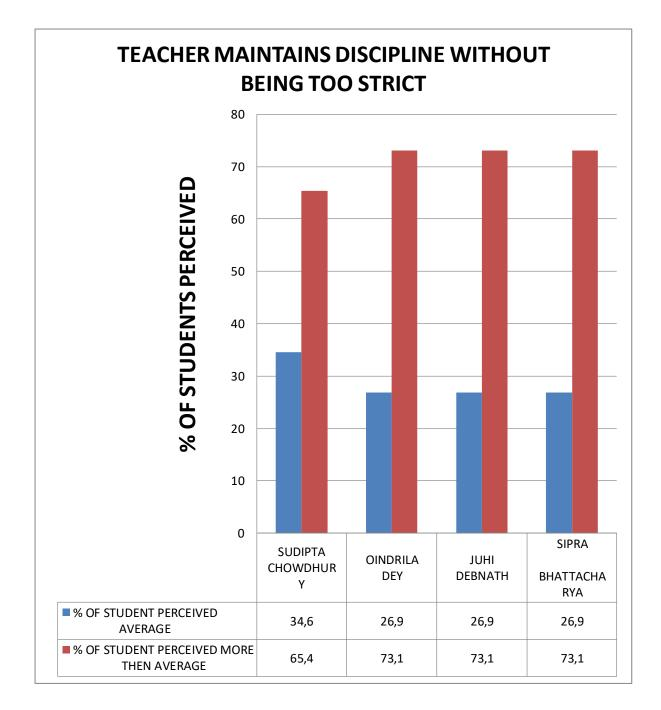


Diagram: 17 Shows students' perception on teacher maintains discipline without being too strict.

Significance: More than equal 65.4% students of the dept perceive that their teachers maintain always discipline without being too strict.

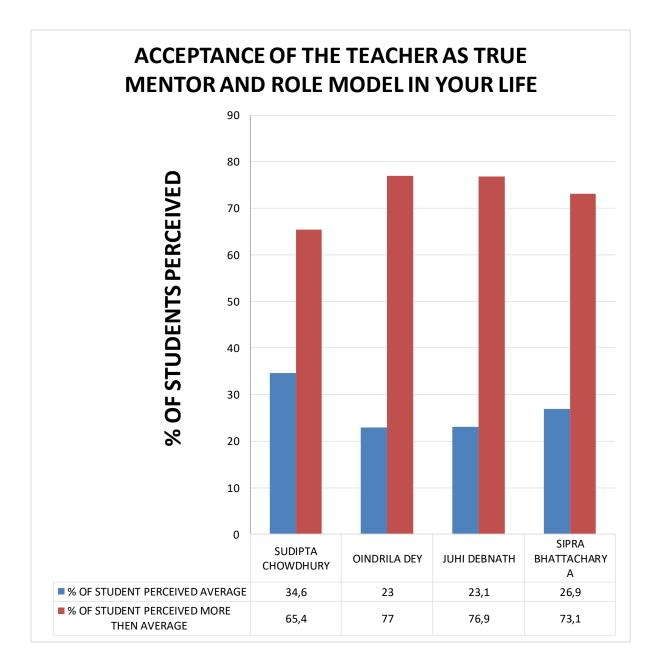


Diagram 18: Shows students' perception about Acceptance of the teacher as true mentor and role model in your life

Significance: More than equal 65.4% students of the dept perceive that they trust their teacher true mentor and role model in their life.

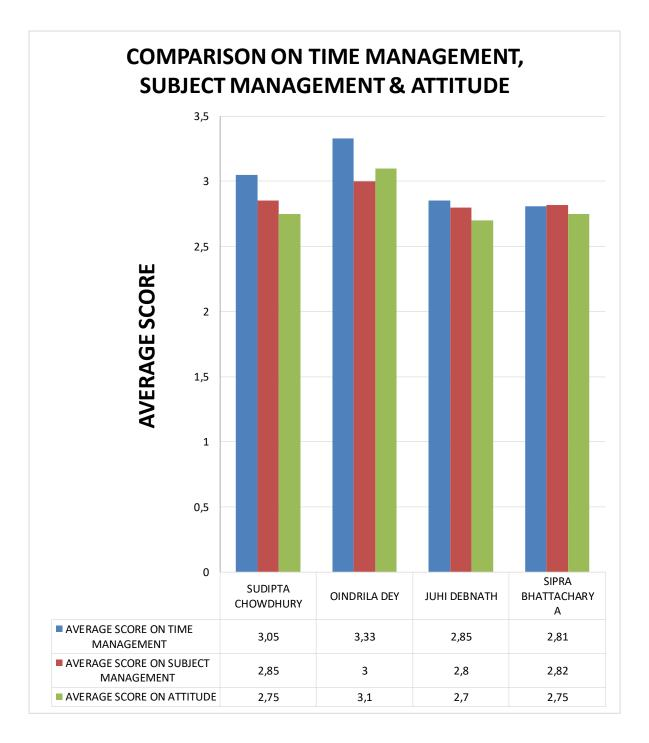


Diagram 19: shows comparison on time management, subject management & attitude.

Significance: Oindrila Dey of Bengali dept has the best time management, subject management skills & attitude.

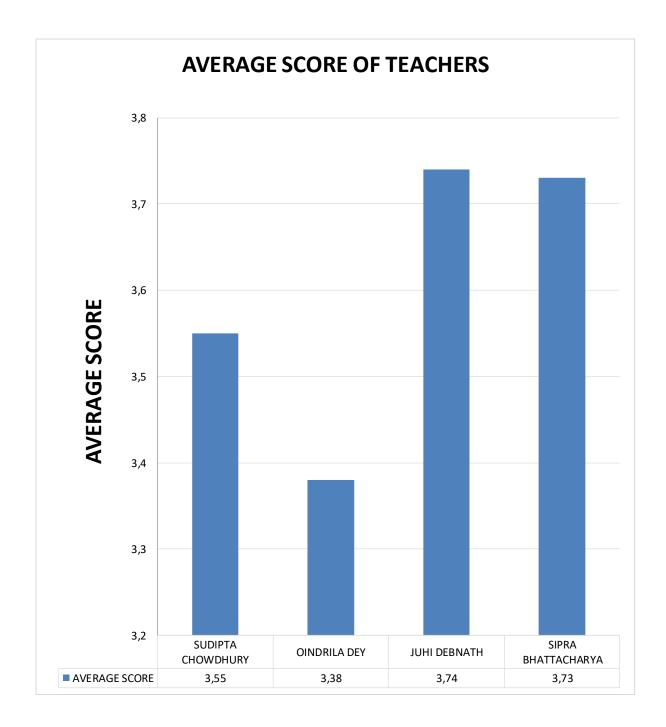


Diagram 20: Shows overall average score of teachers of Bengali Department.

Significance: Oindrila Dey is the best teacher of Bengali Dept.

DEPT OF ECONOMICS

DEPT OF ECONOMICS

PUNCTUALITY OF TEACHER 120 100 % OF STUDENTS PERCEIVED 80 60 40 20 0 SABYASACHI PALI BHATTACHARYA MUKHOPADHYAY % OF STUDENT PERCEIVED 0 0 AVERAGE ■ % OF STUDENT PERCEIVED 100 100 MORE THEN AVERAGE

FEEDBACK ANALYSIS OF TEACHER BY STUDENT'S PERCEPTION

Diagram-1: Shows degree of punctuality of teachers by students' perception

Significance: Majority of regular students (more than equal 100 %) of the dept perceive that all teachers of the Economics dept are very punctual. Punctuality of both Pali Bhattacharya and Sabyasachi Mukhopadhyay are appreciating. 100% regular students of the dept perceive that he is having more than average level punctuality.

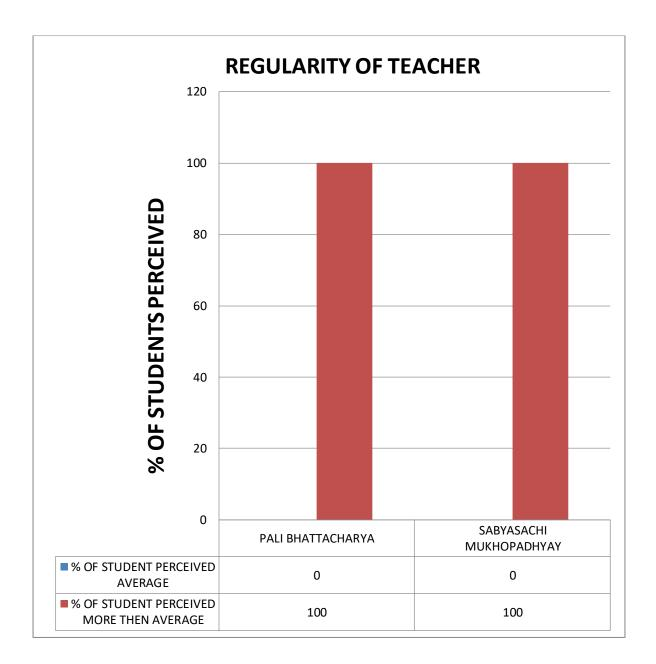


Diagram-2: Shows degree of regularity of teachers by students' perception.

Significance: Majority of students (100%) of the dept perceive that all teachers of the Economics dept are perfectly regular. Regularly they take their classes. Regularity of both Pali Bhattacharya and Sabyasachi Mukhopadhyay is highly appreciating. 100% regular students of the dept having 60% attendance perceive that he is having regularity more than average level.

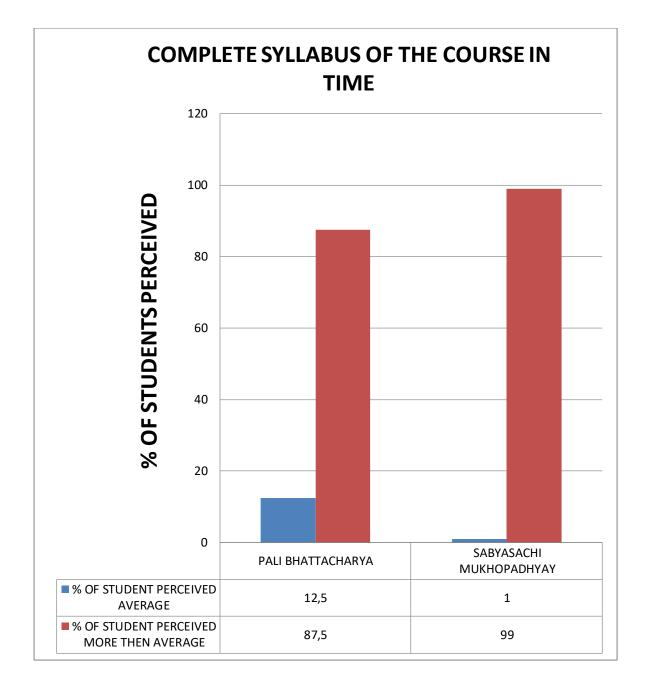


Diagram-3: shows students' perception on completion of course of teachers.

Significance: Majority of regular students (more than equal 87.5%) of the dept perceive that all teachers of the Economics dept complete syllabus in time. 99% regular students of the dept perceive that Sabyasachi Mukhopadhyay complete syllabus in time. Perception level of students about him is more than average level.

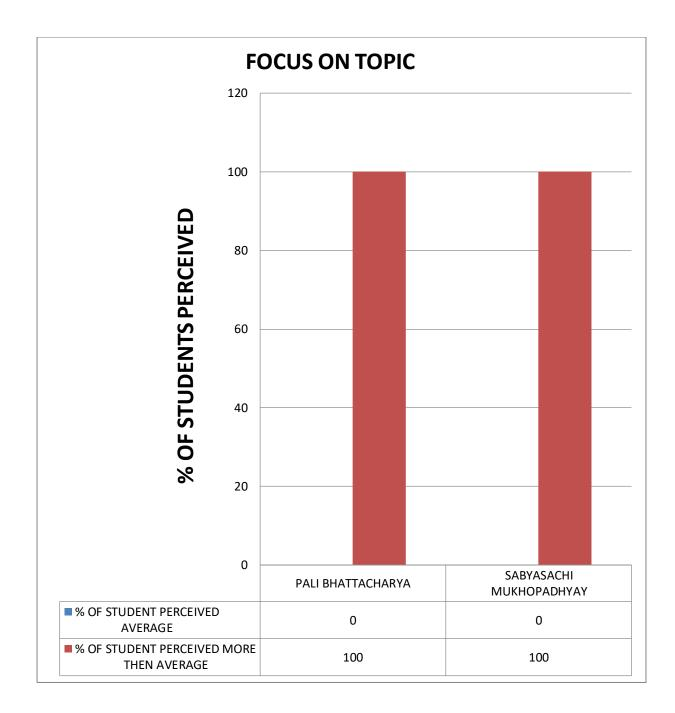


Diagram-4: shows students' perception on focus on Topic while teaching.

Significance: Majority of students (more than equal 100%) of the dept perceive that all teachers are well-focused on syllabus during classroom instruction. Both of the teachers are perfectly focused on topic during classroom instruction. 100% students of the dept favor him for it.

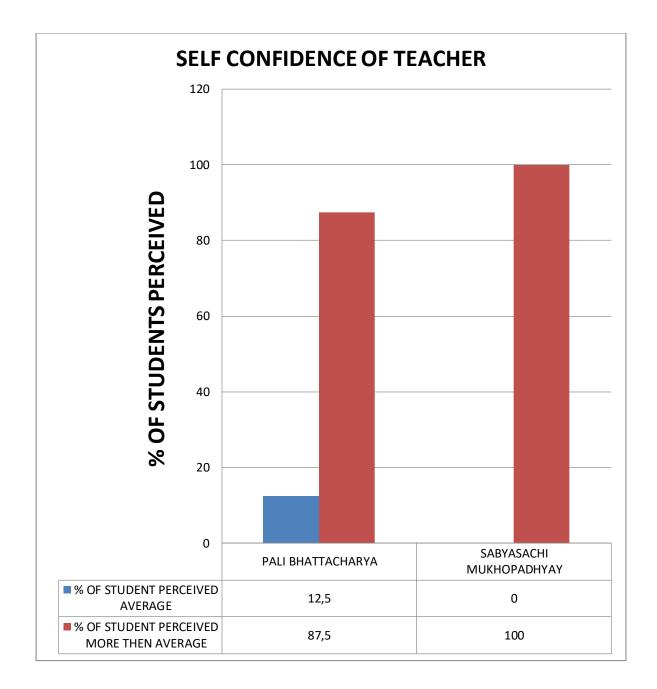


Diagram-5: shows students' perception on self-confidence of teacher while teaching.

Significance: Majority of students (more than equal 87.5%) of the dept perceive that all teachers teach with good self-confidence during classroom interaction. Self confidence level of Sabyasachi Mukhopadhyay is highly appreciating as 100 % students of the dept put him more than average score.

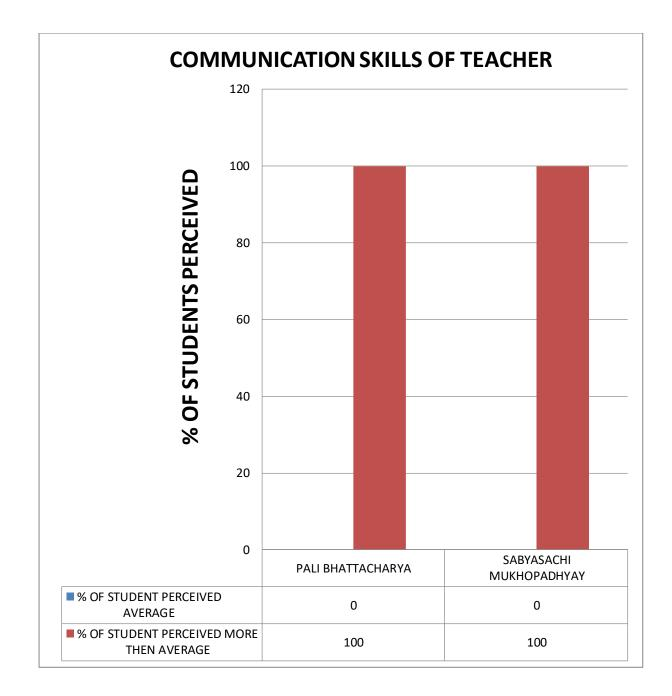


Diagram-6: showing students' perception on communication skill of teacher during teaching-learning situation.

Significance: Majority of students (100%) of the dept perceive that all teachers are wellversed in the class. Sabyasachi Mukhopadhyay and Pali Bhattacharya deserve praise for her excellent communication skill. 100% students of the dept are satisfied with him for being well versed.

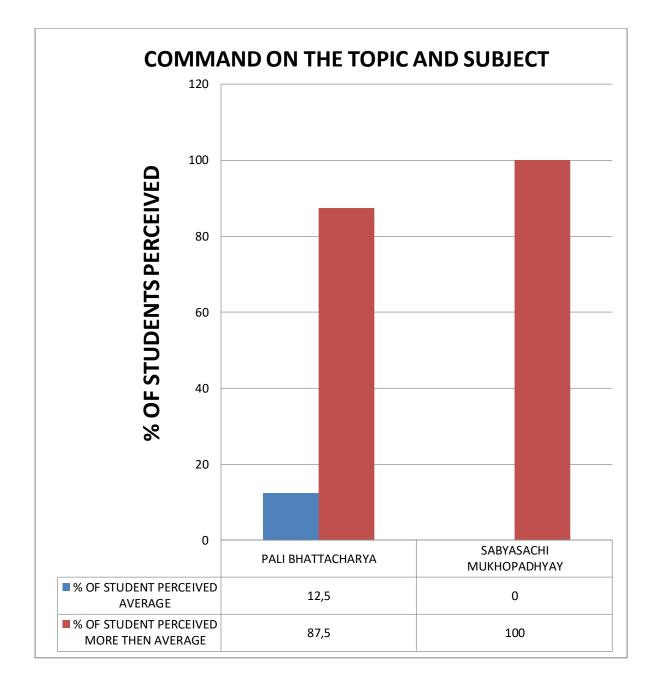


Diagram-7: showing students' perception on command on the topic and subject

Significance: Majority of students (87.5%) of the dept perceive that all teachers are having good command on the topic and the subject. Sabyasachi Mukhopadhyay deserves praise for it. 100% students of the dept are highly satisfied for it.

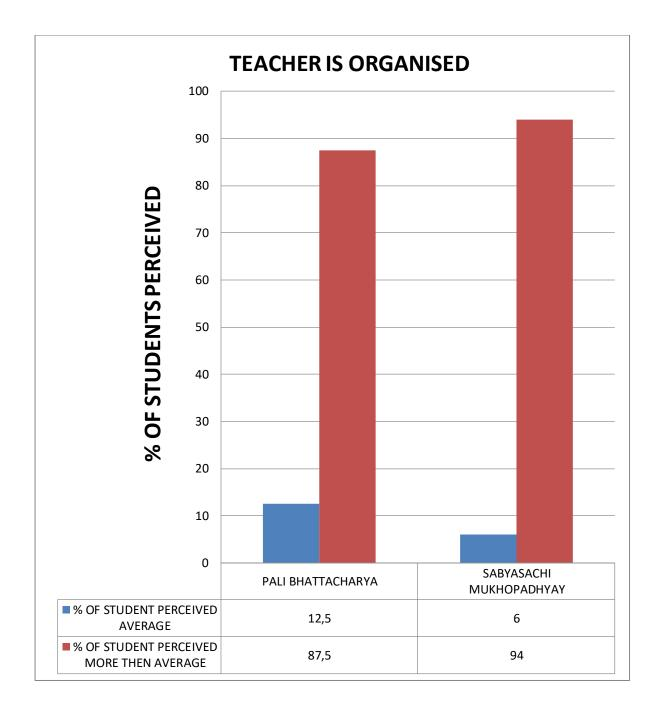


Diagram-8: showing students' perception on organized teacher.

Significance: Majority of students (more than equal 87.5%) of the dept perceive that all teachers are well-organized.

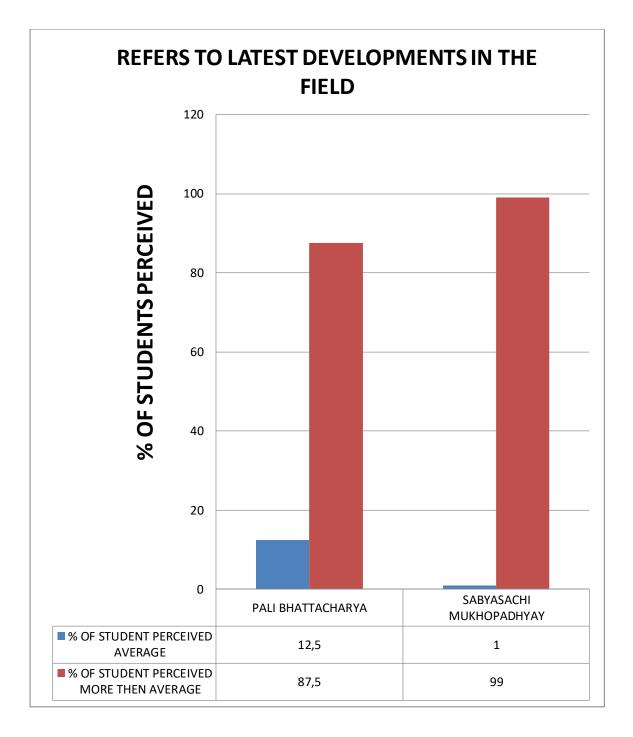


Diagram-9: shows students' perception developments in the field. On refer to latest developments in the field.

Significance: Majority of students (more than equal 87.5%) of the dept perceive that all teachers always refer to latest developments in the field. 99% regular students prefer Sabyasachi Mukhopadhyay for it.

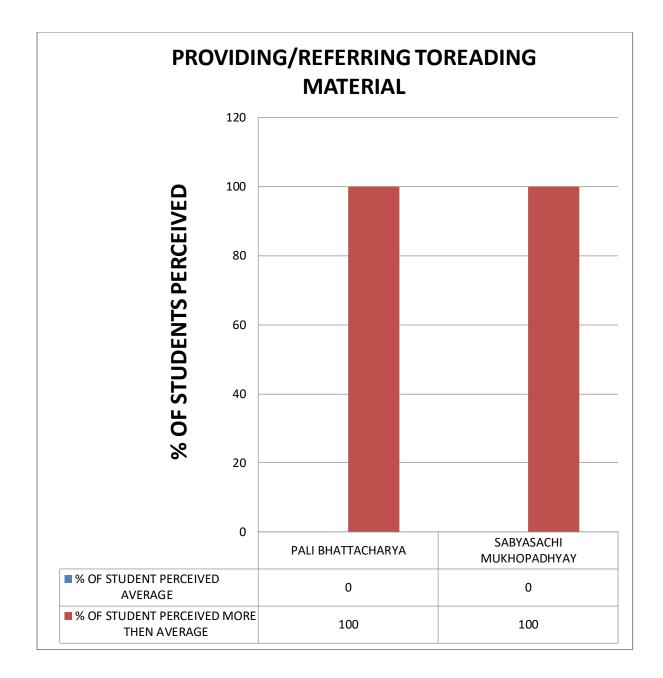


Diagram-10: shows students' perception on providing/referring to reading material/study material.

Significance: Majority of students (100%) of the dept perceive that all teachers always provide or refer to reading material or study material. 100% regular students of the dept are highly satisfied to Sabyasachi Mukhopadhyay and Pali Bhattacharya for his gravely concerned to provide study material to students to facilitate learning.

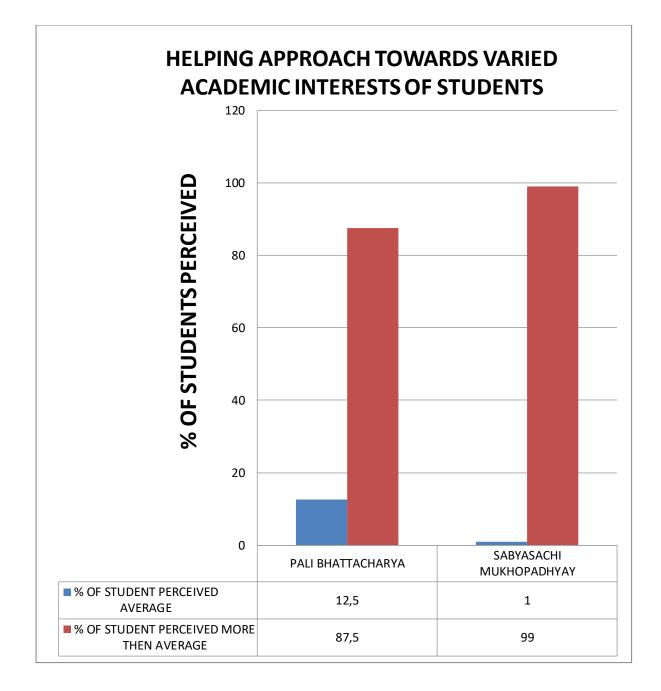


Diagram-11: showing students' perception on helping approach towards varied academic interests of students.

Significance: Majority of students (more than equal 87.5%) of the dept perceive that all teachers have helping approach towards varied academic interests of students. Sabyasachi Mukhopadhyay deserves praise for it. 99% students of the dept are highly satisfied for that very quality.

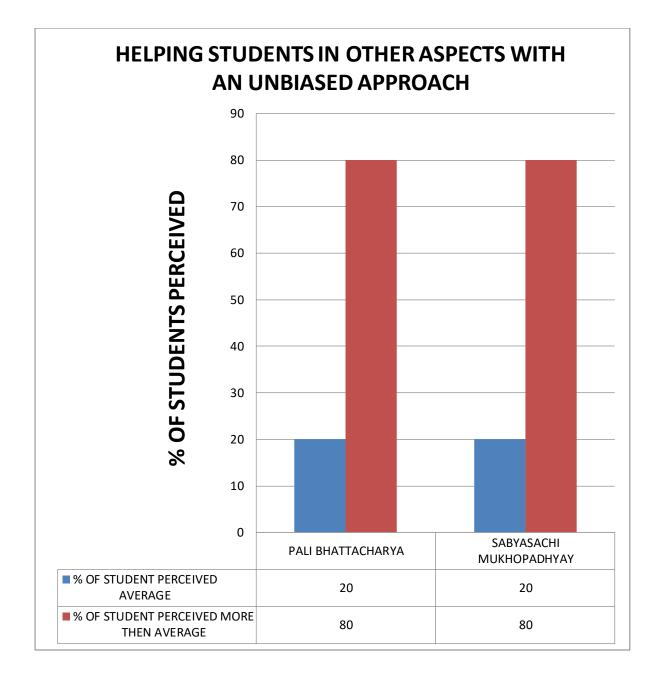


Diagram-12: showing students' perception on helping students in other aspects with an unbiased approach

Significance: Majority of students (more than equal 80%) of the dept perceive that all teachers always helping students in other aspects with an unbiased approach. Sabyasachi Mukhopadhyay and Pali Bhattacharya deserve praise for it. Students of the dept are highly satisfied for his impartial helping attitude.

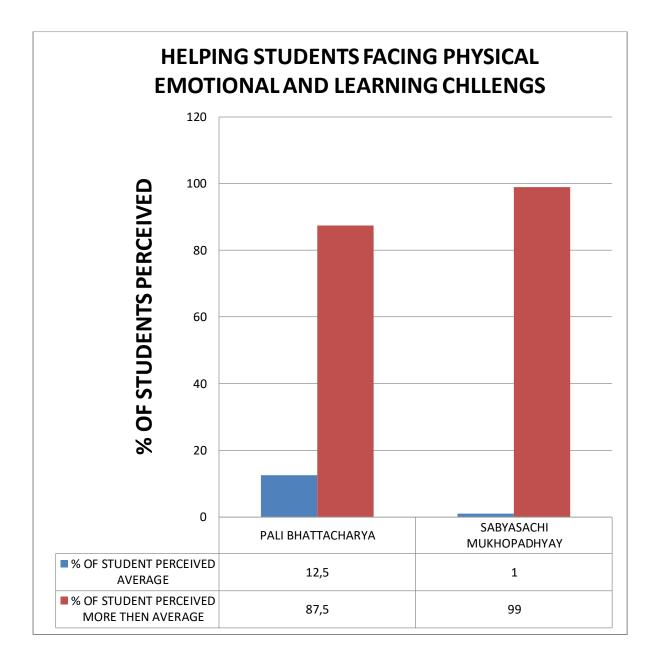


Diagram-13: showing students' perception on helping students facing physical emotional and learning challenges.

Significance: Majority of students (more than equal 87.5%) of the dept perceive that all teachers help students facing physical emotional and learning challenges. Sabyasachi Mukhopadhyay deserves praise forit.99% students of the dept are highly satisfied for that very quality.

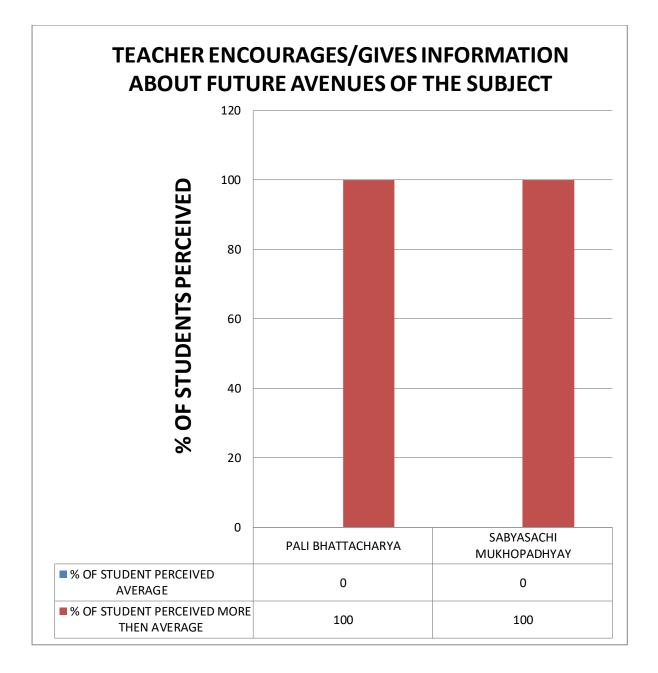


Diagram-14: Shows students' perception on teacher encourages/gives information about future avenues of the subject.

Significance: 100% regular students of the dept rating their all teachers more than average level for their encouragement and giving information about future avenues of the subject which facilitate to create interests in the subject. Both of the teachers deserve praise for it. 100% students of the dept are highly satisfied for that very quality.

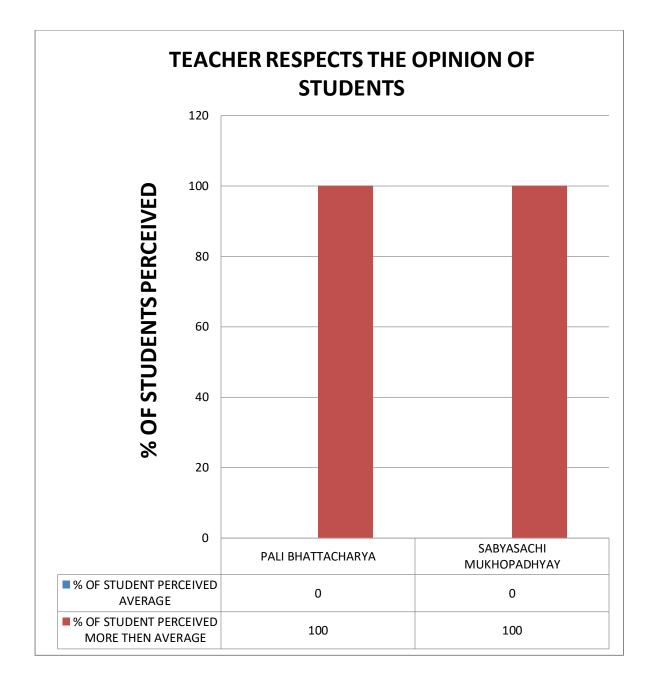


Diagram: 15 Shows students' perception on teacher respects the opinion of student.

Significance: 100% students of the dept perceive that their teachers always respect the opinion of students.

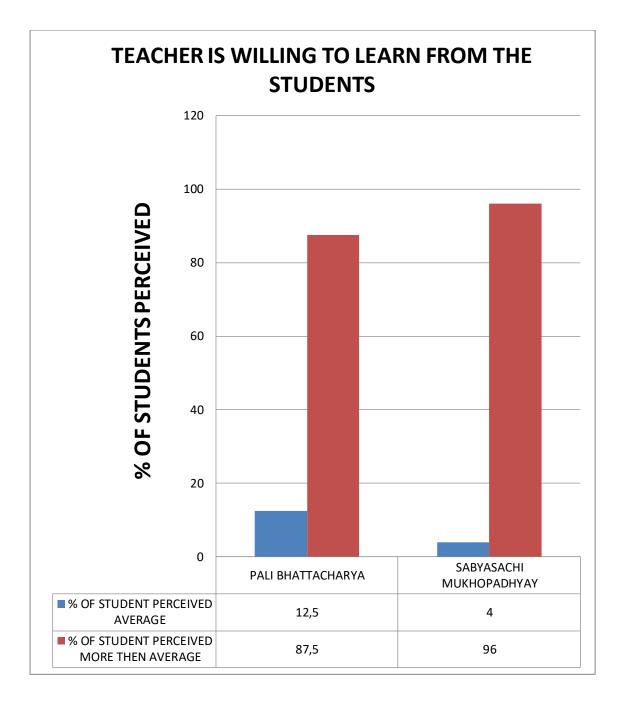


Diagram - 16: Shows students' perception on teacher is willing to learn from the students.

Significance: More than equal 87.5% students of the dept perceive that their teachers are always willing to learn from the students.

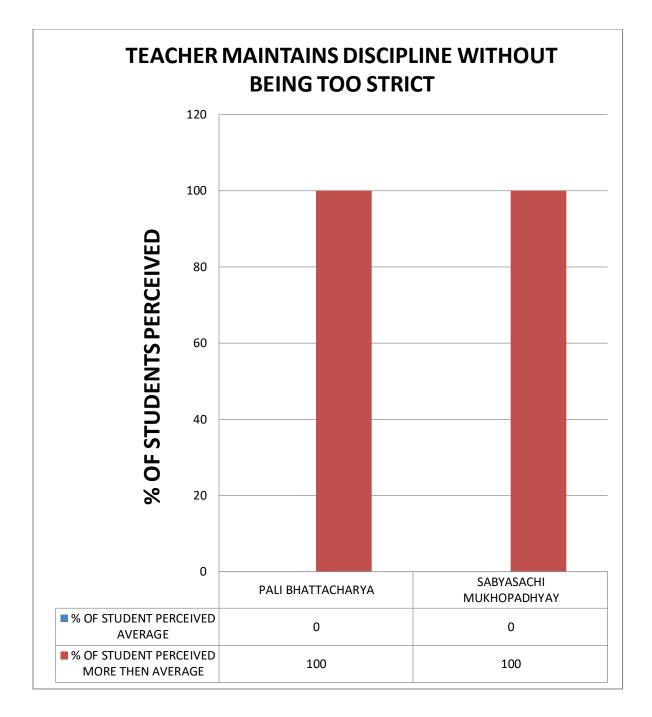


Diagram: 17 Shows students' perception on teacher maintains discipline without being too strict.

Significance: 100% students of the dept perceive that their teachers maintain always discipline without being too strict.

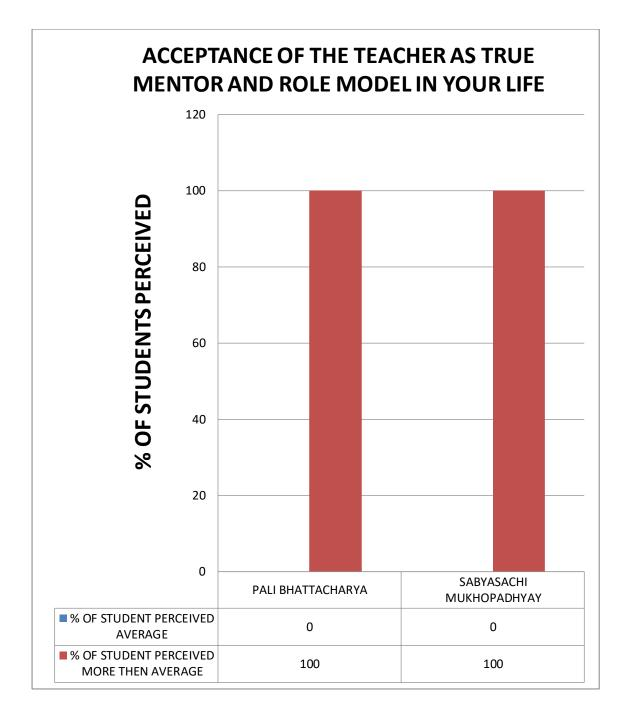


Diagram 18: Shows students' perception about Acceptance of the teacher as true mentor and role model in your life

Significance: 100% students of the dept perceive that they trust their teacher true mentor and role model in their life. 100% students' consider their teacher Sabyasachi Mukhopadhyay and Pali Bhattacharyaas their role model.

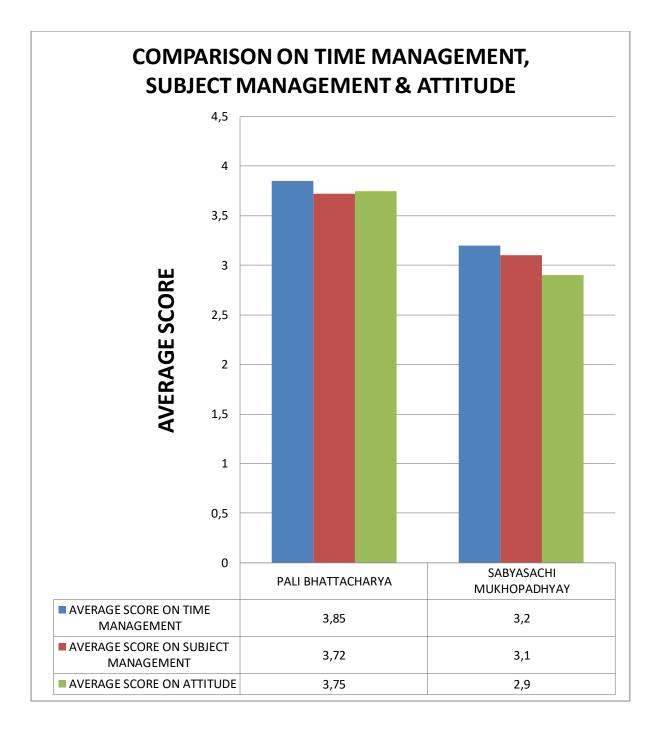


Diagram 19: Shows the comparison of time management, subject management & attitude of teachers.

Significance: Pali Bhattacharya has the best time management skills, subject management skill & attitude.

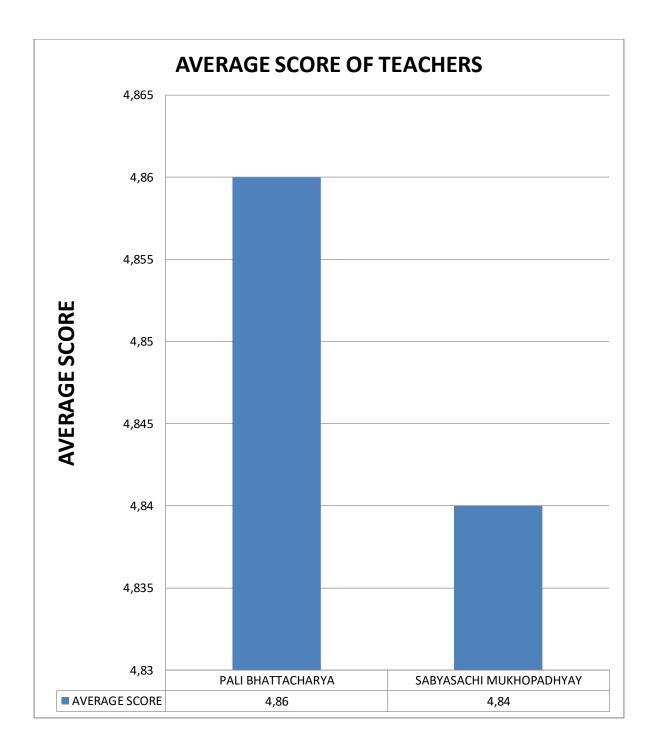
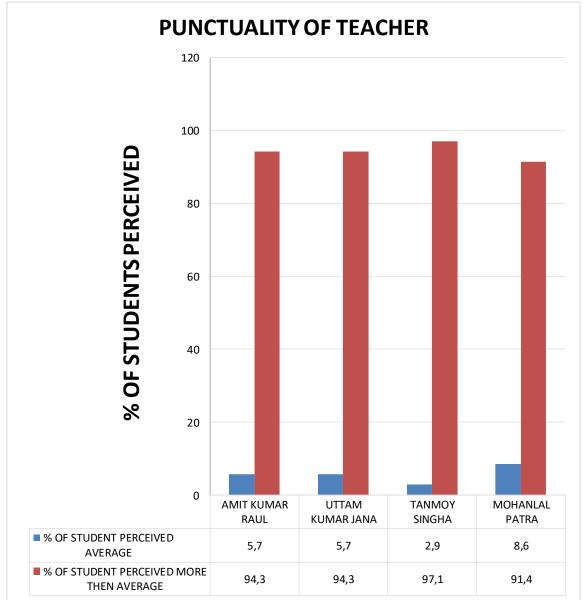


Diagram 20: Shows overall average scores of teachers of Economics.

Significance: Pali Bhattacharya is the best teacher of Economics dept.

DEPT OF ENGLISH

DEPT OF ENGLISH



FEEDBACK ANALYSIS OF TEACHER BY STUDENT'S PERCEPTION

Diagram-1: Shows degree of punctuality of teachers by students' perception

Significance: Majority of regular students (more than equal 92%) of the dept perceive that all teachers of the English dept are very punctual. Punctuality of Tanmoy Singha is appreciating. 97.1% regular students of the dept perceive that he is having more than average level punctuality.

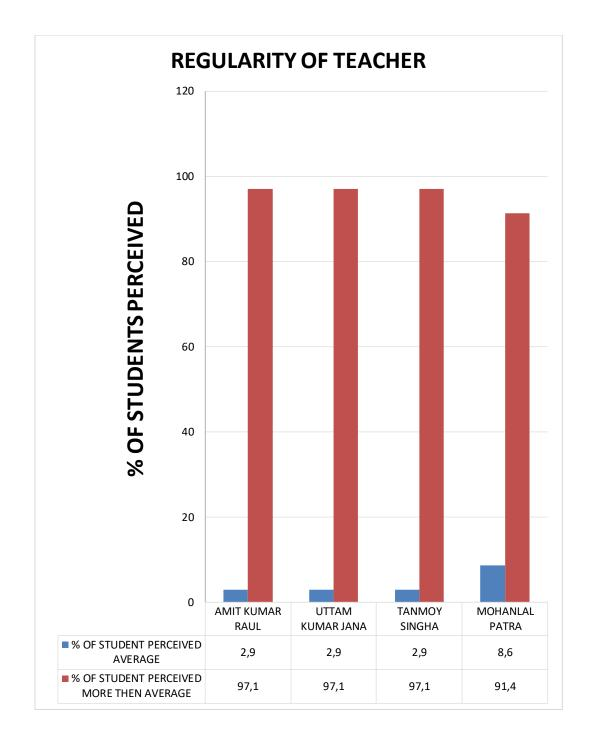


Diagram-2: Shows degree of regularity of teachers by students' perception.

Significance: Majority of students (more than equal 91.4%) of the dept perceive that all teachers of the English dept are perfectly regular. Regularly they take their classes. Regularity of Amit Kumar Raul, Uttam Kumar Jana and Tanmoy Singha are highly appreciating. 100% regular students of the dept having 60% attendance perceive that he is having regularity more than average level.

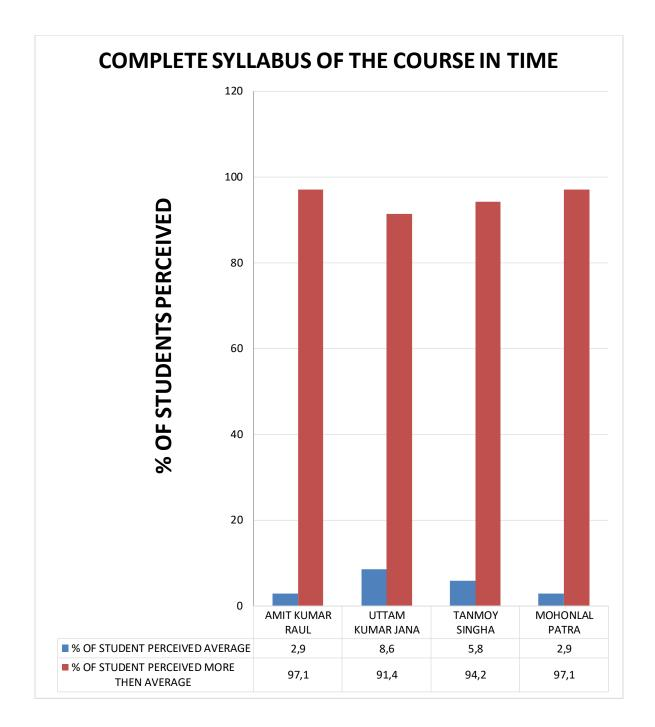


Diagram-3: shows students' perception on completion of course of teachers.

Significance: Majority of regular students (more than equal 91.4 %) of the dept perceive that all teachers of the English dept complete syllabus in time.100% regular students of the dept perceive that Amit Kumar Roul and Mohanlal Patra completes syllabus in time. Perception level of students about him is more than average level.

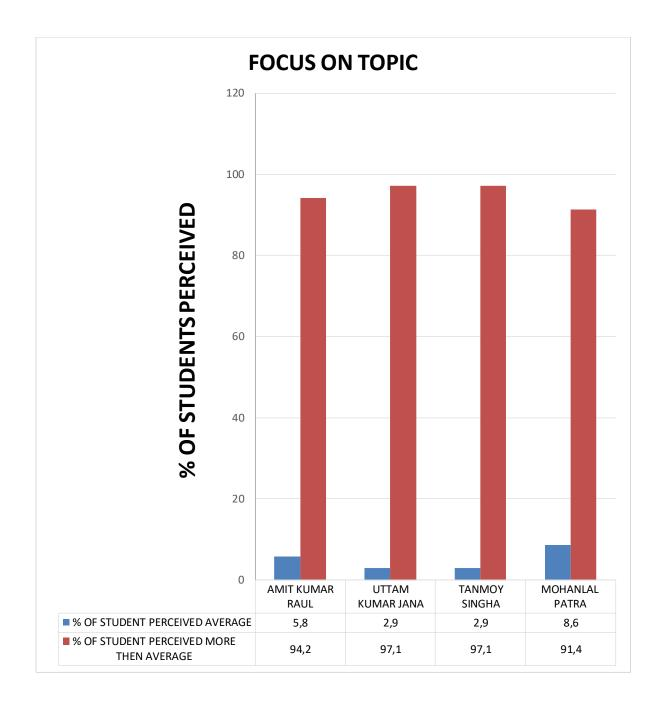


Diagram-4: shows students' perception on focus on Topic while teaching.

Significance: Majority of students (more than equal 91.4%) of the dept perceive that all teachers are well-focused on syllabus during classroom instruction. Uttam Kumar Jana and Tanmoy Singha are perfectly focused on topic during classroom instruction. Students of the dept favor them for it.

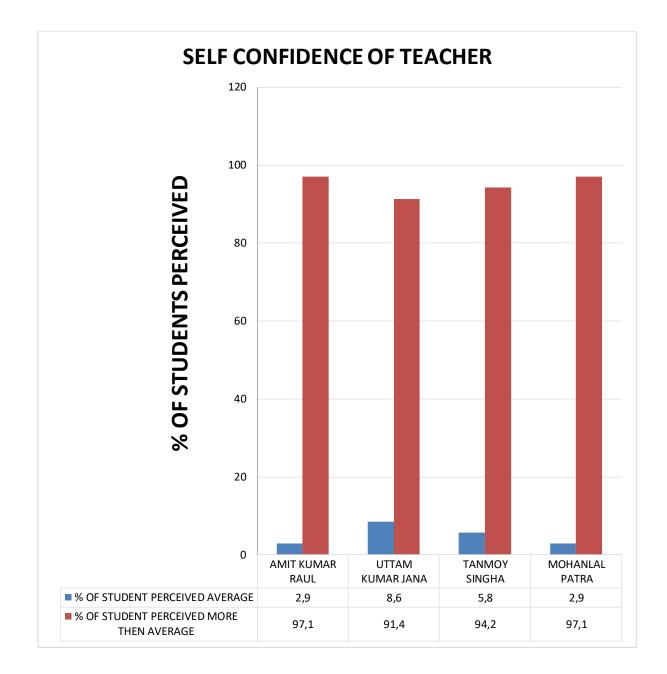


Diagram-5: shows students' perception on self-confidence of teacher while teaching.

Significance: Majority of students (more than equal 91.4%) of the dept perceive that all teachers teach with good self-confidence during classroom interaction. Confidence level of Amit Kumar Raul and Mohanlal Patra are highly appreciating.

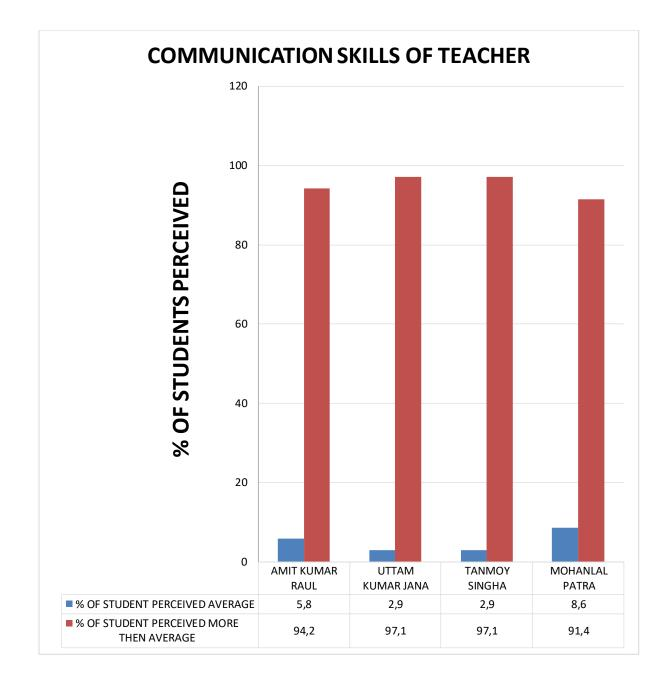


Diagram-6: showing students' perception on communication skill of teacher during teaching-learning situation.

Significance: Majority of students (more than 90%) of the dept perceive that all teachers are well-versed in the class. Uttam Kumar Jana and Tanmoy Singha deserve praise for his excellent communication skill. Students of the dept are satisfied with him being well versed.

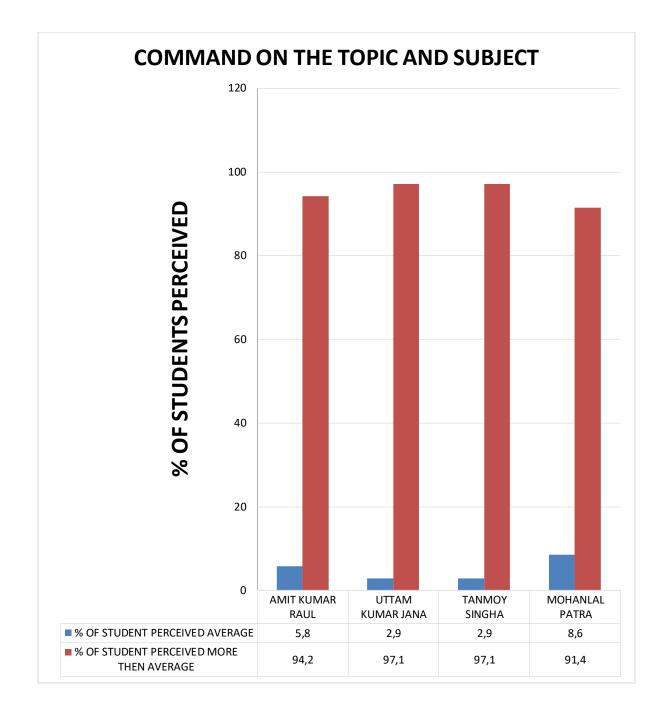


Diagram-7: showing students' perception on command on the topic and subject

Significance: Majority of students (more than equal 91.4%) of the dept perceive that all teachers are having good command on the topic and the subject. Uttam Kumar Jana Tanmoy Singha deserves praise for it. Students of the dept are highly satisfied for it.

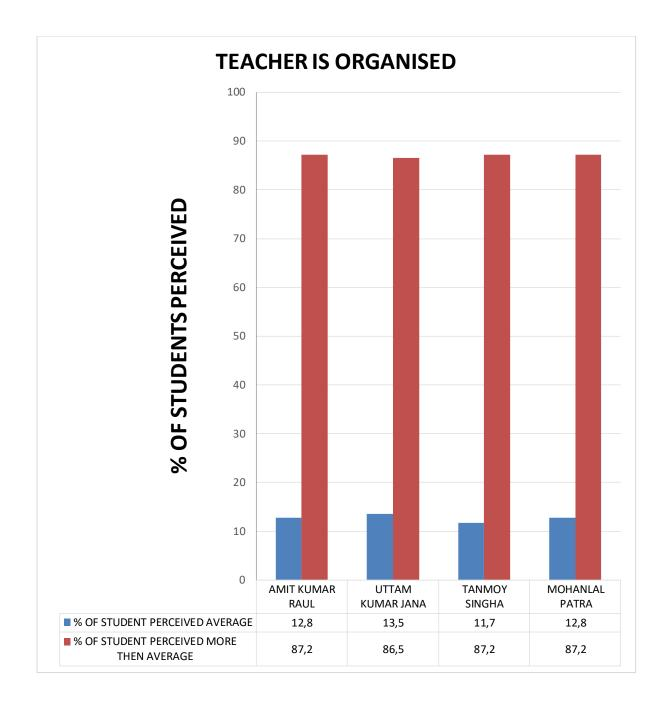


Diagram-8: showing students' perception on organized teacher.

Significance: Majority of students (more than equal 86.5%) of the dept perceive that all teachers are well-organized. Organizing skills of Amit Kumar Roul, Tanmoy Singha, Mohanlal Patra is highly appreciating.

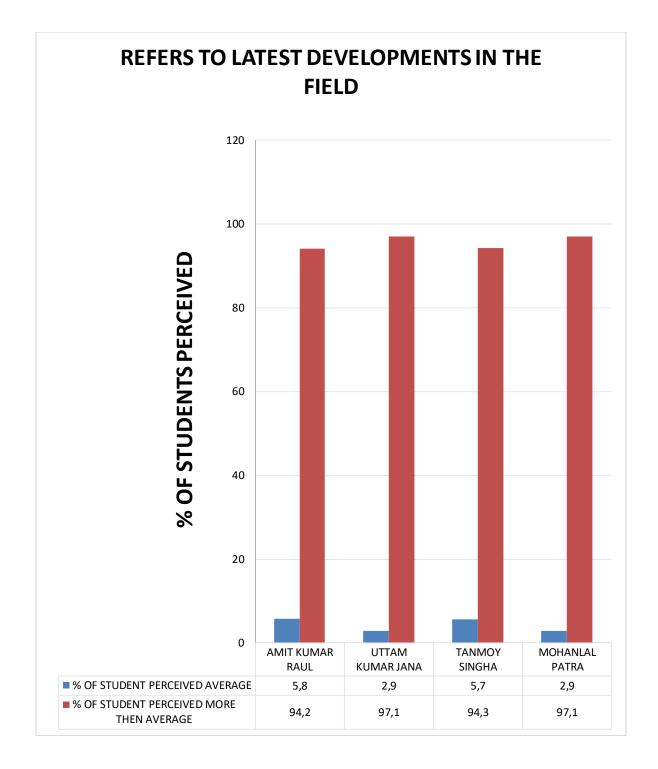


Diagram-9: shows students' perception on refer to developments in the field.

Significance: Majority of students (more than equal 94.2%) of the dept perceive that all teachers always refer to latest developments in the field. Regular students prefer Uttam Kumar Jena and Mohanlal Patra for it.

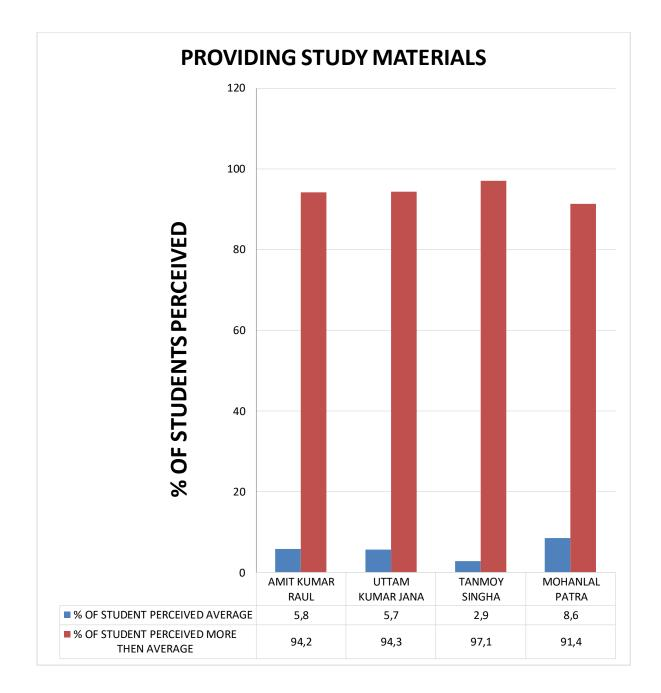


Diagram-10: shows students' perception on providing/referring to reading material/study material.

Significance: Majority of students (more than equal 91.4%) of the dept perceive that all teachers always provide or refer to reading material or study material. Regular students of the dept are highly satisfied to Tanmoy Singha for his gravely concerned to provide study material to students to facilitate learning.

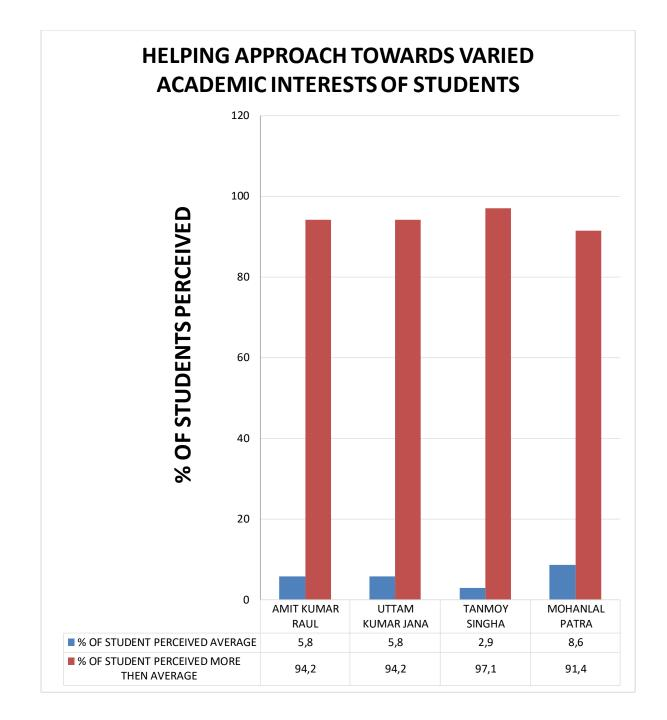


Diagram-11: showing students' perception on helping approach towards varied academic interests of students.

Significance: Majority of students (more than equal 91.4%) of the dept perceive that all teachers have helping approach towards varied academic interests of students. Tanmoy Singha deserves praise for it. 97.1% students of the dept are highly satisfied for that very quality.

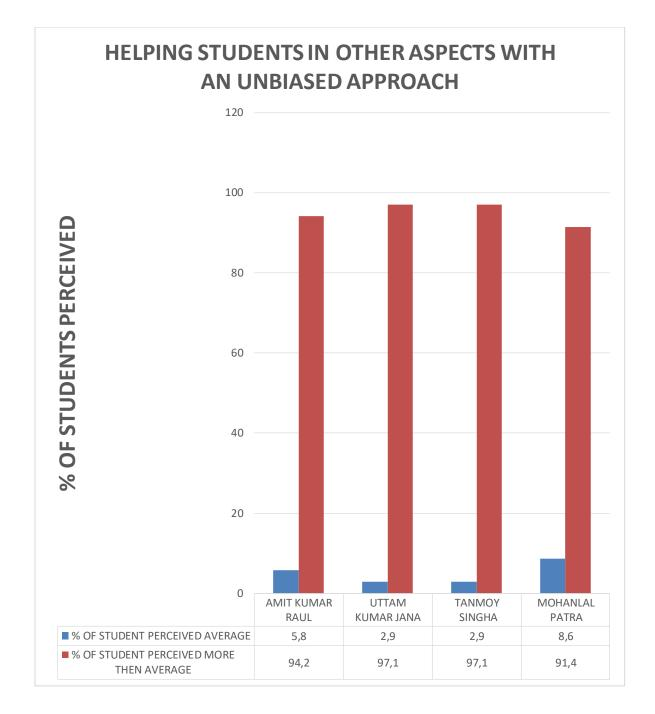


Diagram-12: showing students' perception on helping students in other aspects with an unbiased approach

Significance: Majority of students (more than equal to 91.4%) of the dept perceive that all teachers always helping students in other aspects with an unbiased approach. Uttam Kumar Jana and Tanmoy Singha deserve praise for it. 97.1% students of the dept are highly satisfied for their impartial helping attitude.

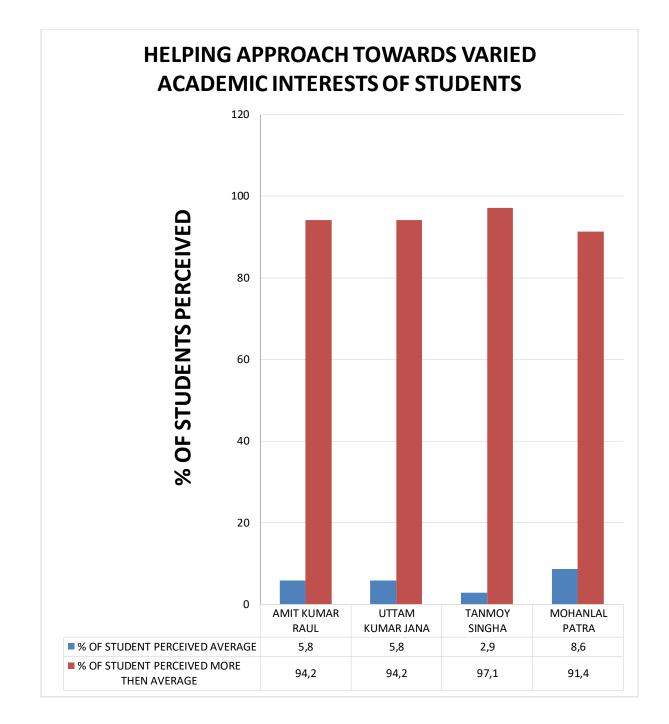


Diagram-13: showing students' perception on helping students facing physical emotional and learning challenges.

Significance: Majority of students (more than equal 91.4%) of the dept perceive that all teachers help students facing physical emotional and learning challenges. Tanmoy Singha deserves praise. 97.1% students of the dept are highly satisfied with him for his helping attitude.

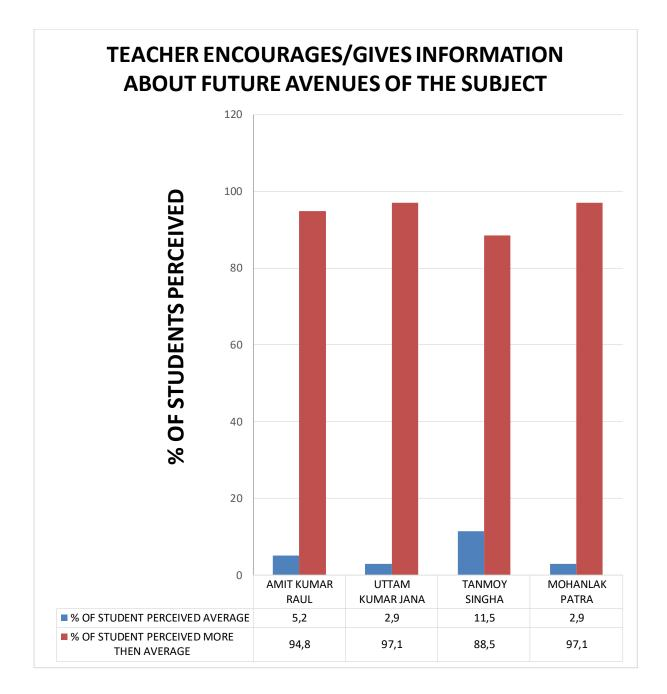


Diagram-14: Shows students' perception on teacher encourages/gives information about future avenues of the subject.

Significance: At least 88.5% regular students of the dept rating their all teachers more than average level for their encouragement and giving information about future avenues of the subject which facilitate to create interests in the subject. 97.1% regular students of the dept are highly satisfied on Uttam Kumar Jana and Mohanlal Patra for their encouragement and giving information about future avenues of the subject.

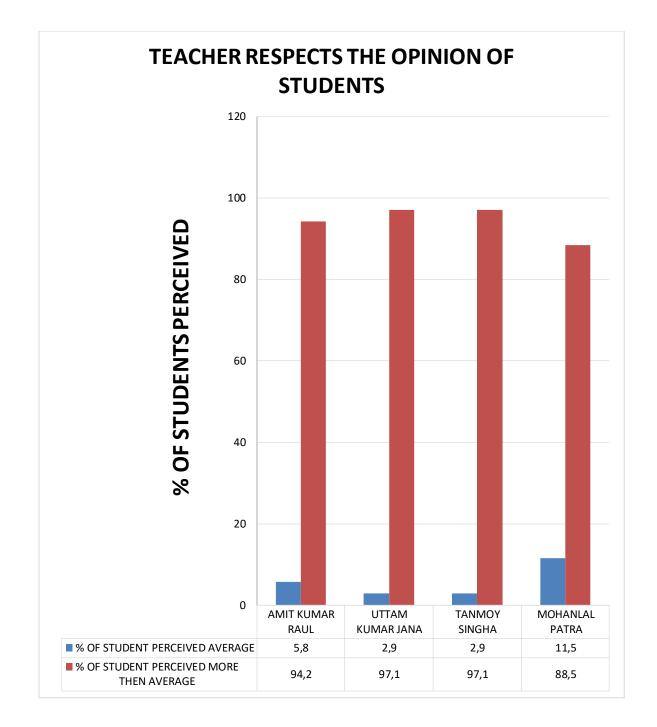


Diagram: 15 Shows students' perception on teacher respects the opinion of student.

Significance: More than equal 88.5% students of the dept perceive that their teachers always respect the opinion of students. 97.1% students of the dept prefer Uttam Kumar Jana and Tanmoy Singha for it.

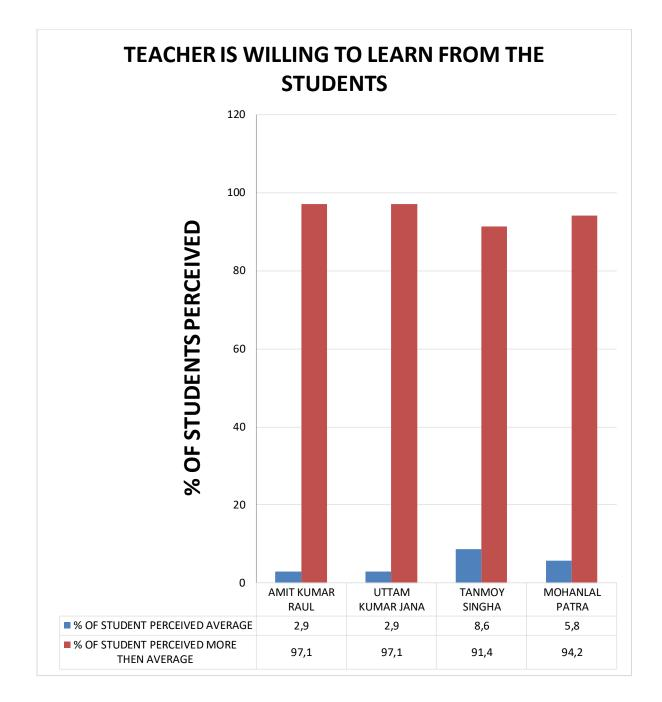


Diagram -16: Shows students' perception on teacher is willing to learn from the students.

Significance: More than equal 91.4% students of the dept perceive that their teachers are always willing to learn from the students. 97.1% students of the dept are highly satisfied to Amit Kumar Raul and Uttam Kumar Jana for their willingness to learn from students.

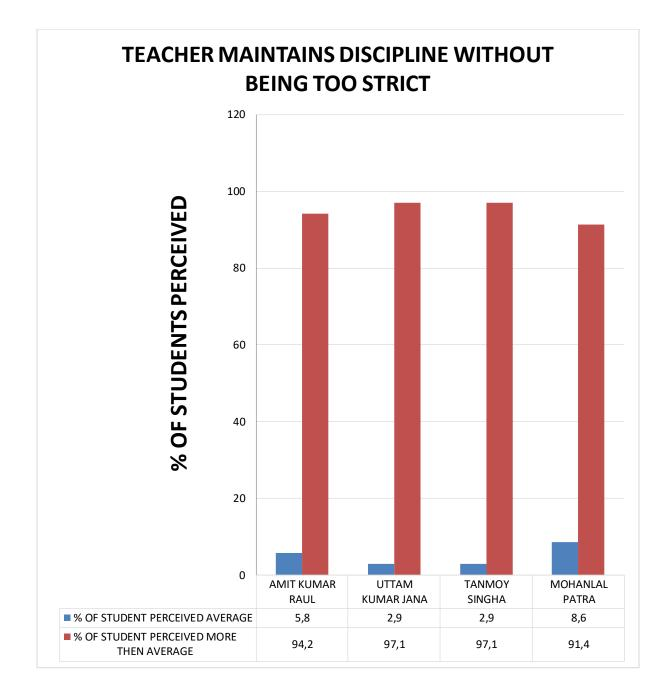


Diagram: 17 Shows students' perception on teacher maintains discipline without being too strict.

Significance: More than equal 91.4% students of the dept perceive that their teachers maintain always discipline without being too strict. Role of Uttam Kumar Jana and Tanmoy Singha are notable for 97.1% students of the dept give him more than average score for maintaining discipline without being too strict.

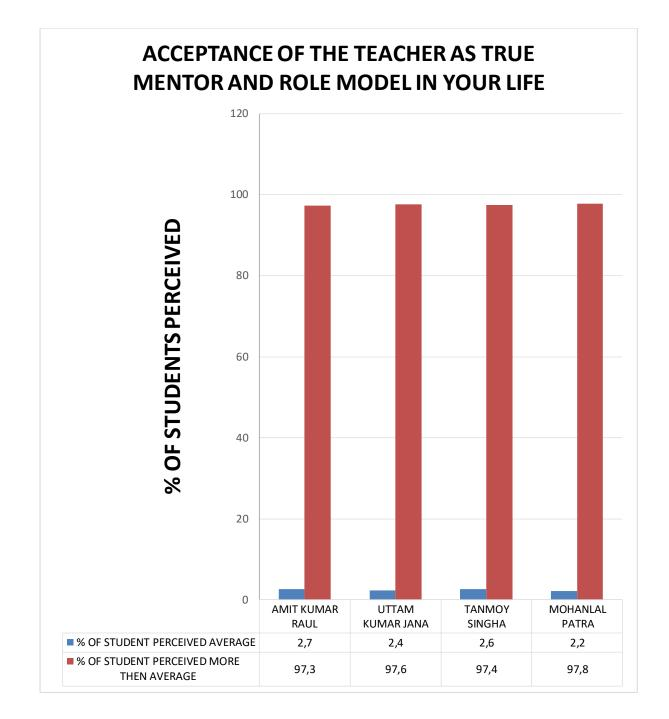


Diagram 18: Shows students' perception about Acceptance of the teacher as true mentor and role model in your life

Significance: More than equal 97.3% students of the dept perceive that they trust their teacher true mentor and role model in their life. 97.8% students' consider their teacher Mohanlal Patra as their role model.

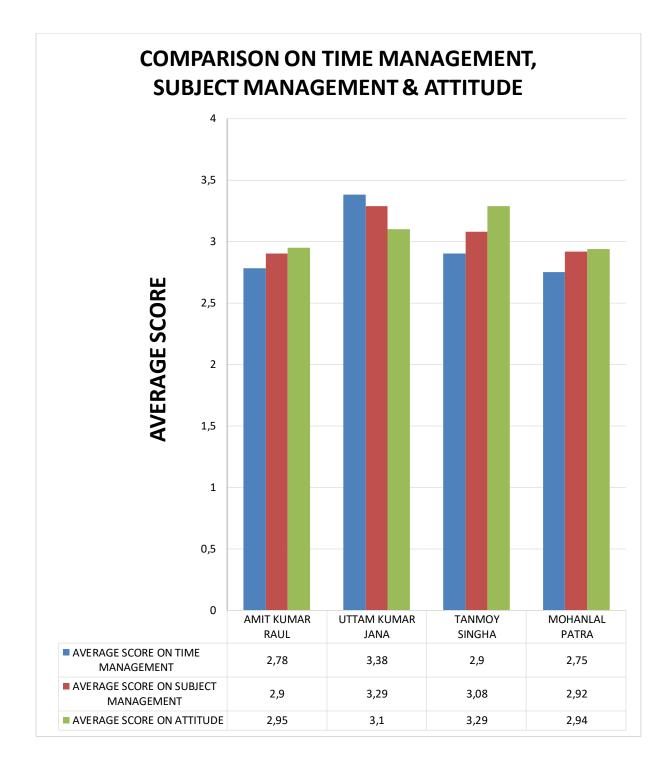


Diagram 19: Shows the comparison of time management, subject management& attitude of teachers.

Significance: Uttam Kumar Jana has the best time management skills, subject management skills. Tanmoy Singha has the best attitude.

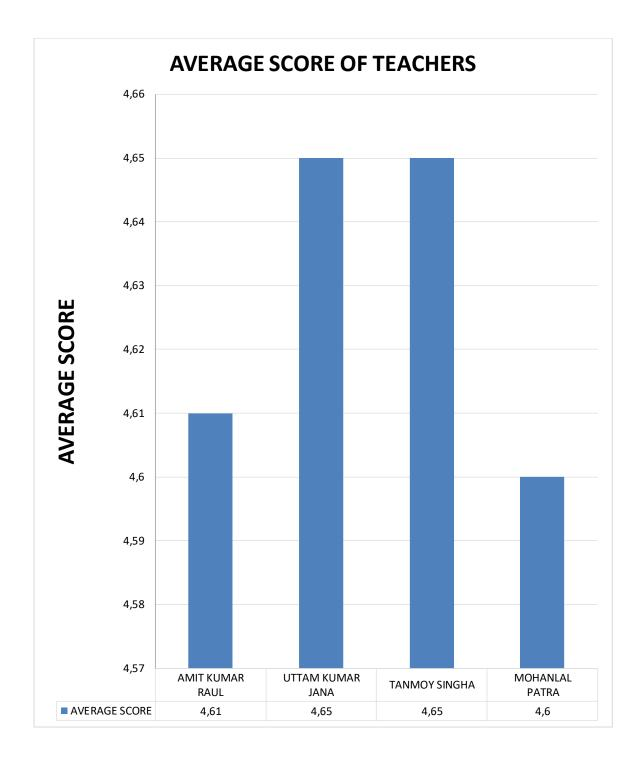


Diagram 20: Shows overall average scores of teachers of English.

Significance: Uttam Kumar Jana and Tanmoy Singha are the best teachers of English dept.

DEPARTMENT OF MARKETING & MANAGEMENT

DEPT OF MARKETING & MANAGEMENTHONS

FEEDBACK ANALYSIS OF TEACHER BY STUDENT'S PERCEPTION

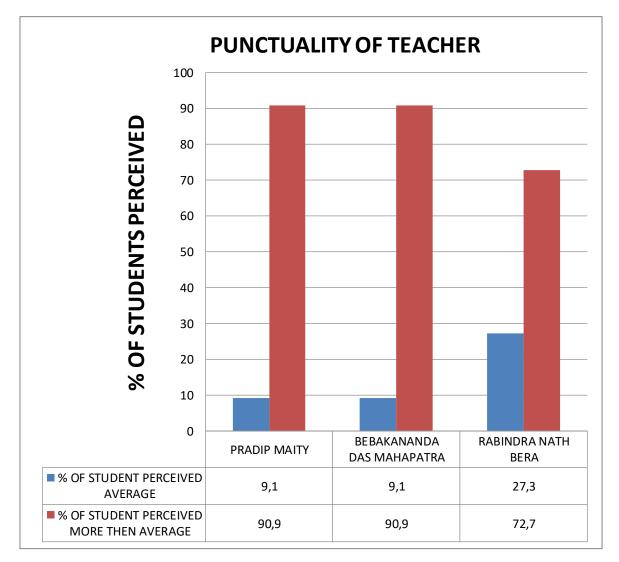


Diagram-1: Shows degree of punctuality of teachers by students' perception

Significance: Majority of regular students (more than equal 72.7%) of the dept perceive that all teachers of this dept are very punctual.

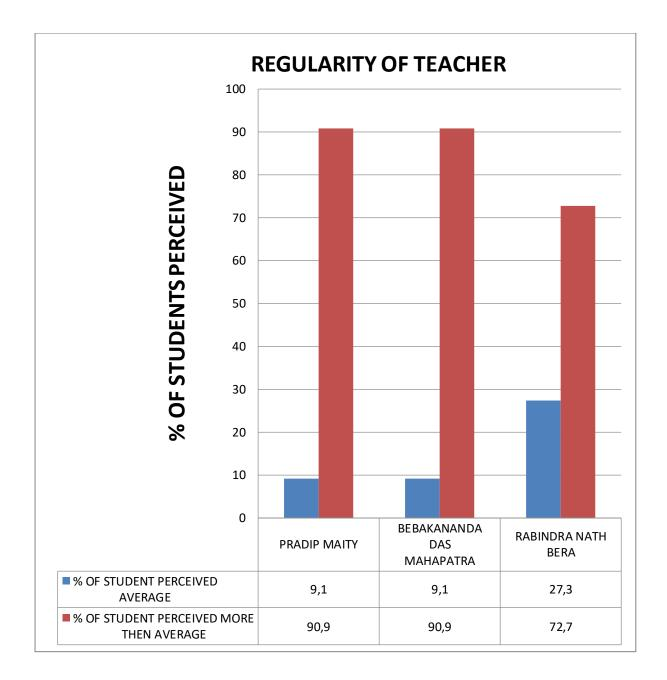


Diagram-2: Shows degree of regularity of teachers by students' perception.

Significance: Majority of students (more than equal 72.7%) of the dept perceive that all teachers of the MMH dept are perfectly regular. Regularly they take their classes. Regularity of Pradip Maity and Bibekananda Das Mahapatra are highly appreciating. 100% regular students of the dept having 60% attendance perceive that they are having regularity more than average level.

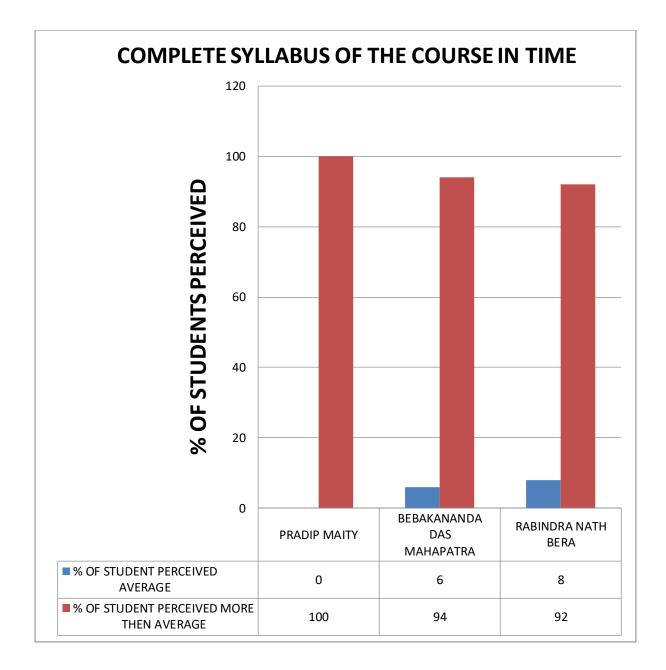


Diagram-3: shows students' perception on completion of course of teachers.

Significance: Majority of regular students (more than equal 92%) of the dept perceive that all teachers of the MMH dept complete syllabus in time.100% regular students of the dept perceive that Pradip Maity completes syllabus in time. Perception level of students about him is more than average level.

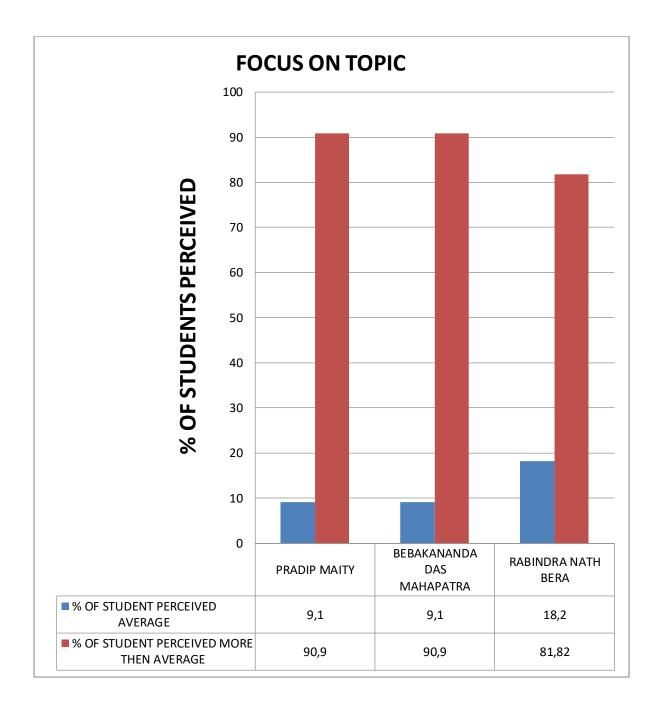


Diagram-4: shows students' perception on focus on Topic while teaching.

Significance: Majority of students (more than equal 81.82%) of the dept perceive that all teachers are well-focused on syllabus during classroom instruction.

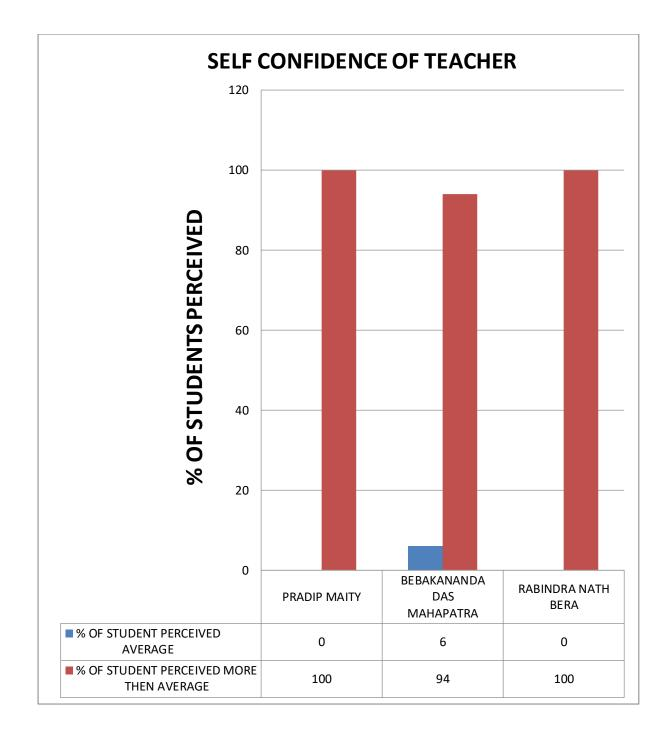


Diagram-5: shows students' perception on self-confidence of teacher while teaching

Significance: Majority of students (more than equal 94%) of the dept perceive that all teachers teach with good self-confidence during classroom interaction. Self-confidence level of Pradip Maity and Rabindra Nath Bera are highly appreciating as 100% students of the dept favor them.

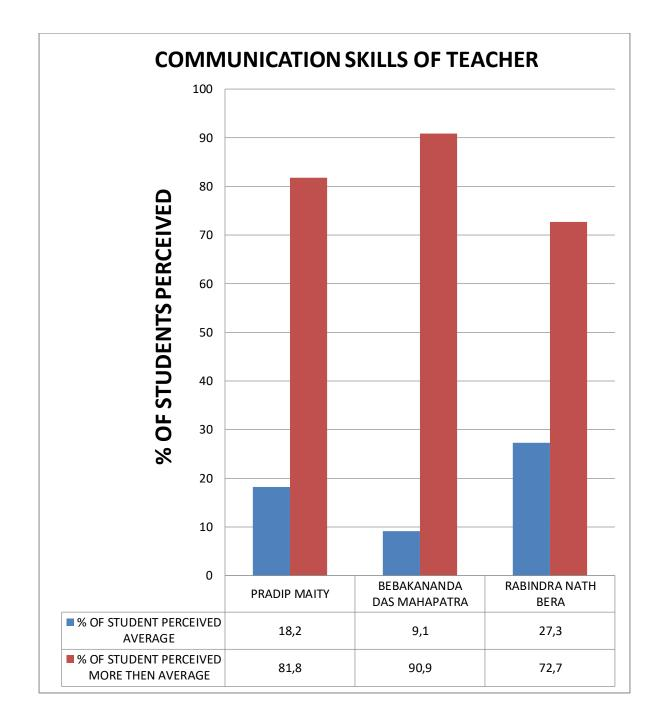


Diagram-6: showing students' perception on communication skill of teacher during teaching-learning situation.

Significance: Majority of students (more than 72.7%) of the dept perceive that all teachers are well-versed in the class. Most of the teachers deserve praise for their excellent communication skill. Students of the dept are satisfied.

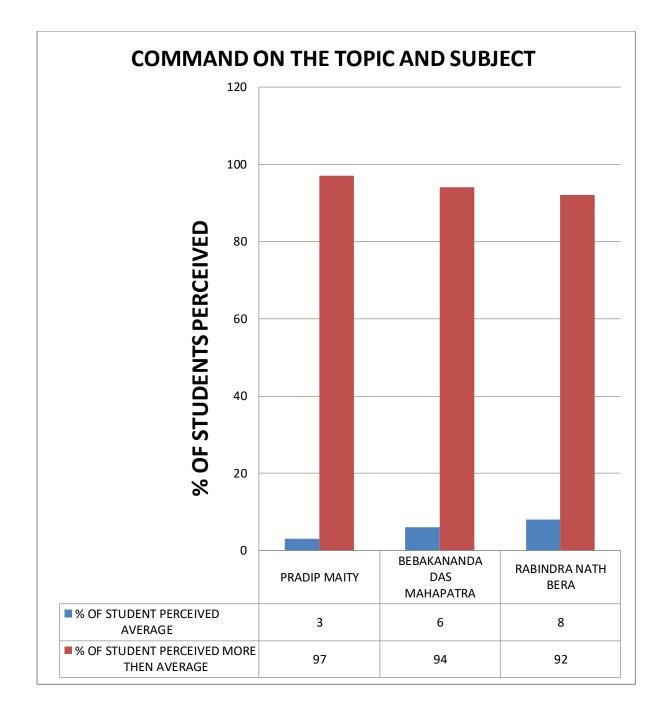


Diagram-7: showing students' perception on command on the topic and subject

Significance: Majority of students (more than equal 92%) of the dept perceive that all teachers are having good command on the topic and the subject.

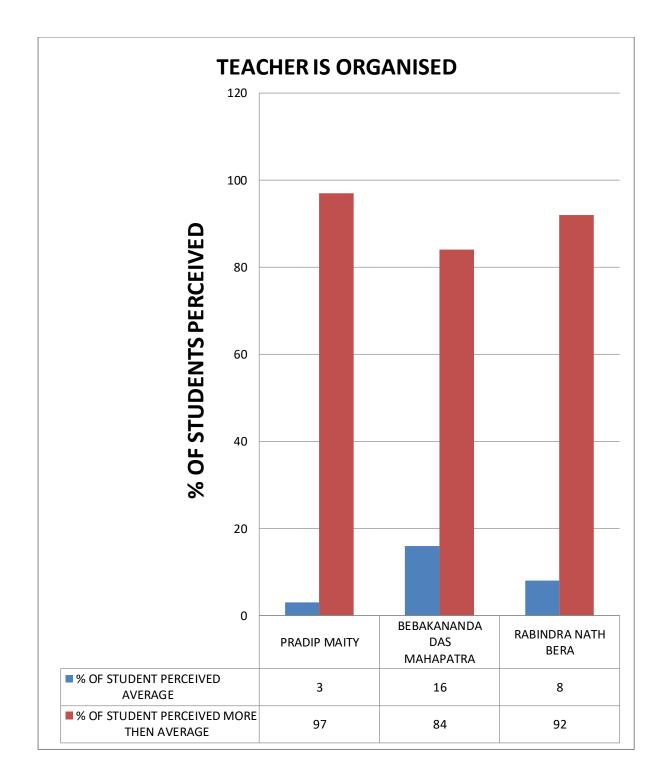


Diagram-8: showing students' perception on organized teacher.

Significance: Majority of students (more than equal 84%) of the dept perceive that all teachers are well-organized.

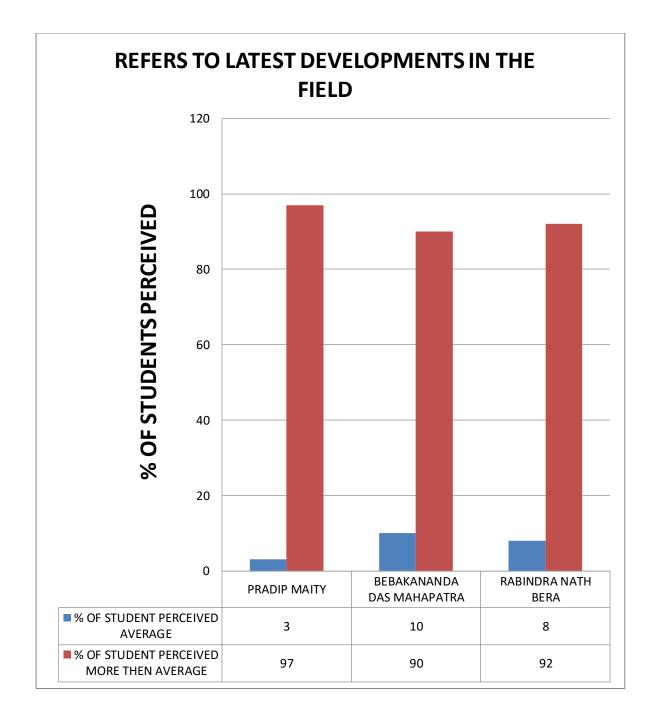


Diagram-9: shows students' perception on refer to latest developments in the field.

Significance: Majority of students (more than equal 90%) of the dept perceive that all teachers always refer to latest developments in the field.

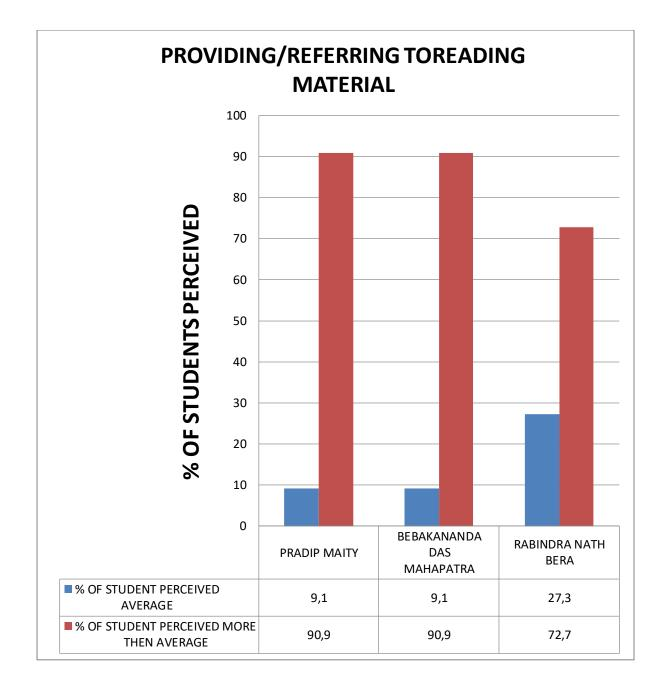


Diagram-10: shows students' perception on providing/referring to reading material/study material.

Significance: Majority of students (more than equal 72.7%) of the dept perceive that all teachers always provide or refer to reading material or study material. 90.9% regular students of the dept are highly satisfied to Pradip Mity and Bebakananda Das Mahapatra for their gravely concerned to provide study material to students to facilitate learning.

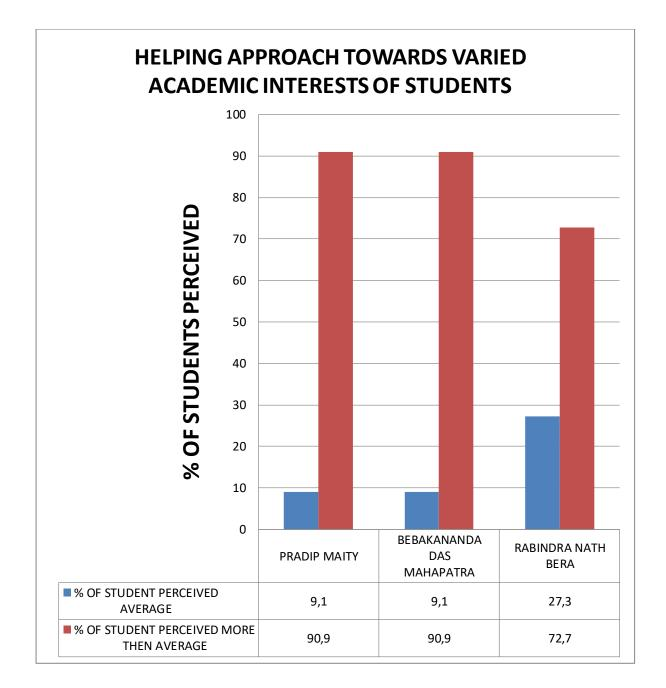


Diagram-11: showing students' perception on helping approach towards varied academic interests of students.

Significance: Majority of students (more than equal 72.7%) of the dept perceive that all teachers have helping approach towards varied academic interests of students. Students of the dept are highly satisfied for that very quality.

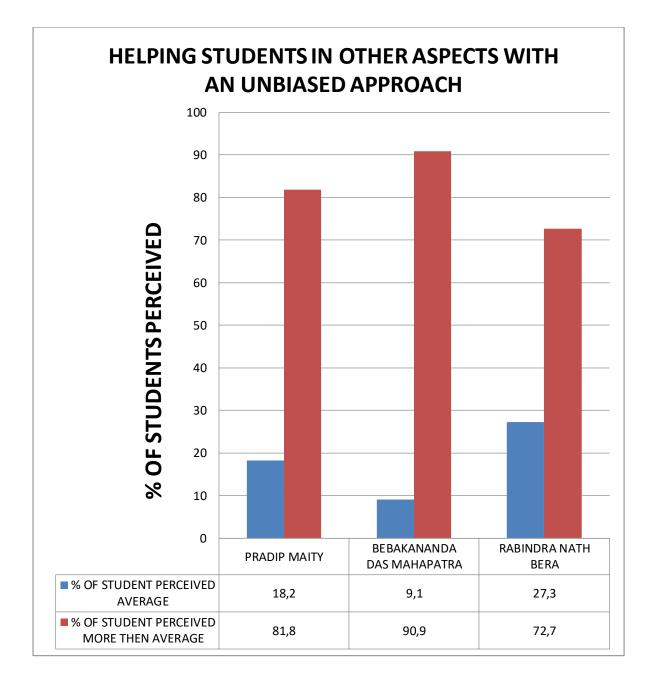


Diagram-12: showing students' perception on helping students in other aspects with an unbiased approach

Significance: Majority of students (more than equal 72.7%) of the dept perceive that all teachers always helping students in other aspects with an unbiased approach. Bibekananda Das Mahapatra deserves praise for it. 90.9% students of the dept are highly satisfied for his impartial helping attitude.

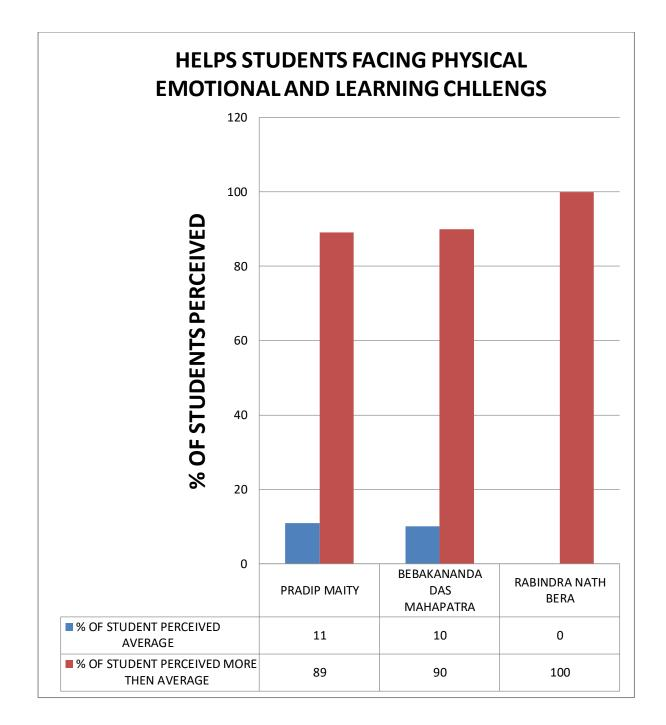


Diagram-13: showing students' perception on helping students facing physical emotional and learning challenges.

Significance: Majority of students (more than equal 89%) of the dept perceive that all teachers help students facing physical emotional and learning challenges. Helping attitude of Rabindranath Bera is highly appreciating.

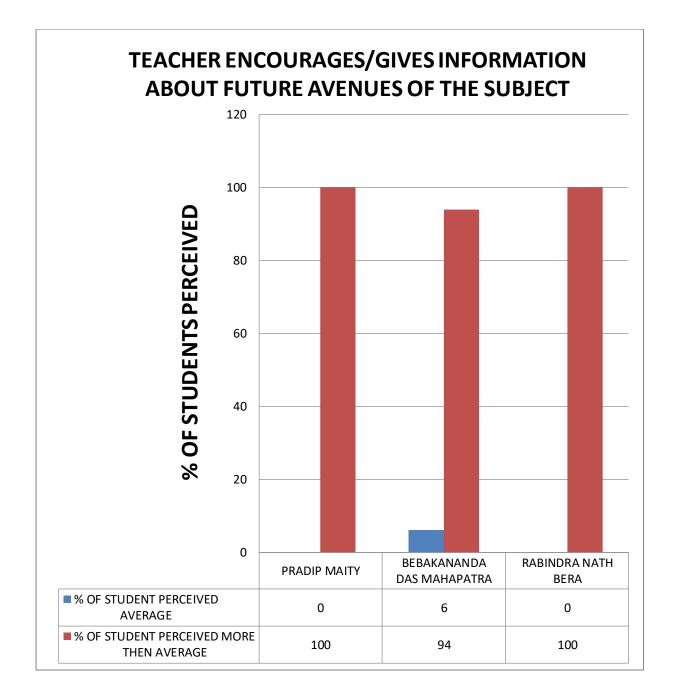


Diagram-14: Shows students' perception on teacher encourages/gives information about future avenues of the subject.

Significance: At least 94% regular students of the dept rating their all teachers more than average level for their encouragement and giving information about future avenues of the subject which facilitate to create interests in the subject. 100% regular students of the dept are highly satisfied on Pradip Maity and Rabindra Nath Bera for their encouragement and giving information about future avenues of the subject.

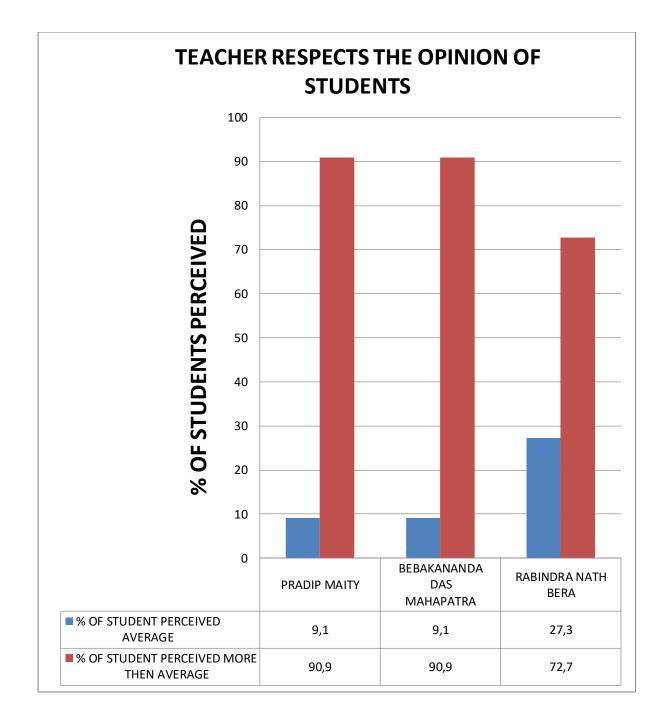


Diagram: 15 Shows students' perception on teacher respects the opinion of student.

Significance: More than equal 72.7% students of the dept perceive that their teachers always respect the opinion of students. Role of Pradip Maity and Bebakananda Das Mahapatra are highly appreciating.

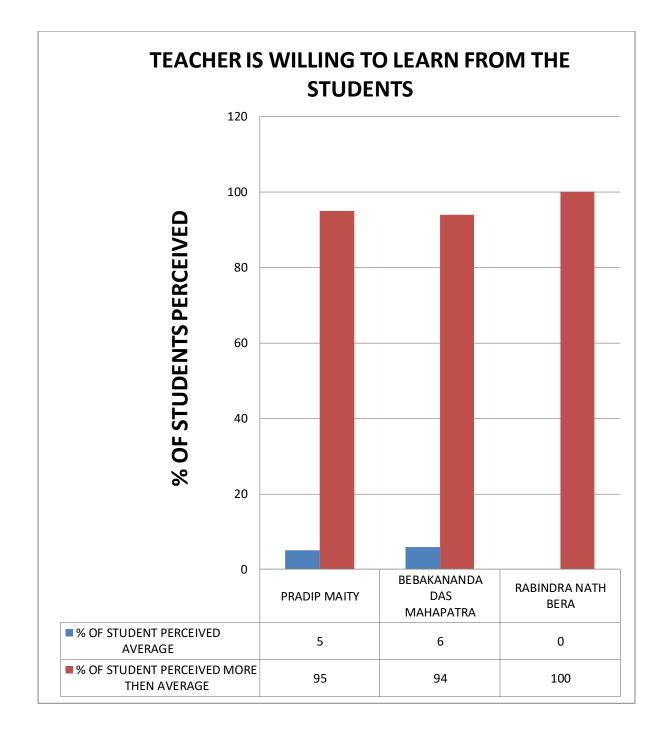


Diagram -16: Shows students' perception on teacher is willing to learn from the students.

Significance: More than equal 94% students of the dept perceive that their teachers are always willing to learn from the students. 100% students of the dept are highly satisfied to Rabindranath Bera for his willingness to learn from students.

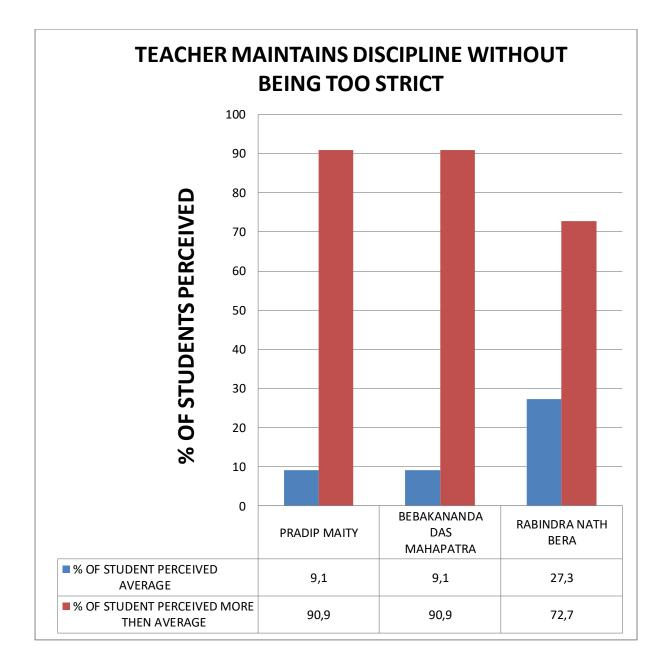


Diagram: 17 Shows students' perception on teacher maintains discipline without being too strict.

Significance: More than equal 72.7% students of the dept perceive that their teachers maintain always discipline without being too strict. Role of Bibekananda Das Mahapatra and Pradip Maity are highly appreciating for 90.9% students of the dept give them more than average score for maintaining discipline without being too strict.

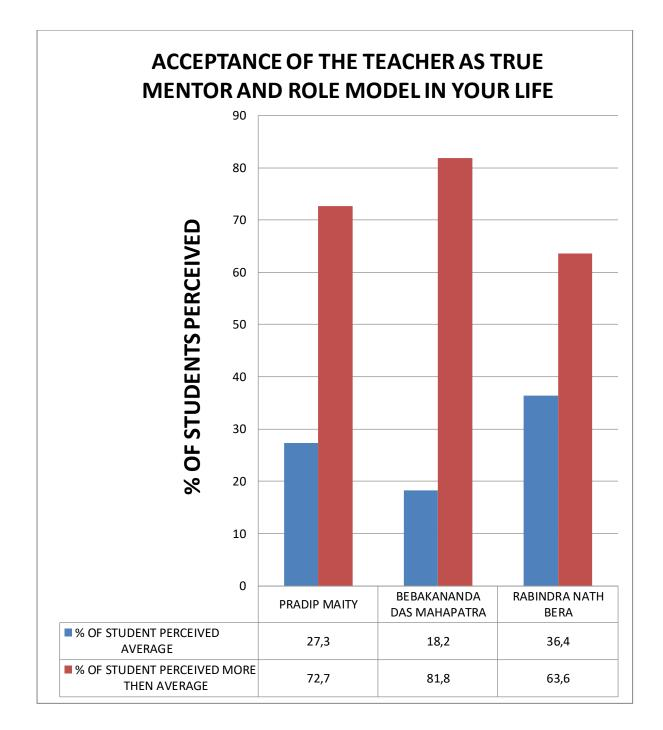


Diagram 18: Shows students' perception about Acceptance of the teacher as true mentor and role model in your life

Significance: More than equal 63.6% students of the dept perceive that they trust their teacher true mentor and role model in their life. 81.8% students consider their teacher Bebakananda Das Mahapatra as their role model.

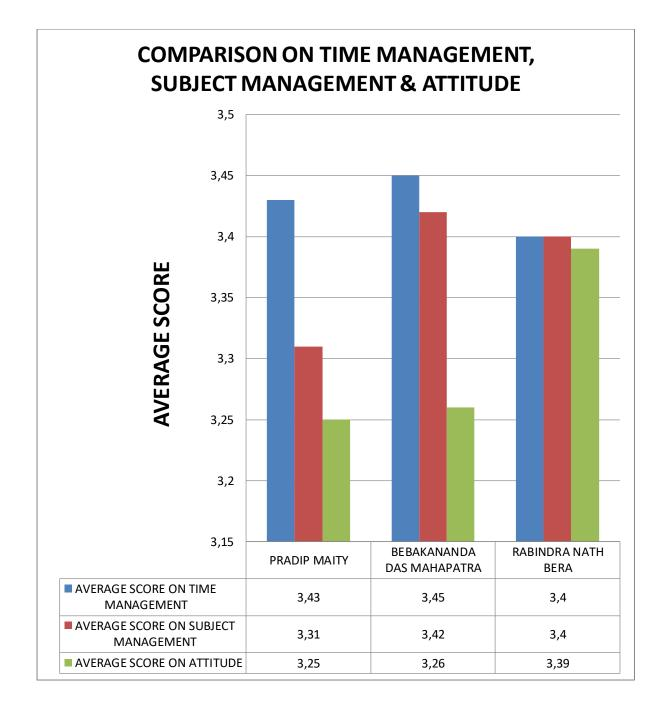


Diagram 19: Shows the comparison of time management, subject management & attitude of teachers.

Significance: Bebakananada Das Mahapatra has the best time management skills; whereas Rabindra Nath Bera has the best attitude.

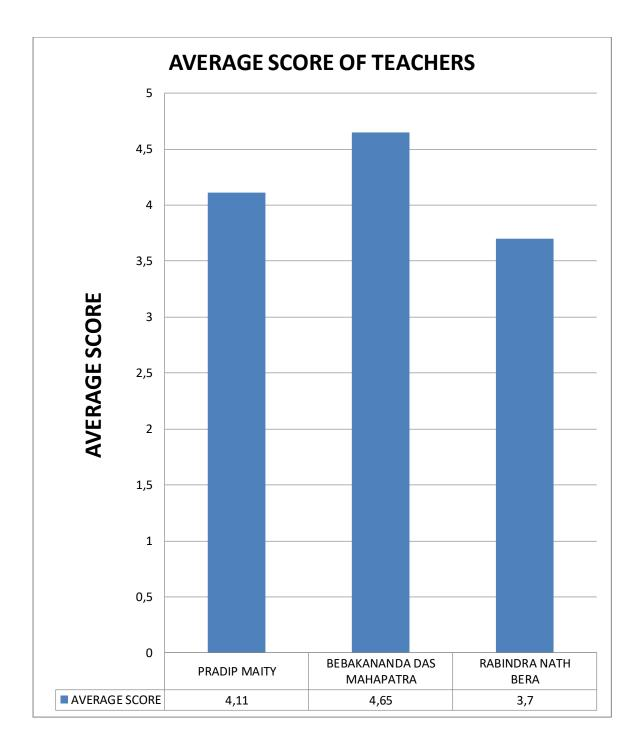


Diagram 20: Shows overall average scores of teachers of MMH.

Significance: Bebakananada Das Mahapatra is the best teacher of MMH dept.

DEPARTMENT OF HISTORY

DEPT OF HISTORY PASS

FEEDBACK ANALYSIS OF TEACHER BY STUDENT'SPERCEPTION

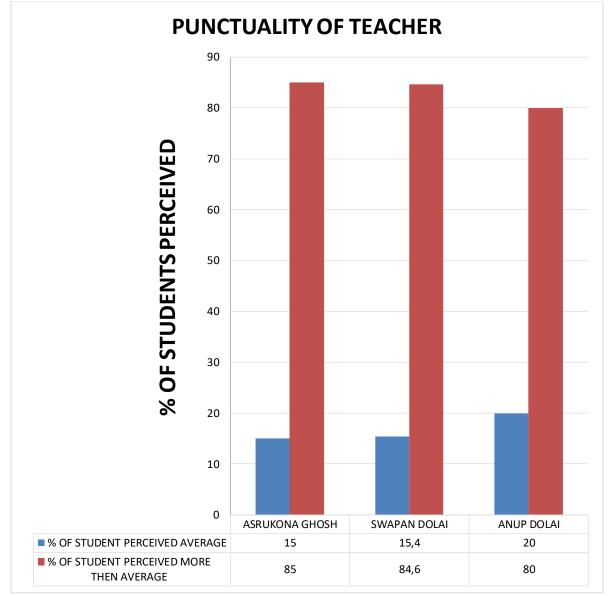


Diagram-1: Shows degree of punctuality of teacher by students' perception

Significance: Majority of regular students (80%) of the dept perceive that teachers are having more than average level punctuality.

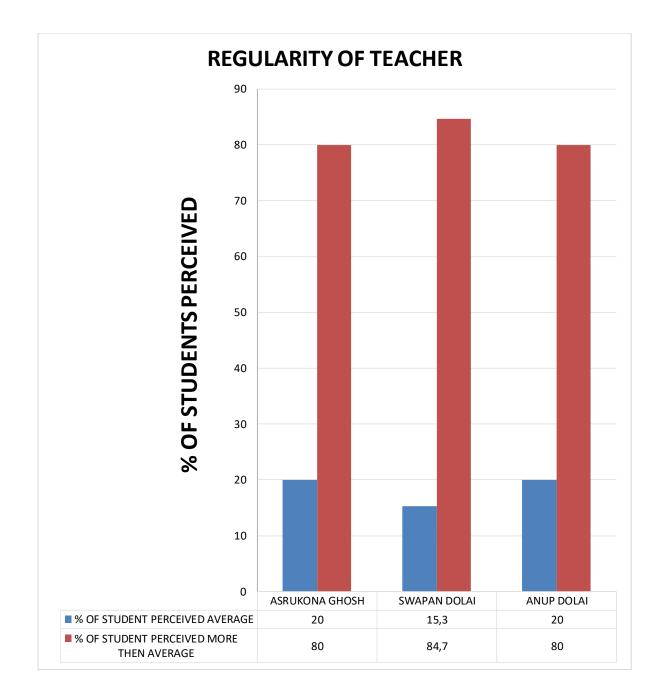


Diagram-2: Shows degree of regularity of teacher by students' perception.

Significance: Majority of students (more than equal 80%) of the dept perceive that all teachers of this dept are perfectly regular. Regularity of Swapan Dolai is highly appreciating.

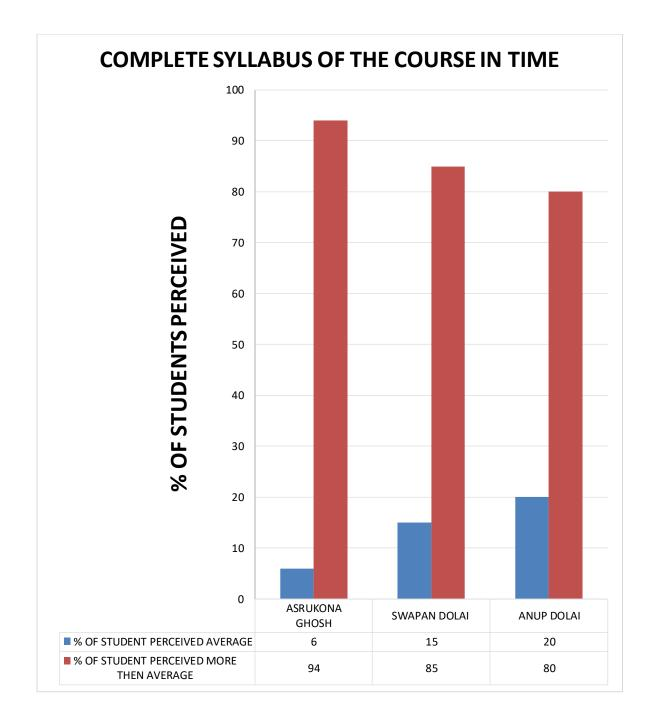


Diagram-3: shows students' perception on completion of course of teacher.

Significance: Majority of regular students (80%) of the dept perceive that all teachers of the History dept complete syllabus in time. 94% regular students of the dept perceive that Ashrukana Ghosh completes syllabus in time. Perception level of students about her is more than average level.

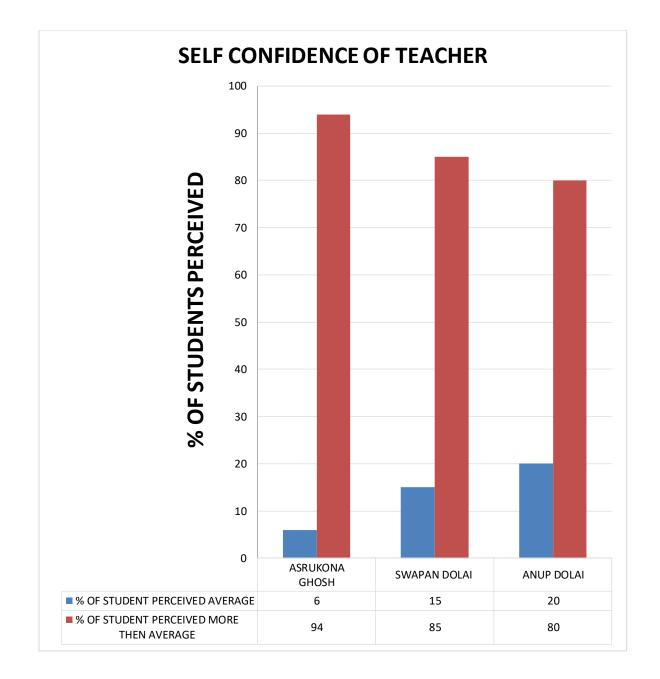


Diagram-5: shows students' perception on self-confidence of teacher while teaching

Significance: Majority of students (more than equal 80%) of the dept perceive that all teachers teach with good self-confidence during classroom interaction. Self-confidence level of Ashrukana Ghosh is highly appreciating as 94% students of the dept favor her.

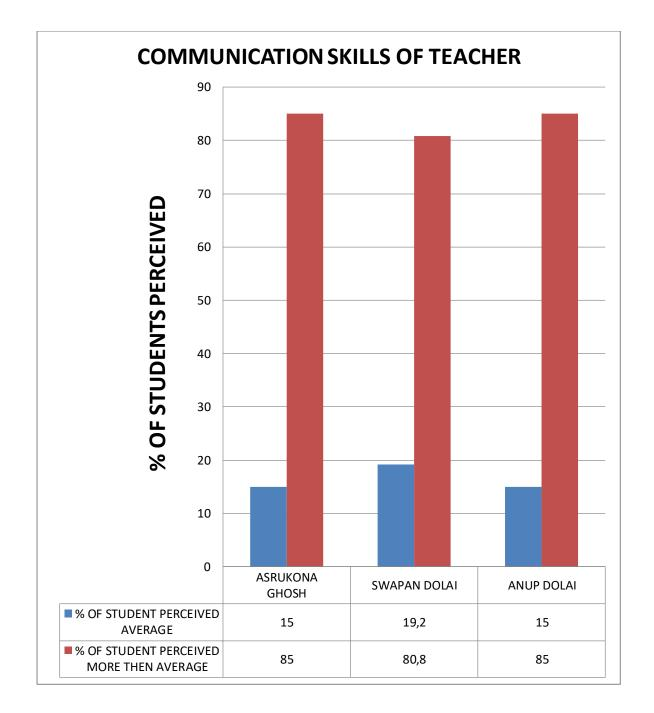


Diagram-6: showing students' perception on communication skill of teacher during teaching-learning situation.

Significance: Majority of students (more than 80.8%) of the dept perceive that all teachers are well-versed in the class. 88% students of the dept perceive that Ashrukana Ghosh is well-versed in the class.

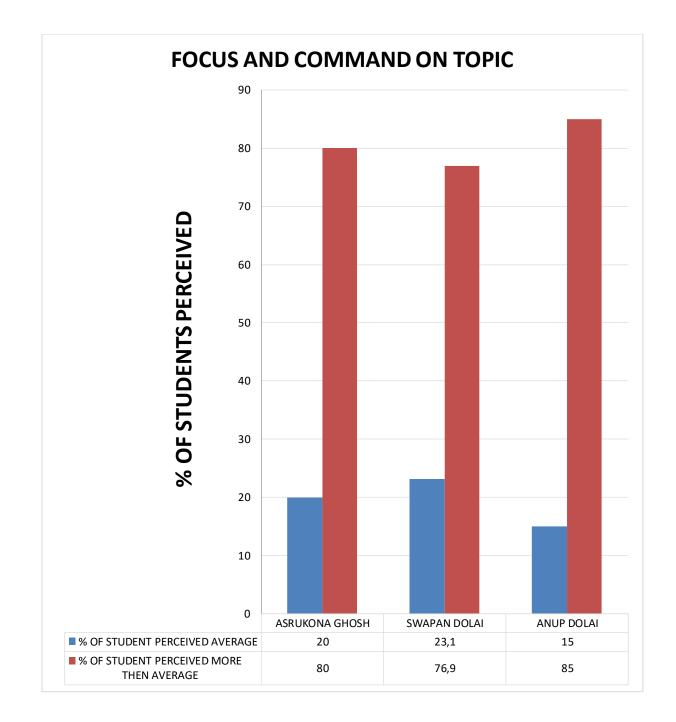


Diagram-7: showing students' perception on command on the topic and subject

Significance: Majority of students (more than equal 76.9%) of the dept perceive that all teachers are having good command and focus on the topic and the subject.

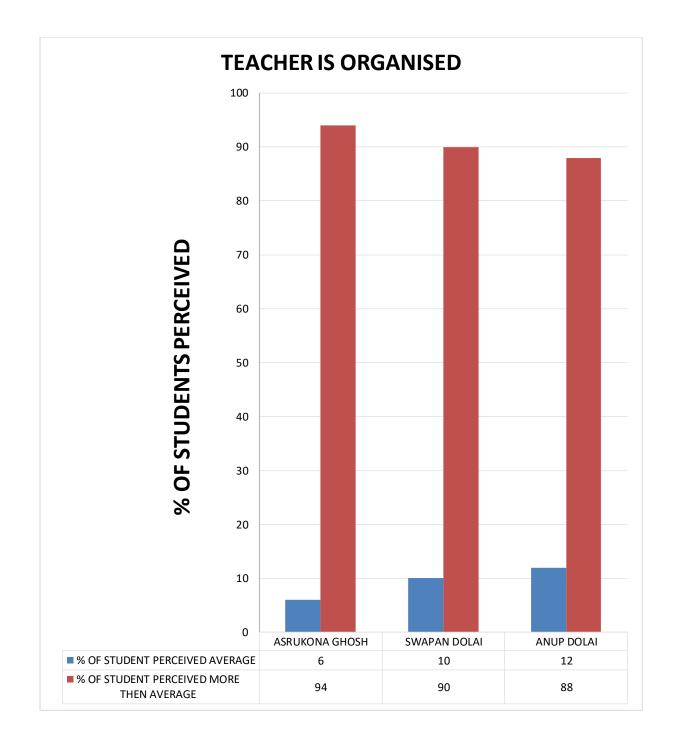


Diagram-8: showing students' perception on organized teacher.

Significance: Majority of students (88%) of the dept perceive that all teachers are wellorganized.

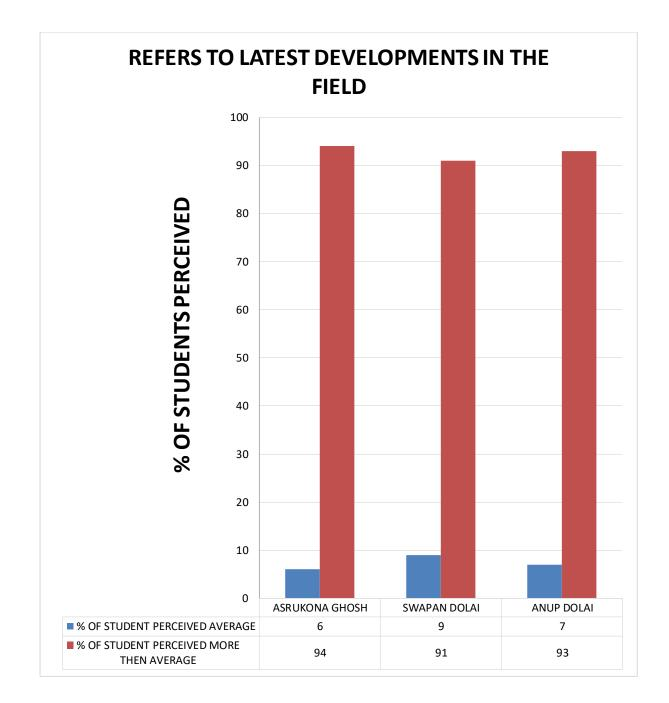


Diagram-9: shows students' perception on refer to latest developments in the field.

Significance: Majority of students (91%) of the dept perceive that all teachers always refer to latest developments in the field.

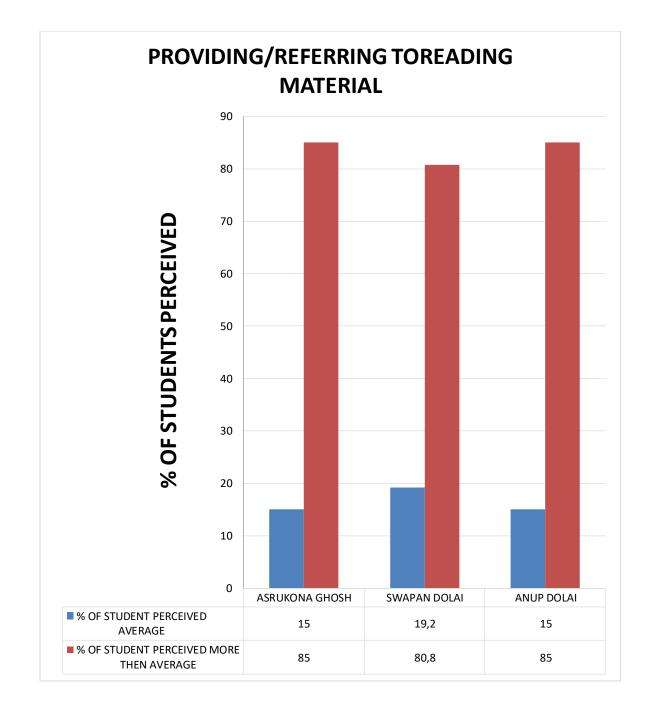


Diagram-10: shows students' perception on providing/referring to reading material/study material.

Significance: Majority of students (more than equal 80.0%) of the dept perceive that all teachers always provide or refer to reading material or study material. 85% regular students of the dept are highly satisfied to Asrukona Ghosh and Anup Dolai for their gravely concerned to provide study material to students to facilitate learning.

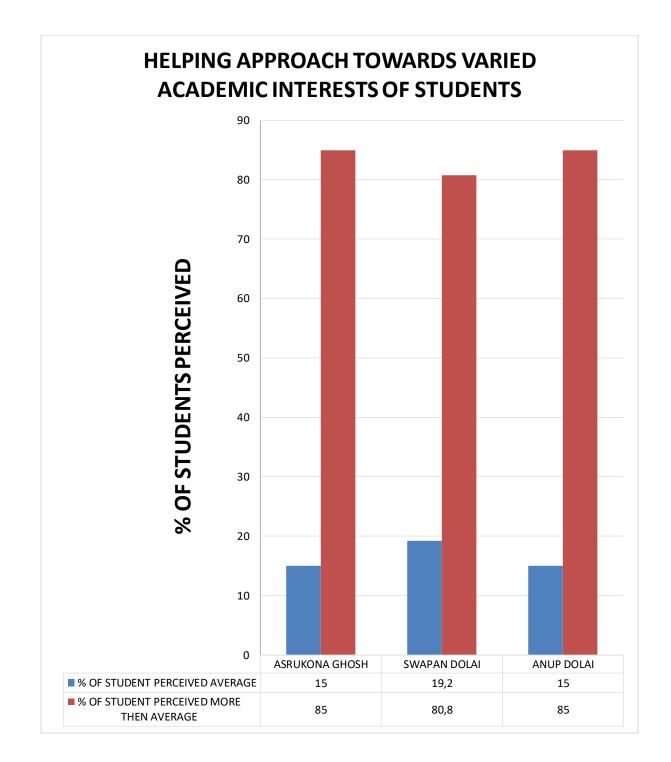


Diagram-11: showing students' perception on helping approach towards varied academic interests of students.

Significance: Majority of students (80.8%) of the dept perceive that their teachers have helping approach towards varied academic interests of students. Students of the dept are highly satisfied for that very quality.

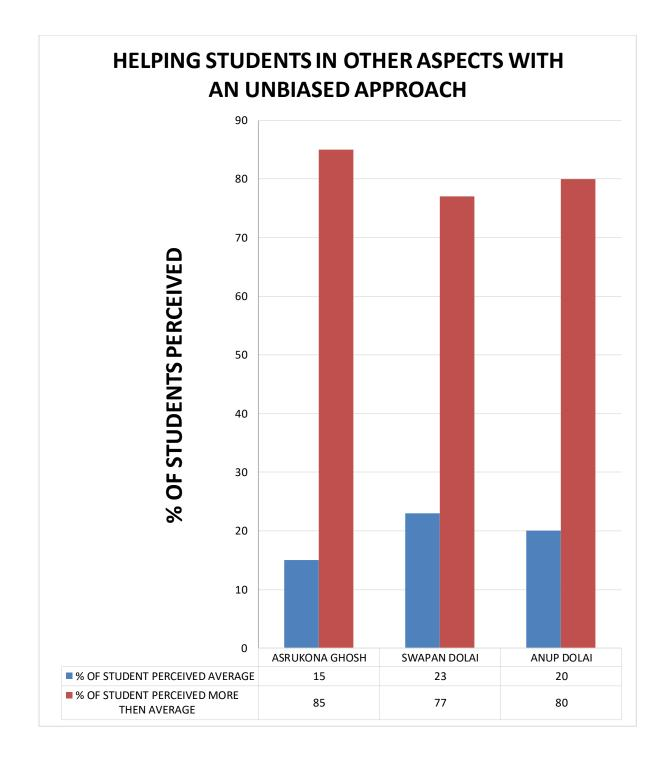


Diagram-12: showing students' perception on helping students in other aspects with an unbiased approach

Significance: Majority of students (more than equal 80%) of the dept perceive that teachers always help students in other aspects with an unbiased approach. Asrukona Ghosh deserves praise for it. 85% students of the dept are highly satisfied for her impartial helping attitude.

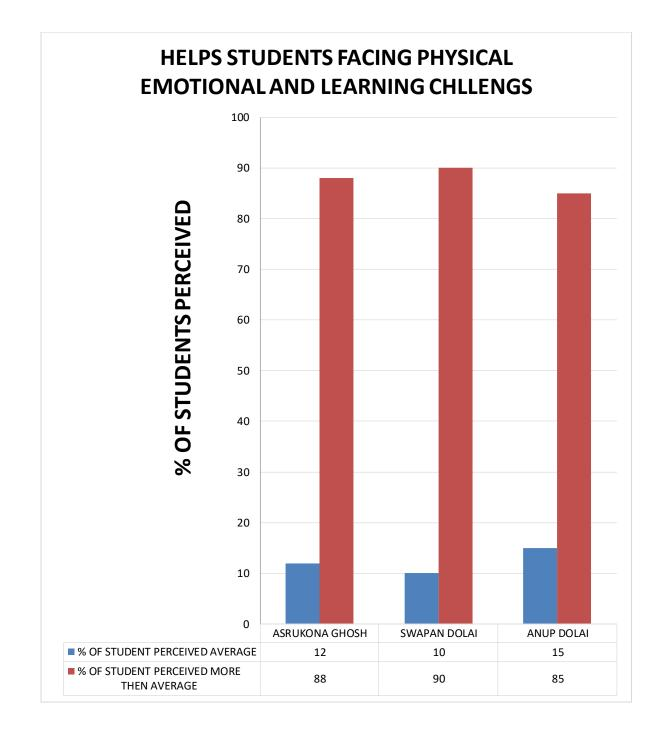


Diagram-13: showing students' perception on helping students facing physical emotional and learning challenges.

Significance: Majority of students (85%) of the dept perceive that teachers help students facing physical emotional and learning challenges. Helping attitude of Asrukona Ghosh is highly appreciating.

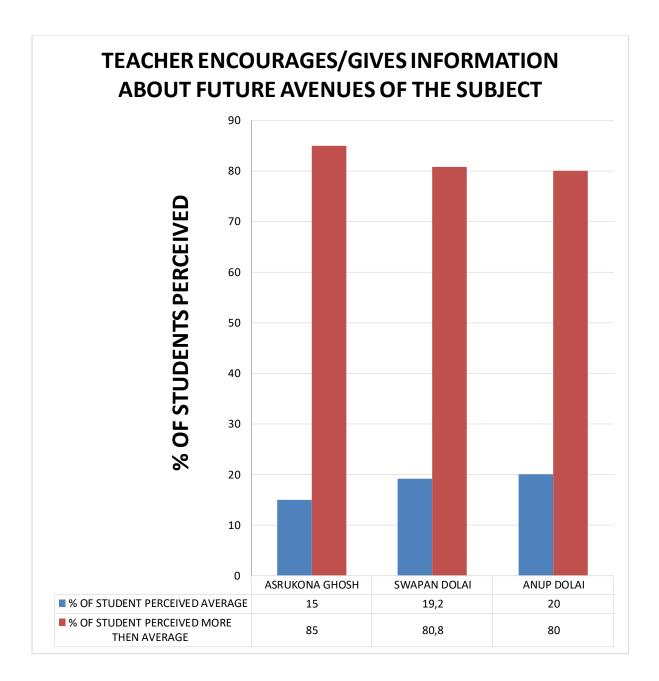


Diagram-14: Shows students' perception on teacher encourages/gives information about future avenues of the subject.

Significance: 80% regular students of the dept rating their teachers more than average level for their encouragement and giving information about future avenues of the subject which facilitate to create interests in the subject. 85% regular students of the dept are highly satisfied on Asrukona Ghosh for her encouragement and giving information about future avenues of the subject.

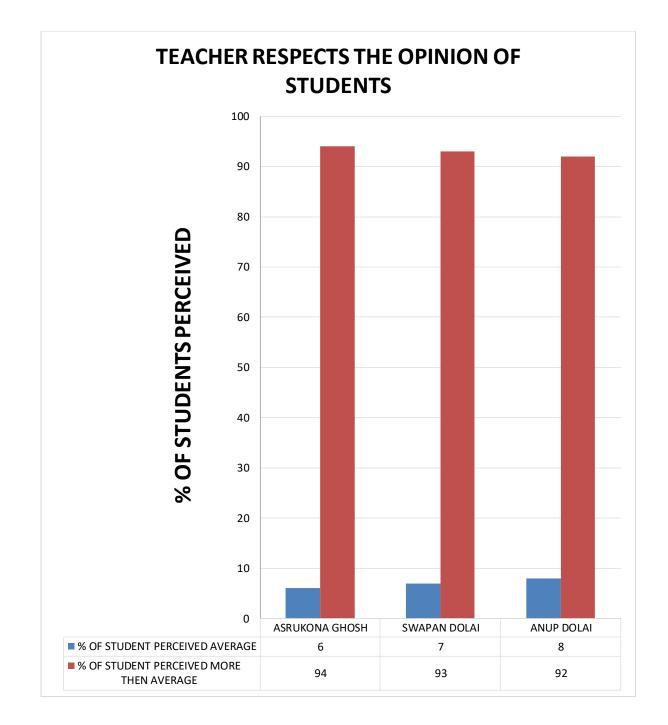


Diagram: 15 Shows students' perception on teacher respects the opinion of student.

Significance: More than equal 92% students of the dept perceive that their teacher always respects the opinion of students. Role of Asrukona Ghosh is highly appreciating.

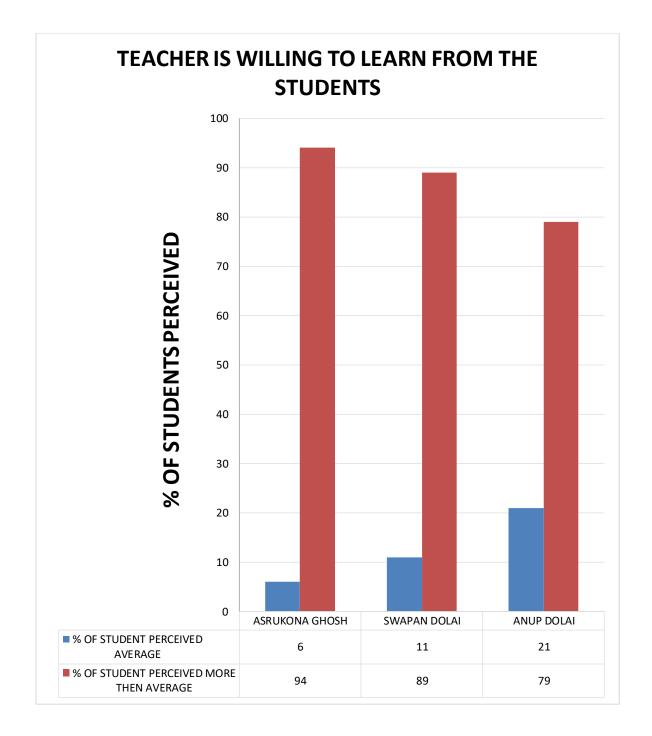


Diagram -16: Shows students' perception on teacher is willing to learn from the students.

Significance: More than equal 79% students of the dept perceive that their teachers are always willing to learn from the students. 94% students of the dept are highly satisfied to Asrukona Ghosh for her willingness to learn from students.

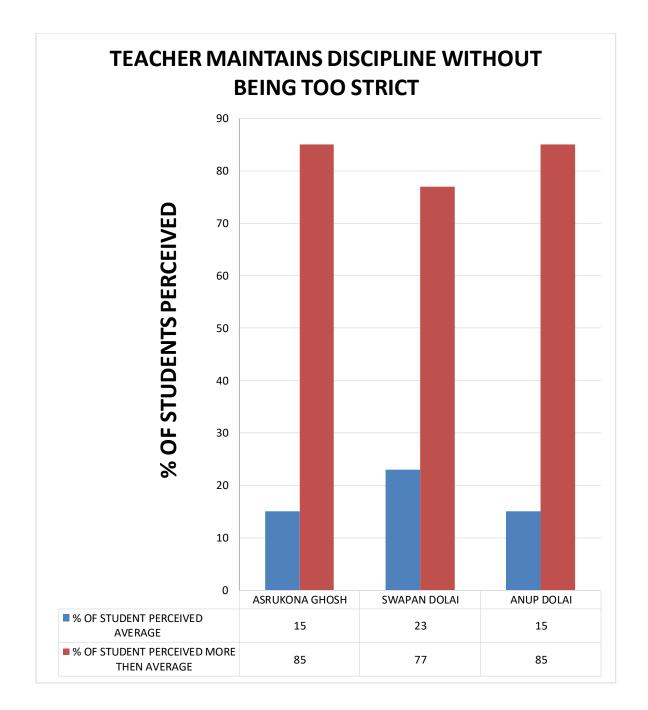


Diagram: 17 Shows students' perception on teacher maintains discipline without being too strict.

Significance: More than equal 77% students of the dept perceive that their teachers maintain always discipline without being too strict. Role of Asrukona Ghosh and Anup Dolai are highly appreciating for 85% students of the dept give them more than average score for maintaining discipline without being too strict.

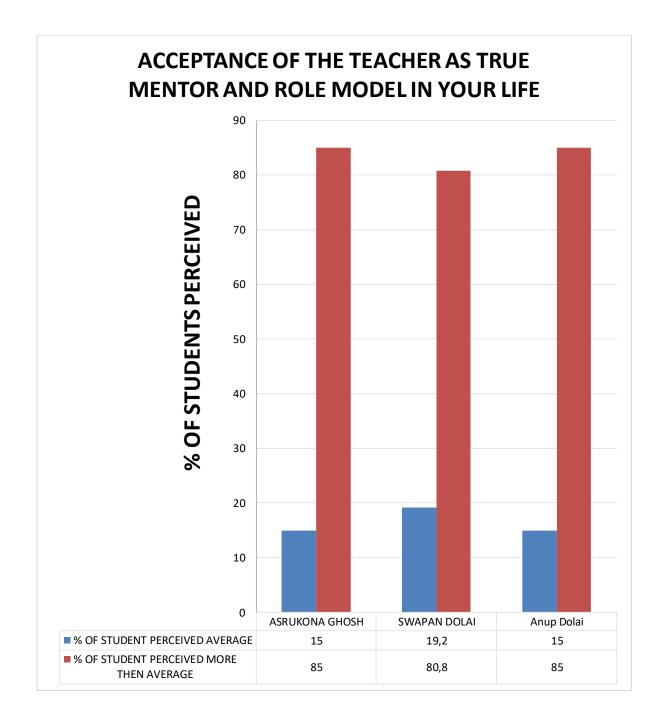


Diagram 18: Shows students' perception about Acceptance of the teacher as true mentor and role model in your life

Significance: More than equal 80.8% students of the dept perceive that they trust their teacher true mentor and role model in their life. 85% students consider their teachers Asrukona Ghosh and Anup Dolai as their role model.

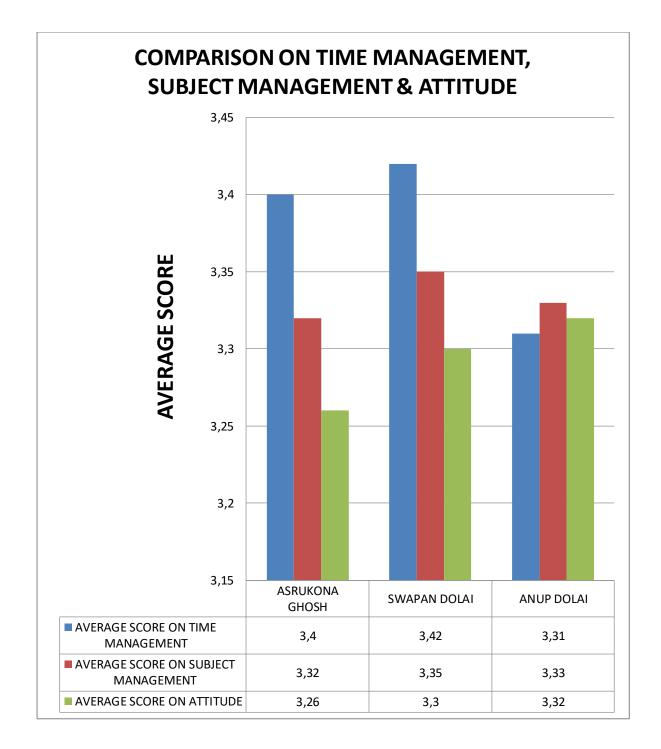


Diagram 19: Shows the comparison of time management, subject management & attitude of teachers.

Significance: Swapan Dolai has the best time and Subject management skills; whereas Anup Dolai has the best attitude.

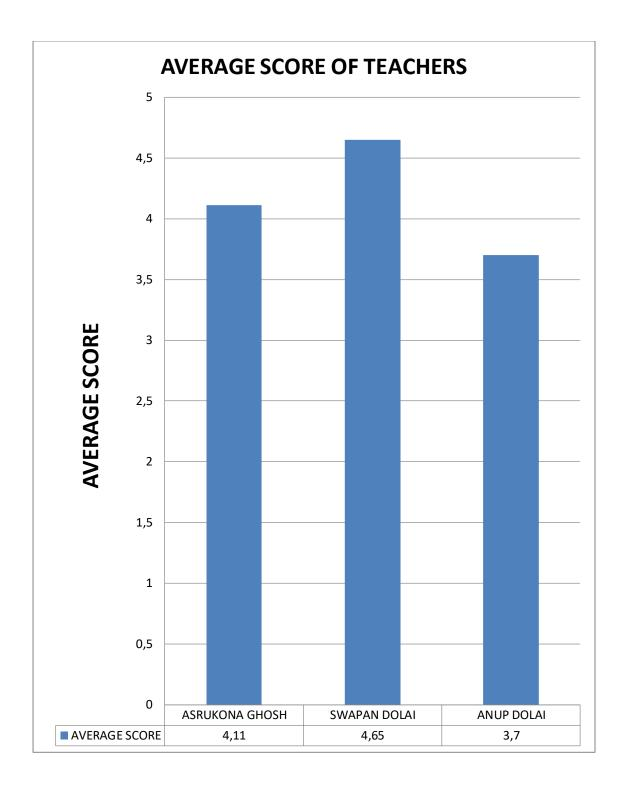


Diagram 20: Shows overall average scores of teachers of History.

Significance: Swapan Dolai is the best teacher of History dept.

DEPARTMENT OF POLITICAL SCIENCE

DEPT POLITICAL SCIENCE PASS

FEEDBACK ANALYSIS OF TEACHER BY STUDENT' PERCEPTION

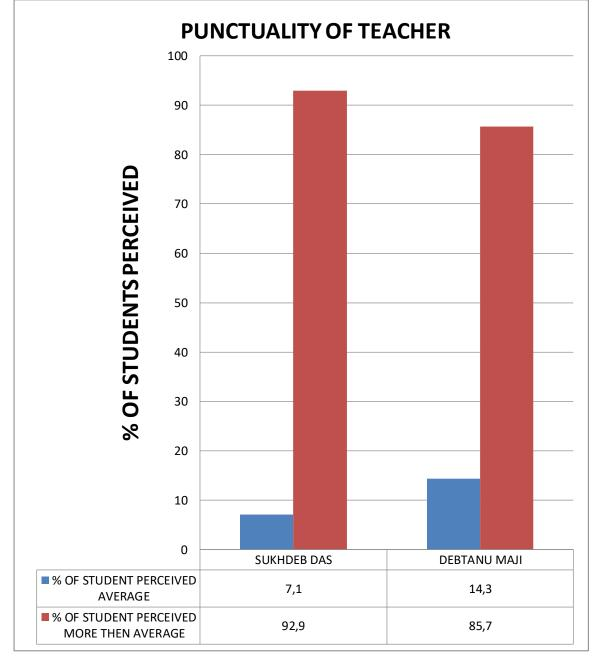


Diagram-1: Shows degree of punctuality of teachers by students' perception

Significance: Majority of regular students (85.7%) of the dept perceive that all teachers of this dept are very punctual.

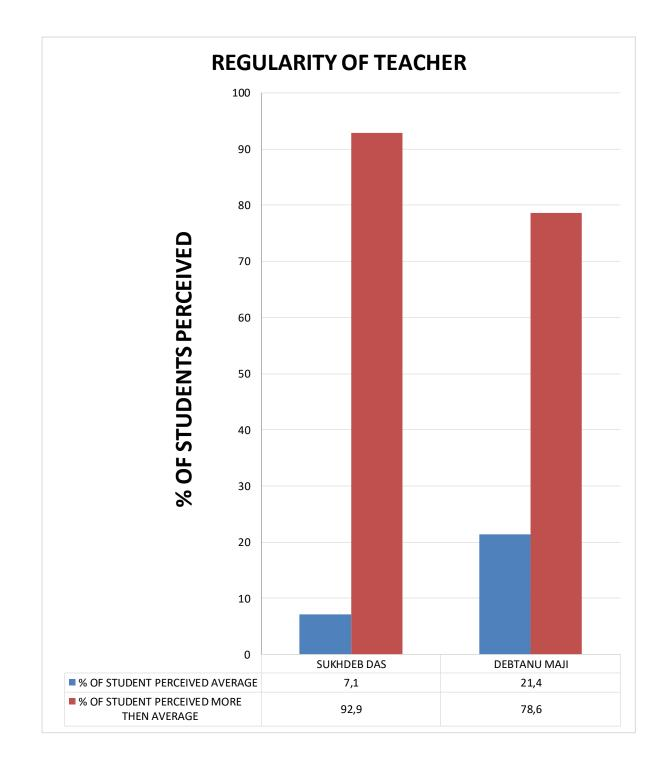


Diagram-2: Shows degree of regularity of teachers by students' perception.

Significance: Majority of students (more than equal 78.6%) of the dept perceive that all teachers of the Political Science dept are perfectly regular. Regularly they take their classes. Regularity of Sukhdeb Das is highly appreciating.

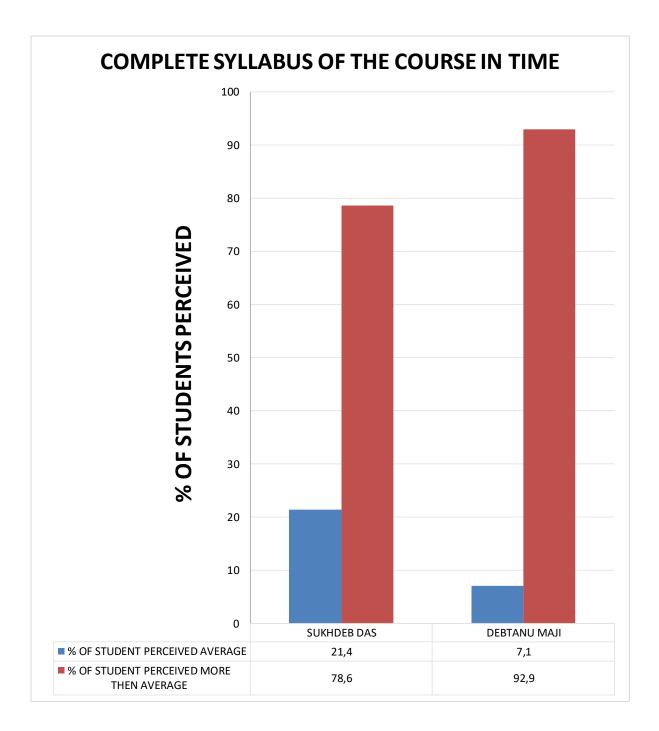


Diagram-3: shows students' perception on completion of course of teachers.

Significance: Majority of regular students (more than equal 78.6%) of the dept perceive that all teachers of the dept complete syllabus in time. 92.9% regular students of the dept perceive that Debtanu Maji completes syllabus in time. Perception level of students about him is more than average level.

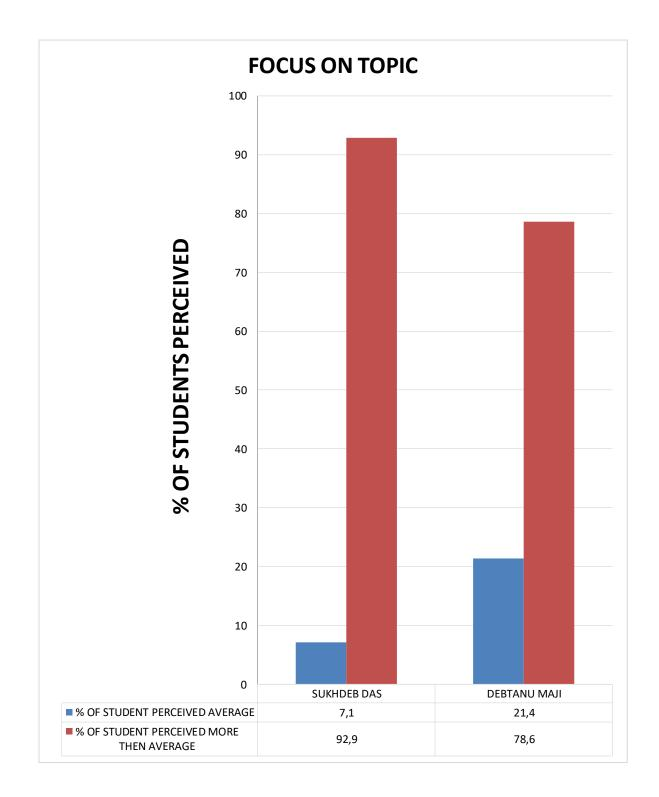


Diagram-4: shows students' perception on focus on Topic while teaching.

Significance: Majority of students (more than equal 78.6%) of the dept perceive that all teachers are well-focused on syllabus during classroom instruction.

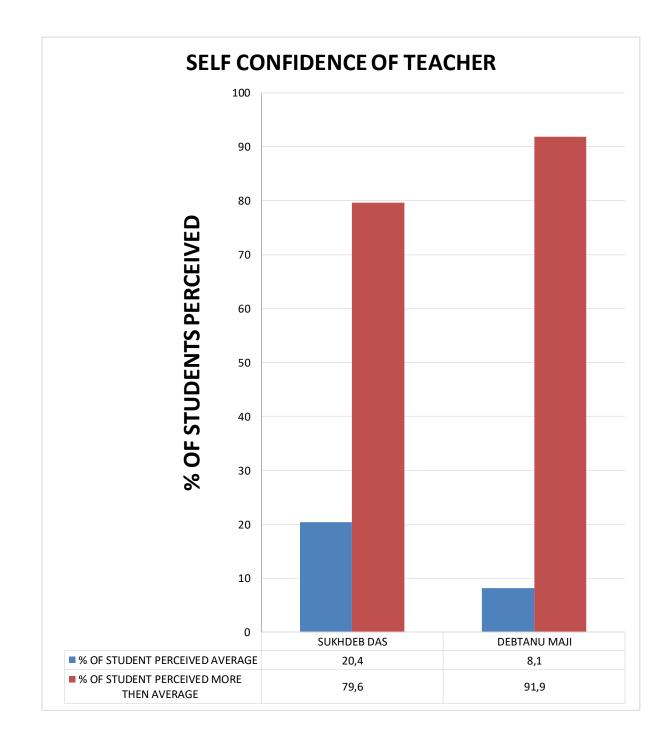


Diagram-5: shows students' perception on self-confidence of teacher while teaching

Significance: Majority of students (more than equal 79.6%) of the dept perceive that all teachers teach with good self-confidence during classroom interaction. Self-confidence level of Debtanu Maji is highly appreciating as 91.9% students of the dept favor him.

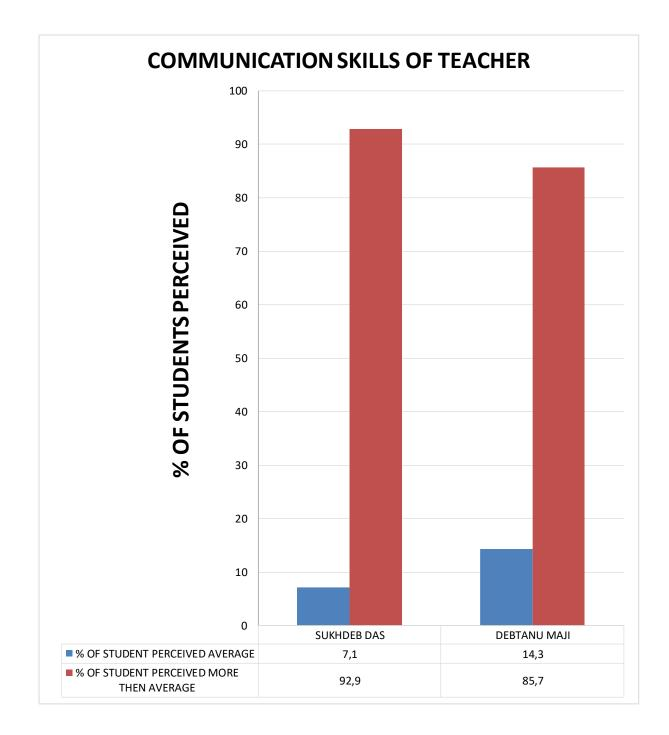


Diagram-6: showing students' perception on communication skill of teacher during teaching-learning situation.

Significance: Majority of students (more than 85.7%) of the dept perceive that all teachers are well-versed in the class. All the teachers deserve praise for their excellent communication skill. Students of the dept are satisfied.

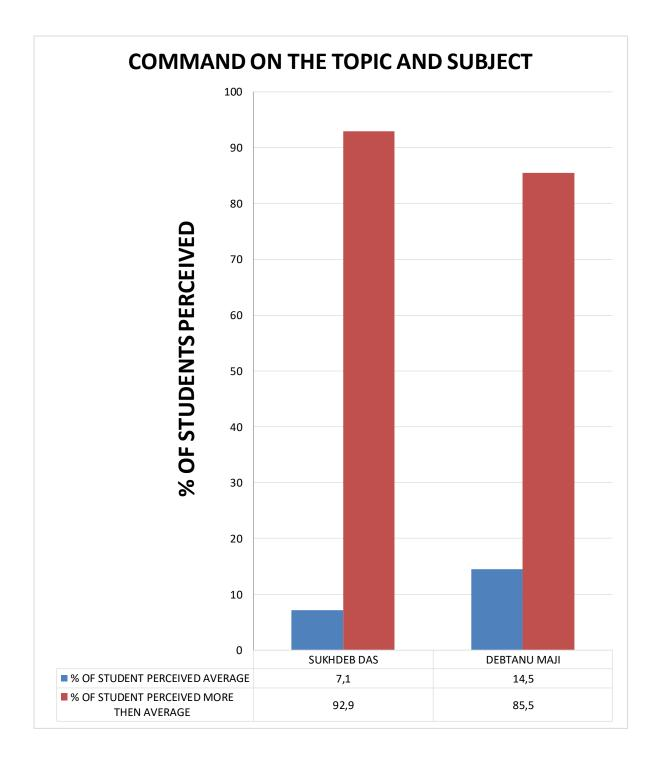


Diagram-7: showing students' perception on command on the topic and subject

Significance: Majority of students (more than equal 85.5%) of the dept perceive that all teachers are having good command on the topic and the subject.

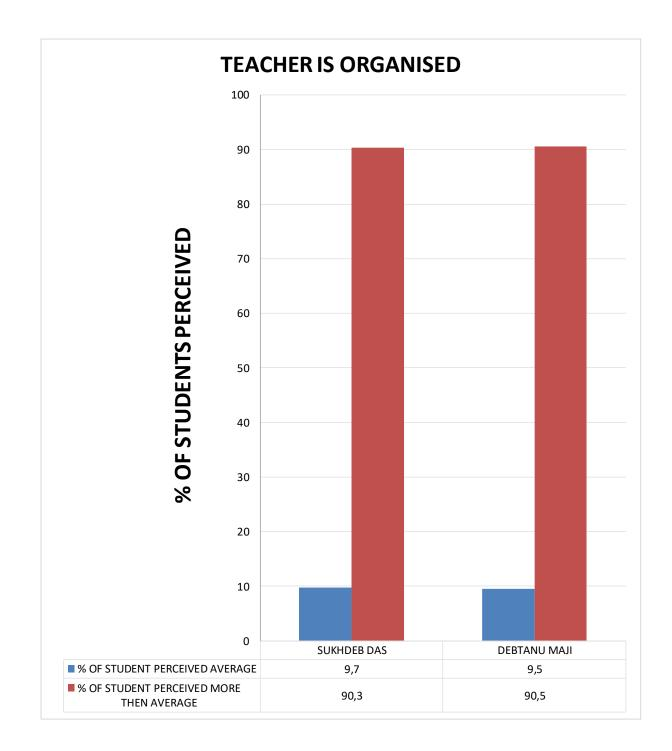


Diagram-8: showing students' perception on organized teacher.

Significance: Majority of students (more than equal 90.3%) of the dept perceive that all teachers are well-organized.

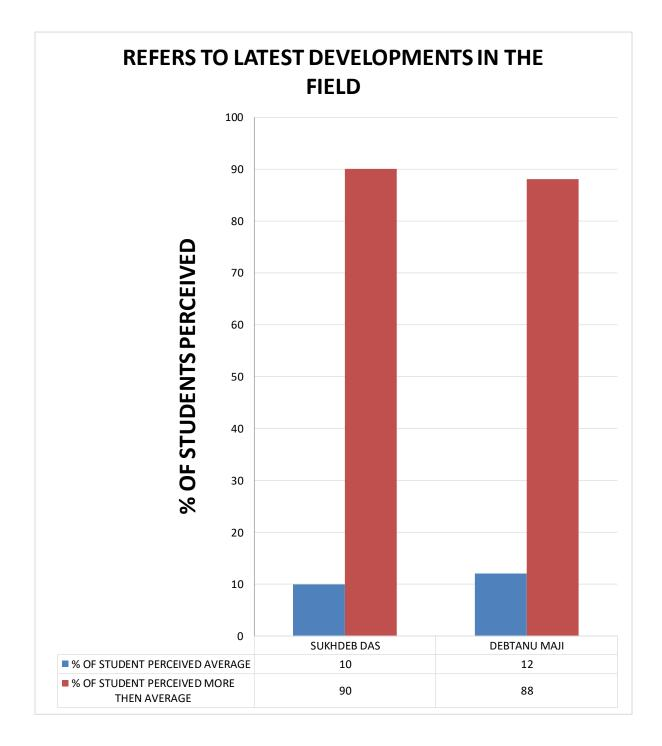


Diagram-9: shows students' perception on refer to latest developments in the field.

Significance: Majority of students (more than equal 88%) of the dept perceive that all teachers always refer to latest developments in the field.

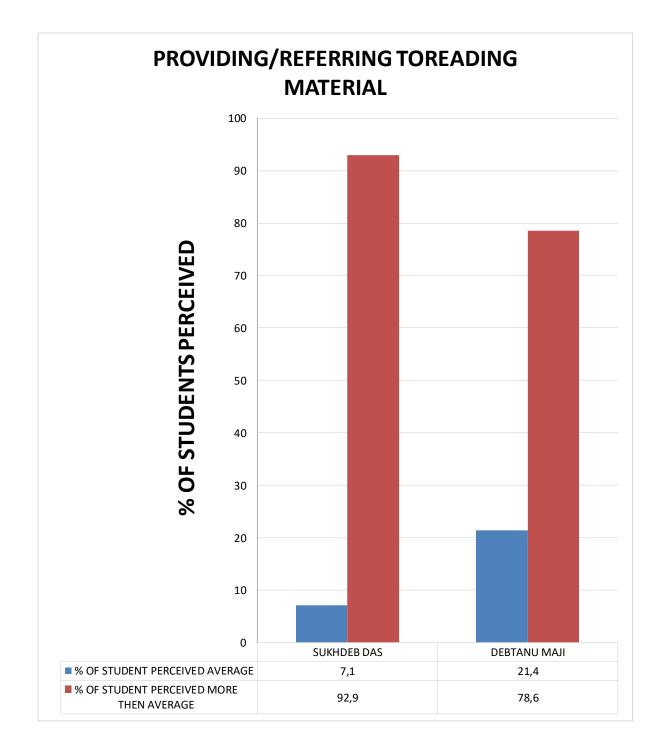


Diagram-10: shows students' perception on providing/referring to reading material/study material.

Majority of students (more than equal 78.6%) of the dept perceive that all teachers always provide or refer to reading material or study material. 92.9% regular students of the dept are highly satisfied to Sukhdeb Das for his gravely concerned to provide study material to students to facilitate learning.

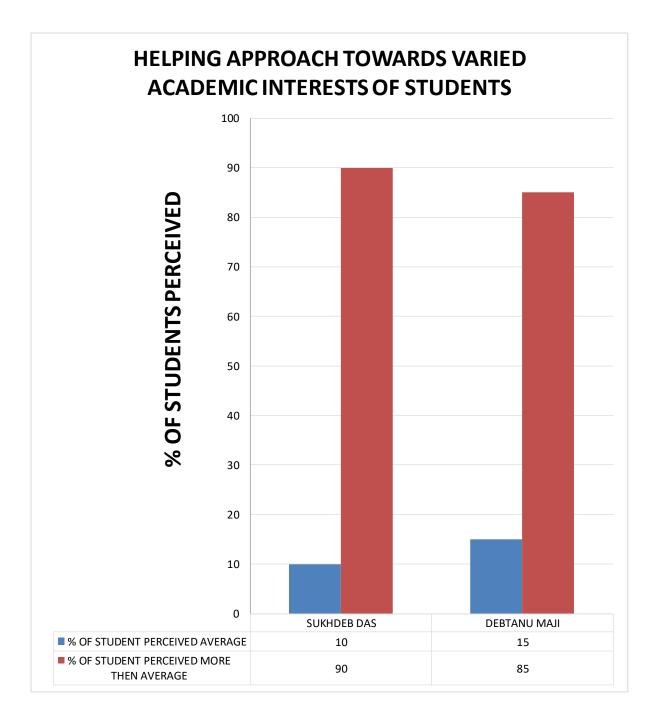


Diagram-11: showing students' perception on helping approach towards varied academic interests of students.

Significance: Majority of students (more than equal 85%) of the dept perceive that all teachers have helping approach towards varied academic interests of students. Students of the dept are highly satisfied for that very quality.

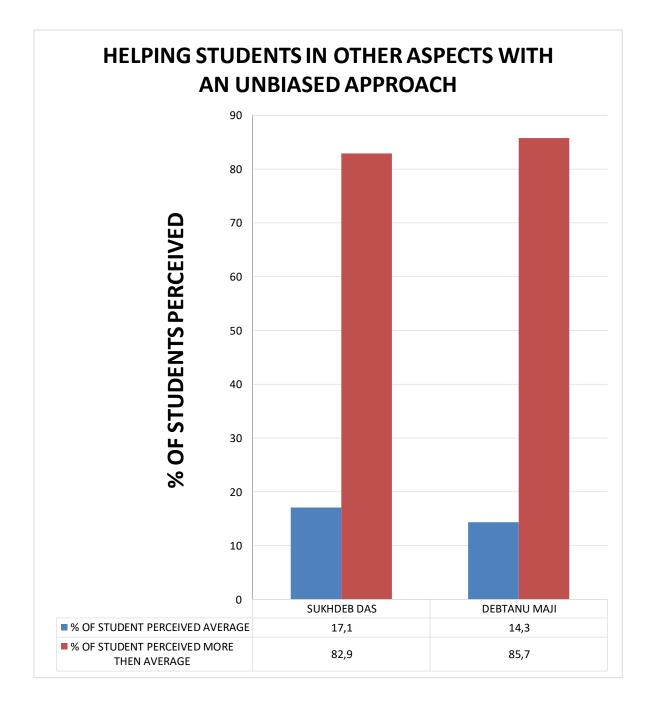


Diagram-12: showing students' perception helping students other aspects with unbiased approach

Significance: Majority of students (more than equal 82.9%) of the dept perceive that all teachers always helping students in other aspects with an unbiased approach. Debtanu Maji deserves praise for it. 85.7% students of the dept are highly satisfied for his impartial helping attitude.

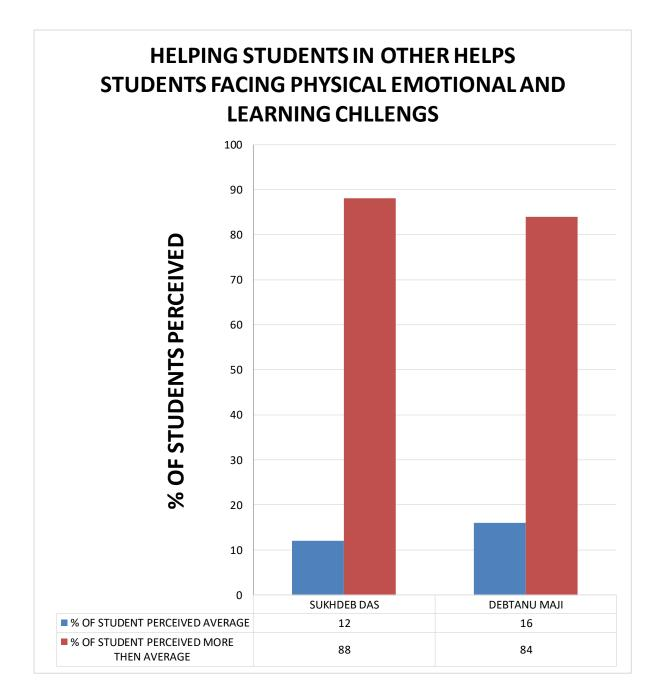


Diagram-13: showing students' perception on helping students facing physical emotional and learning challenges.

Significance: Majority of students (more than equal 84%) of the dept perceive that all teachers help students facing physical emotional and learning challenges. Helping attitude of Sukhdeb Das is highly appreciating.

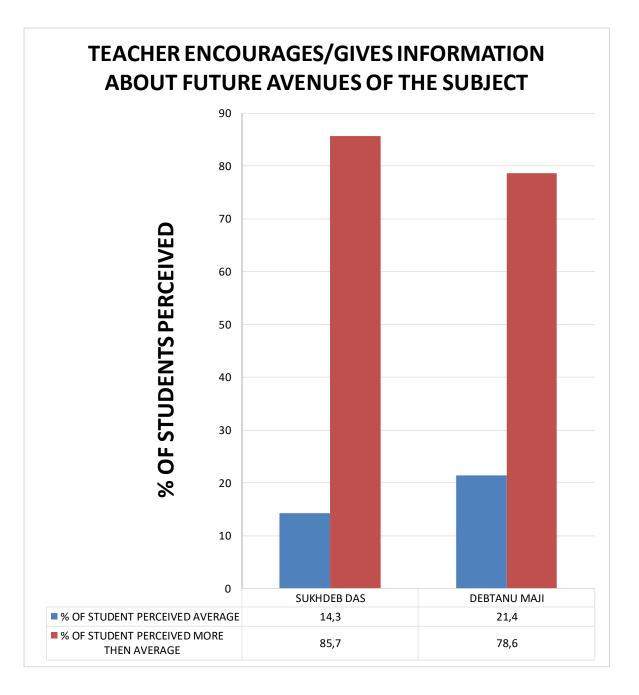


Diagram-14: Shows students' perception on teacher encourages/gives information about future avenues of the subject.

Significance: At least 78.6% regular students of the dept rating their all teachers more than average level for their encouragement and giving information about future avenues of the subject which facilitate to create interests in the subject. 85.7% regular students of the dept are highly satisfied on Sukhdeb Das for their encouragement and giving information about future avenues of the subject.

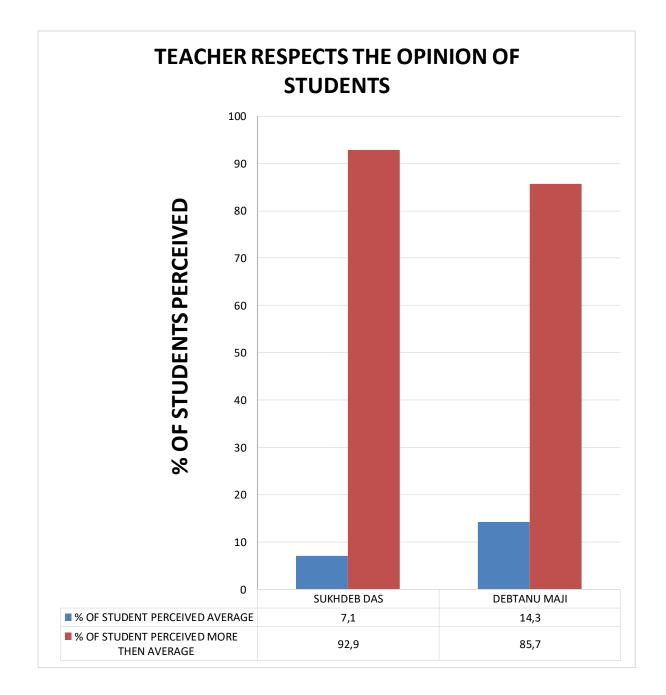


Diagram: 15 Shows students' perception on teacher respects the opinion of student.

Significance: More than equal 85.7% students of the dept perceive that their teachers always respect the opinion of students. Role of Sukhdeb Das is highly appreciating.

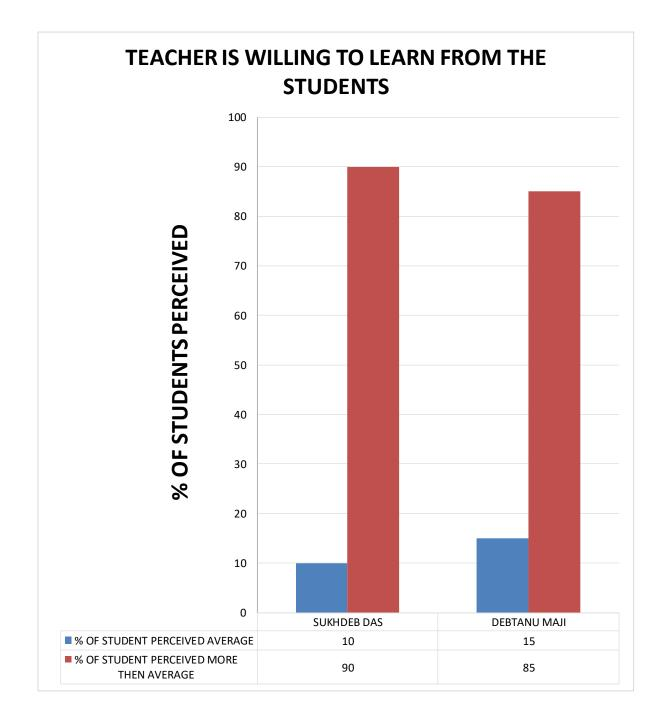


Diagram -16: Shows students' perception on teacher is willing to learn from the students.

Significance: Significance: More than equal 85% students of the dept perceive that their teachers are always willing to learn from the students. 90% students of the dept are highly satisfied to Sukhdeb Das for his willingness to learn from students.

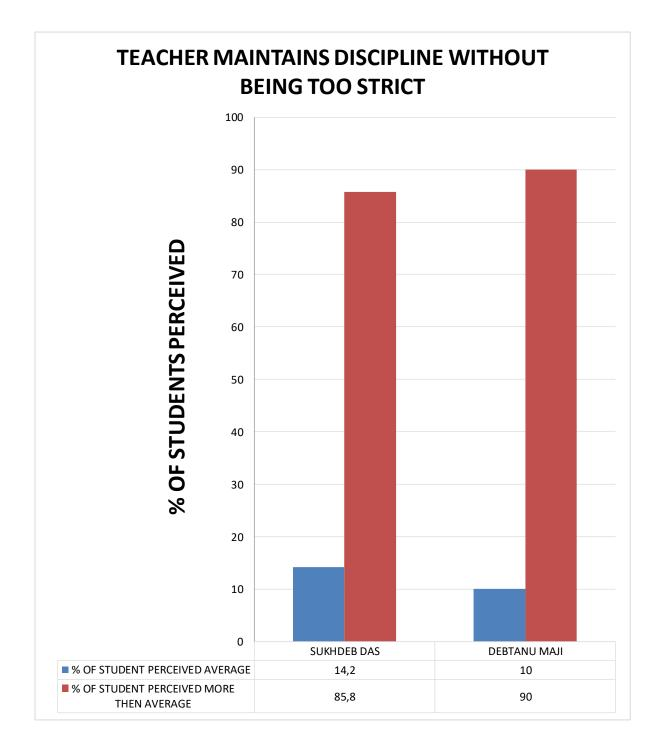


Diagram: 17 Shows students' perception on teacher maintains discipline without being too strict.

Significance: More than equal 85.8% students of the dept perceive that their teachers maintain always discipline without being too strict. Role of Debtanu Maji is highly appreciating for 90% students of the dept give him more than average score for maintaining discipline without being too strict.

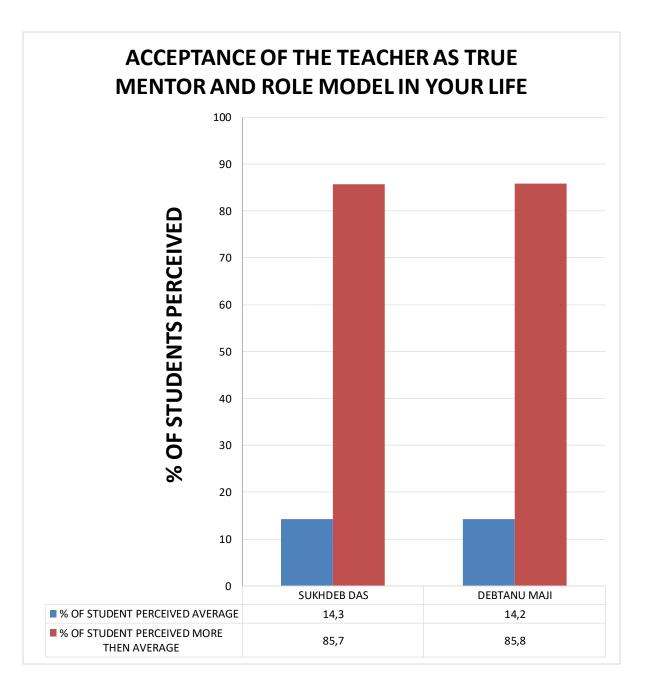


Diagram 18: Shows students' perception about Acceptance of the teacher as true mentor and role model in your life

Significance: More than equal 85.7% students of the dept perceive that they trust their teacher true mentor and role model in their life. 85.8% students consider their teacher Debtanu Maji as their role model.

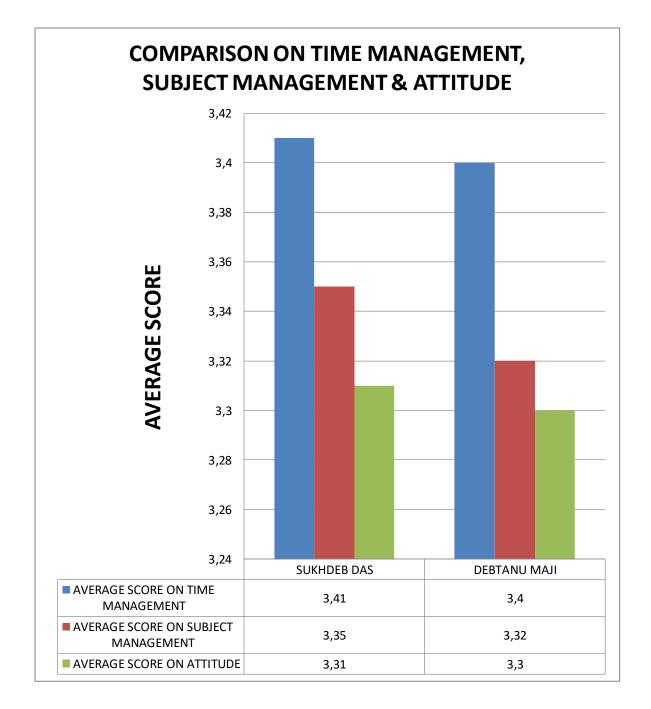


Diagram 19: Shows the comparison of time management, subject management & attitude of teachers.

Significance: Sukhdeb Das has the best time management, subject management skills and attitude.

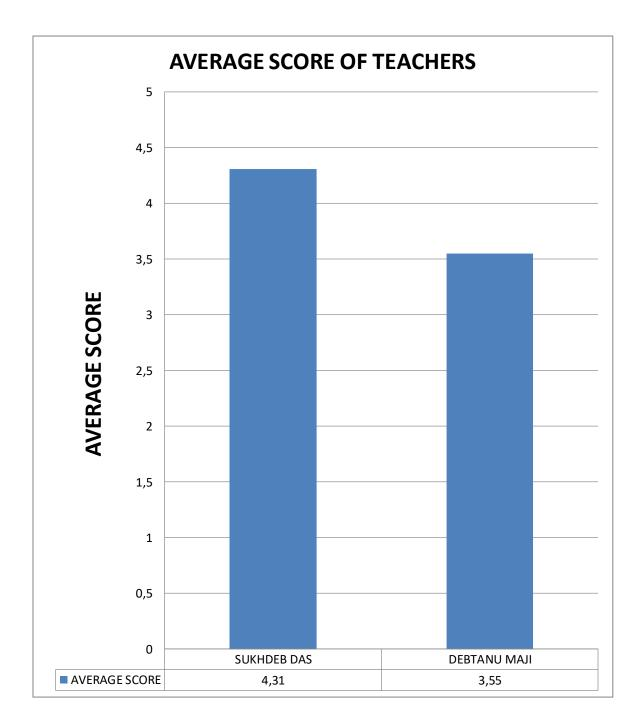


Diagram 20: Shows overall average scores of teachers of Political Science. Significance: Sukhdeb Das is the best teacher of Political Science dept.

-:THANK YOU:-